November 15, 2021

# **COVID-19 Response**Funding Update

Nona Snell, Assistant Director for Budget





#### Six major federal stimulus packages

Coronavirus Preparedness and Response Supplemental Appropriations Act	\$8.3 billion
Families First Coronavirus Response Act	\$3.47 billion
Coronavirus Aid, Relief, and Economic Security (CARES) Act	\$2.3 trillion
Paycheck Protection Program and Health Care Enhancement Act	\$484 billion
Consolidated Appropriations Act (aka Coronavirus Response & Relief Supplemental Appropriations Act)	\$900 billion
American Rescue Plan Act (ARPA)	\$1.9 trillion

### All Federal Funds to Washington

Federal Legislation	Total (in millions)
Coronavirus Preparedness and Response Act	\$25
Families First Coronavirus Response Act	\$1,523
CARES Act (Coronavirus Relief Funds)	\$54,256
Paycheck Protection Program and Health Care Enhancement Act	\$206
Lost Wages Assistance (FEMA)	\$969
Consolidated Appropriations Act	\$6,891
American Rescue Plan Act (Coronavirus State and Local Fiscal Recovery Funds)	\$22,329
CARES Act and ARPA - Public Assistance (FEMA)	\$872
Total	\$87,061

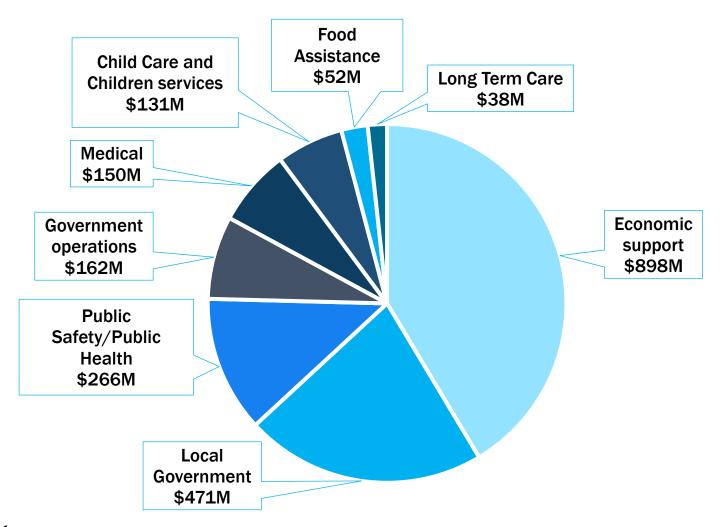
### **Federal Funds to Washington State**

#### Appropriations/allocation: \$14 billion

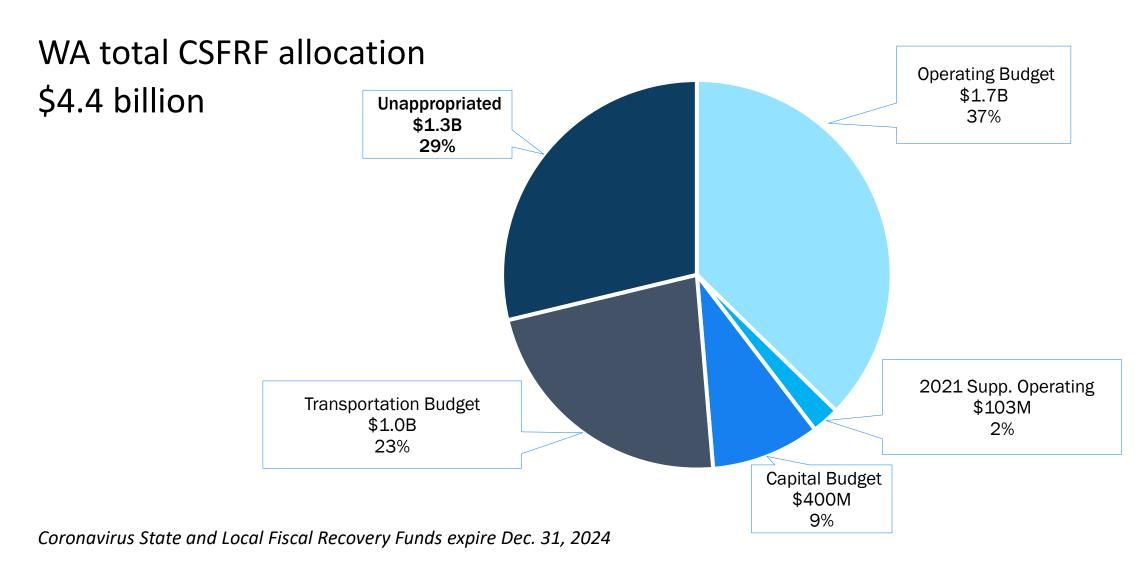
Appropriations/allocations	Bill or UAR	<b>Total</b> (in millions)
Coronavirus Relief Fund (CARES)	UAR	\$1,705
Coronavirus Relief Fund (CARES)	HB 1368, SB 5092	\$437
Other CARES & other Acts (not CRF)	UAR	\$1,158
CARES - Lost Wages Assistance	UAR	\$986
Consolidated Appropriations Act	HB 1368, SB 5092	\$2,011
American Rescue Plan Act (not CSFRF)	SB 5092	\$4,624
Coronavirus State Fiscal Recovery Funds	SB 5092, HB 1080, SB 5165	\$3,155
Total		\$14,077

#### **Coronavirus Relief Fund (CARES Act) – Categories**

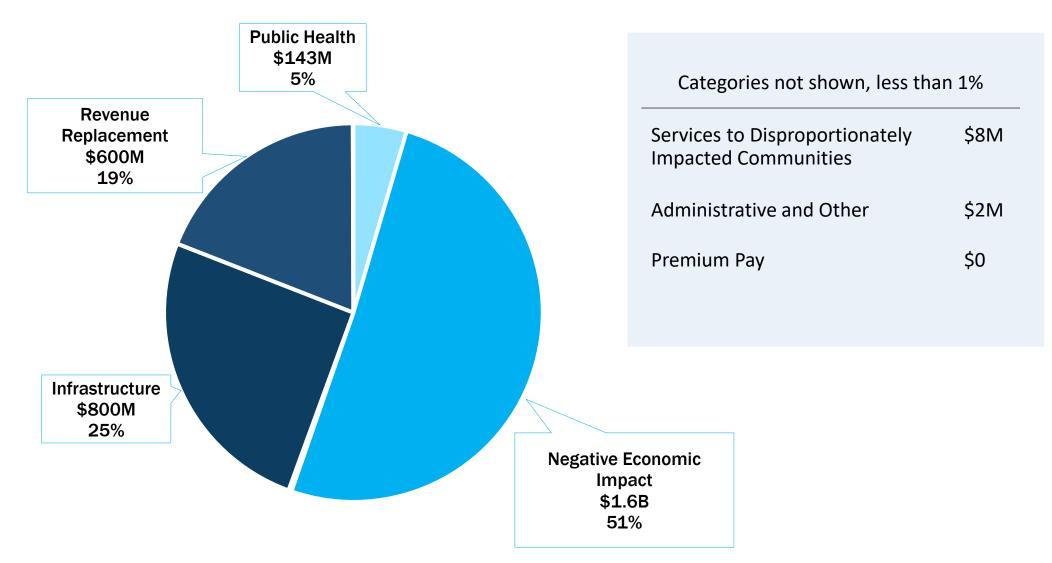
Total CRF allocations and appropriations: \$2.167 billion



#### **Coronavirus State Fiscal Recovery Funds (ARPA)**



#### **Coronavirus State Fiscal Recovery Funds appropriations by Category**



#### **Coronavirus State Fiscal Recovery Funds spent by category**

#### \$ in millions

Category	Appropriation	Spent	Spent %
Public health	\$143	\$94	65%
Negative economic impact	\$1,602	\$554	35%
Disproportionately impacted communities	\$8	\$0	0%
Infrastructure	\$800	\$0	0%
Revenue replacement	\$600	\$300	50%
Administrative and other	\$2	\$0	6%
Total	\$3,155	\$947	30%

#### **Capital Projects Fund**

- Washington's allocation: \$195.7 million
- Appropriated in 2021-23 capital budget: \$ 189.3 million
- Eligible:
  - Broadband infrastructure projects
  - Digital connectivity technology projects
  - Multi-purpose community facility projects—jointly and directly enable work, education and health monitoring
- Ineligible: General infrastructure projects, such as highways, bridges, transit systems and ports
- Guidance available late
- Plans are required with no established due date

#### **Coronavirus State Fiscal Recovery Funds Plan and Reporting**

- Final rule is not published; using interim final rule as the guidance
- Annual Recovery Plan Performance Report
  - Posted on the OFM website at: <u>ofm.wa.gov/covid-federal</u>
  - Includes key performance indicators
  - First report was due August 2021
- Quarterly Project and Expenditure Report
  - First report due in January 2022
  - Expenditures
  - Project status
  - Project demographic distribution
  - Programmatic data

### **Questions?**





## FOR MORE INFORMATION:

Nona Snell Nona.Snell@ofm.wa.gov



