

October 4, 2021

Dear Members of the Joint Select Committee on Health Care Oversight:

SUBJECT: Quarterly Report on the Medicaid Transformation Project Demonstration

Pursuant to SSB 5883, Sections 213(1)(e)&(f), 204(3)(b), and 206(25)(a)&(b), enclosed please find two documents reporting on the activities, outcomes, financial status, and expenditures of the Medicaid Transformation Project Demonstration. The first is a copy of our recently submitted report to the federal Centers for Medicare and Medicaid Services (CMS). Under the terms of our agreement with CMS, the state is required to report quarterly on the activities and accomplishments of the Demonstration. Within the report is a quarterly expenditure and FTE report covering all three initiatives of the Demonstration. Given that the information contained in the report is the same as what we believe to be required under SSB 5883, we respectfully suggest that the same report can fulfill both needs. However, please let us know if there is additional information you require.

The second document is a Medicaid Quality Improvement Program (MQIP) report is now included as a deliverable within our quarterly update. The MQIP report was required in the corresponding budget proviso.

The third document is an Accountable Communities of Health (ACH) activities report. This is also now included as a deliverable within our quarterly update.

If you have questions or require additional information, please do not hesitate to contact us.

Sincerely,

Susan E. Birch, MBA, BSN, RN

Director

Health Care Authority

Suran E/D

Donald Clintsman, Acting Secretary

Department of Social and Health Services

Enclosures

By email

cc: Senate Ways and Means Committee, leadership and staff
Senate Health and Long-Term Care Committee, leadership and staff
House Appropriations Committee, leadership and staff
House Health Care and Wellness Committee, leadership and staff
Joint Select Committee on Health Care Oversight, leadership and staff
Senate and House, Democratic and Republican Caucus staff
Governor's Office, Senior Policy Advisors
Office of Financial Management, HCA Budget Assistants



Washington State Medicaid Transformation Project (MTP) demonstration

Section 1115 Waiver Quarterly Report (DY5 Q2)

Demonstration Year: 5 (January 1 to December 31, 2021)

Reporting Quarter: 2 (April 1 to June 30, 2021)

Table of contents

Introduction	4
Quarterly report: April 1–June 30, 2021	5
Statewide activities and accountability	(
Value-based purchasing (VBP)	6
New VBP website section	6
VBP Roadmap and Apple Health Appendix	6
Validation of financial performance measures	(
Statewide progress toward VBP targets	(
Technical support and training	
Upcoming activities	
Integrated managed care (IMC) progress	
Health information technology (HIT)	
Activities and successes	8
DSRIP program implementation accomplishments	10
ACH project milestone achievement	10
Semi-annual reporting	10
Next steps	10
DSRIP measurement activities	10
DSRIP program stakeholder engagement activities	11
DSRIP stakeholder concerns	
Upcoming DSRIP activities	12
Tribal project implementation activities	
Tribal partner engagement timeline	
LTSS implementation accomplishments	14
Network adequacy for MAC and TSOA	
Assessment and systems update	14
Staff training	14
Data and reporting	14
Table 1: beneficiary enrollment by program	14
Figure 1: TSOA Individuals - Care Plan Proficiency	
Tribal engagement	15
Outreach and engagement	15
Table 2: outreach and engagement activities by AAA	16
Quality assurance for presumptive eligibility	16
Figure 2: Question 1: was the client appropriately determined to be nursing facility level of care eligible for PE	Ξ? 16
Figure 3: Question 2a: did the client remain eligible after the PE period?	17
Figure 4: Question 2b: if "No" to question #2a, why?	17
Figure 5: statewide proficiency to date	18
State rulemaking	18
Upcoming activities	
LTSS stakeholder concerns	18
FCS implementation accomplishments	
Network adequacy for FCS	
Table 3: FCS provider network development	
Client enrollment	
Table 4: FCS client enrollment	

Table 5: FCS client risk profile	20
Table 6: FCS client risk profile, continued	20
Table 7: FCS client service utilization	20
Table 8: FCS client Medicaid eligibility	20
QA and monitoring activity	21
Other FCS program activity	22
Upcoming activities	22
FCS program stakeholder engagement activities	22
Table 9: FCS program stakeholder engagement activities	22
FCS stakeholder concerns	23
SUD IMD waiver implementation accomplishments	24
Implementation plan	24
SUD HIT plan requirements	25
Evaluation design	25
Monitoring protocol	25
Upcoming activities	25
Mental health IMD waiver implementation accomplishments	26
Implementation plan	26
MH HIT plan requirements	26
Evaluation design	26
Monitoring protocol	26
Upcoming activities	26
Quarterly expenditures	27
Table 10: DSRIP expenditures	27
Table 11: MCO-VBP expenditures	27
Table 12: LTSS and FCS service expenditures	27
Financial and budget neutrality development issues	28
Financial	28
Table 13: member months eligible to receive services	
Budget neutrality	
Designated state health programs (DSHP)	
Overall MTP development and issues	30
Operational/policy issues	30
Consumer issues	30
MTP evaluation	30
Key findings	30
Overall evaluation progress	
Upcoming IEE activities	
Summary of additional resources, enclosures, and attachments	
Additional resources	
Summary of attachments	32
Attachment A: state contacts	
Attachment B: Financial Executor Portal Dashboard, Q2 2021	
Attachment C: DSHP independent audit report for CY2019	
Attachment D: CY2019 audit corrective action plan	36

Introduction

On January 9, 2017, the Centers for Medicare & Medicaid Services (CMS) approved Washington State's request for a Section 1115 Medicaid demonstration waiver, titled "Medicaid Transformation Project (MTP)." The activities are targeted to improve the system's capacity to address local health priorities, deliver high-quality, cost-effective, whole-person care, and create a sustainable link between clinical and community-based services.

Over the five-year MTP period, Washington will:

- Integrate physical and behavioral health purchasing and services to provide whole-person care.
- Convert 90 percent of Medicaid provider payments to reward outcomes instead of volume of service.
- Support providers as they adopt new payment and care models.
- Improve health equity by implementing population health strategies.
- Provide targeted services to support the state's aging populations and address social determinants of health (SDoH).
- Improve substance use disorder (SUD) treatment access and outcomes.

The state will accomplish these goals through these programs:

- Transformation through Accountable Communities of Health (ACHs) and Indian Health Care Providers (IHCPs)
- Long-Term Services and Supports (LTSS): Medicaid Alternative Care (MAC) and Tailored Supports for Older Adults (TSOA).
- Foundational Community Supports (FCS): Community Support Services (CSS) and Supported Employment Individual Placement and Support (IPS).
- SUD IMD waiver: treatment services, including short-term services provided in residential and inpatient treatment setting that qualify as an institution for mental disease (IMD).
- Mental health (MH) IMD waiver: treatment services, including short-term services provided in residential and inpatient treatment settings that qualify as an IMD.

Vision: a healthier Washington

The Washington State Health Care Authority (HCA) is the lead agency for MTP; however, many agencies and partners play an important role in improving Washington's health and wellness systems. Together, we are working to create a healthier Washington, where people can receive better health, better care, and at a lower cost.

Quarterly report: April 1-June 30, 2021

This quarterly report summarizes MTP activities from the second quarter of 2021: April 1 through June 30. It details MTP implementation, including stakeholder education and engagement, planning and implementation, and development of policies and procedures.

Summary of quarter accomplishments

- Further discussion of the application with federal partners is anticipated as CMS considers approval of the state's application for a one-year extension. The state continues work on a longer-term MTP application for renewal, and submission to CMS is anticipated by the end of 2021. The state will continue policy development and legislative engagement in anticipation of legislative authorization of expenditure authority starting in 2023.
- HCA and ACHs are coordinating across the state on scale and sustain strategies. The next semiannual report (SAR) will be submitted on July 31, 2021. This information continues to inform planning tied to the MTP one-year extension request and the transition of DSRIP through a longerterm renewal application. HCA continues to engage ACHs and MCOs to discuss waiver renewal concepts, ongoing partnership opportunities, and strategies for sustainability of critical wholeperson care efforts and health related services.
- During the reporting quarter, ACHs distributed more than \$20.7 million to 277 partnering providers and organizations in support of project planning and implementation activities. The state distributed approximately \$2.8 million in earned incentives to IHCPs in Q2 for achievement of IHCP-specific project milestones.
- New enrollees in LTSS for this reporting period: 42 MAC dyads, 293 TSOA dyads, and 488 TSOA individuals.
- Within FCS, the total aggregate number of people enrolled in services at the end of demonstration year (DY) 4 and quarter (Q) 4 includes 6,080 in IPS and 7,835 in CSS. The total unduplicated number of enrollments at the end of this reporting period was 11,616.

The SUD and MH programs continued implementation efforts during the reporting quarter. Both the evaluation design and monitoring plan for the MH program were submitted to CMS.

MTP-wide stakeholder engagement

During the reporting period, HCA updated or created various MTP-related fact sheets, frequently asked questions (FAQs), and other documents. These include:

- One-pager about MTP
- One-pager about MTP and ACHs
- FAQ on LTSS
- Fact sheet on FCS
- FAQ on SUD IMD
- FAO on mental health IMD
- Fact sheet on independent external evaluator (IEE)
- Fact sheet on difference between independent assessor and IEE

Throughout the remainder of this year, HCA will continue to update documents/publications that are posted on the website.

Statewide activities and accountability

Value-based purchasing (VBP)

During the reporting period, HCA prepared for the annual Paying for Value surveys. This included the creation of the surveys, developing a communications plan and materials, and coordinating messaging about the surveys.

- The survey for **health plans/payers** helps HCA track progress toward the state's VBP goals, identify barriers impeding desired progress, and gain insight into nonstate purchased health care programs. This year's survey aims to capture responses from all Washington State health plans participating in the individual, small and large group, and Medicare markets.
- The survey for **health care providers** provides valuable insight into the challenges providers face as they consider adopting new payment arrangements. This year's survey aims to capture more responses and measure results against last year.

New VBP website section

At the end of the reporting period, HCA updated the <u>Tracking success page</u> with links and information about the 2021 Paying for Value surveys.

VBP Roadmap and Apple Health Appendix

The VBP Roadmap describes HCA's VBP goals, purchasing and delivery system transformation strategies, innovation successes to date, and plans to accelerate the transition into value-based payment models. The appendix, in accordance with the special terms and conditions (STCs), describes how MTP supports providers and MCOs to move along the value-based care continuum.

The roadmap establishes targets for VBP attainment and related Delivery System Reform Incentive Payment (DSRIP) program incentives for managed care organizations (MCOs) and ACHs. HCA continues to refine the long-term strategic vision for VBP and will update the roadmap and appendix in Q3.

Validation of financial performance measures

In DY1, HCA contracted with Myers and Stauffer, LC to serve as the independent assessor (IA) for MTP. In this role, the IA functions as the third-party assessor of financial measures data submitted by MCOs as part of their contracts with HCA. HCA's contracts with the five MCOs establish parameters for the VBP assessment process. These parameters include the financial performance measures, the timelines under which MCOs must submit data, and the review process, which includes third party validation.

HCA began preparing for the VBP validation process in Q1 of 2021 (DY5). In Q2, HCA and the IA reviewed "lessons learned" and updated the VBP validation process and MCO reporting templates, including adjusting the templates to align with the refreshed Health Care Payment Learning & Action Network (HCP-LAN) Framework. The MCOs will also include a brief narrative in their completed templates summarizing activities done to achieve the performance targets.

Statewide progress toward VBP targets

HCA sets annual VBP adoptions targets in alignment with HCA's state-financed purchasing goals. To track progress, HCA collects financial performance measure data from MCOs by ACH region through the VBP validation process and from commercial and Medicare payers and providers through an annual survey.

HCA requires each MCO to respond to the annual survey to provide information and data on their non-Medicaid health care coverage in Washington State. HCA updated the survey template and released the health plan survey on July 1, 2021.

Additionally, HCA developed and released the provider survey on July 1, 2021.

Technical support and training

- The IA will join an HCA-MCO conference call in Q3 to answer questions MCOs may have related to the VBP Validation process.
- Manatt Health facilitated two working sessions with HCA and MTP leadership to refine the strategic vision related to VBP in anticipation of, and planning for MTP waiver renewal.

Upcoming activities

- HCA will continue refining the long-term VBP strategic vision and refine priorities for MTP waiver renewal.
- MCOs will complete the VBP validation templates and work with the IA to address any
 discrepancies in Q3. The IA will coordinate with HCA on the analysis and final reporting of MCO
 progress to-date.
- Providers and health plans (including MCOs) will complete HCA's Paying for Value Survey by August 31, 2021, and HCA will start analysis in Q3.
- HCA will update the VBP Roadmap for 2021, aiming for release in early Q4.
- HCA will provide a "VBP 101" presentation to two ACHs, Greater Columbia ACH and Cascade Pacific Action Alliance, in July (Q3) of 2021.

Integrated managed care (IMC) progress

In 2014, state legislation directed a transition to integrate the purchasing of medical and behavioral health services for Apple Health (Medicaid) clients through an IMC system no later than January 1, 2020. Below are IMC-related activities for Q2.

As directed by Senate Bill (SB) 6312, statewide integration was achieved in January 2020. With the support of ACHs, HCA continues to support behavioral health providers in their transition to managed care.

- Stabilizing the behavioral health provider network has continued to be a challenge because of the COVID-19 pandemic. Behavioral health workforce gaps have been a major concern and ACHs have been exploring and implementing strategies to mitigate these issues.
- Since April 2021, HCA has maintained focus in two areas specific to measuring clinical integration and bi-directional care, with the assistance of most of the ACHs around the state. During this reporting period:
 - O HCA completed a short-term behavioral health performance measure project, which included a series of regional provider meetings supported by the ACHs in most regions. These provider meetings included a presentation of behavioral health performance measures and a short survey. Most ACHs participated in interviews for this project. At the end of June 2021, Comagine Health (HCA's external quality review organization) provided a final report on this project and HCA is in the process of determining next steps.
 - O An additional short-term project this quarter was the completion of a study of a new clinical integration assessment tool. The ACHs and MCOs have worked together to identify an assessment tool to pilot testing among several providers. The project also explored methods of collecting clinical integration progress from providers. This project concluded in June 2021 and HCA is in the process of determining next steps.

Health information technology (HIT)

The Health IT Operational Plan is composed of actionable deliverables to advance the health IT goals and vision articulated in the <u>Health IT Strategic Roadmap</u>. This work supports MTP in Washington State. The Health IT Roadmap and Operational Plan focus on three phases of Transformation work: design, implementation and operations, and assessment. In fall 2020, HCA led months of conversations that

resulted in identifying tasks for the 2021 Health IT Operational Plan. These activities include 42 deliverables and tasks in areas including:

- Electronic health records (EHRs)
- Mental health IMD waiver
- SUD HIT plan and prescription drug monitoring program (PDMP) enhancements
- Master Person Index (MPI)
- Provider directory
- Payment models and sources
- Data and governance
- Health information exchange functionality
- Registries
- Clinical Data Repository (CDR)
- Tribal engagement

Activities and successes

The HIT team spent much of the second quarter of 2021 continuing its focus on advancing multi-year initiatives involving HIT. During the past quarter:

- The state advanced its work with the CDR.
- The state began implementation of a MPI to support the Department of Health's (DOH's) COVID-19 response while continuing planning activities for the Coalition MPI project. DOH continues to build its infrastructure to support connecting to the Verato MPI solution. Additionally, the Health and Human Services (HHS) Coalition agencies (Department of Social and Health Services (DSHS), Department of Children, Youth, and Families (DCYF), DOH, Washington Health Benefit Exchange (HBE) and HCA) determined Verato would be a central element of the broader Coalition's MPI solution. The Coalition allocated funds to begin implementation of the MPI solution. The State also successfully completed a Security Design Review with Verato to support the MPI implementation.
- The Provider Directory API Product Guide was recently approved to support the CMS Interoperability Rules. The provider directory group is conducting design sessions and an implementation date is expected by the end of 2021.
- The state completed an environmental scan of provider readiness to adopt EHR to determine readiness of behavioral health, Indian health care, and rural health care providers to adopt or change an EHR solution.
- The state contracted with an organization to identify key characteristics of a lead organization to support an EHR solution in Washington State.
- HCA completed a Request for Information for an e-consent management solution, identifying potential vendors and options to support electronic consent management.
- The state continued coordination with the nine ACHs and MCOs to support MTP activities in regions and plans across the state, including the use of health IT. For example, HCA summarized activities underway across ACHs to implement community information exchange to support the exchange of social determinants of health information. HCA is working with ACHs to update this information.
- The HCA coordinated internally and with DOH to support implementation of the HIT plan requirements related to the Prescription Drug Monitoring Program (PDMP) and related requirements using funds made available through the Partnership Act/SUPPORT Act.
- Three HCA funded projects were completed. The projects support some of the HIT requirements under the MH IMD waiver and focused on:
 - o Behavioral health performance measure study
 - Social determinants of health and telehealth
 - Clinical Integration Assessment Tool

- HCA initiated a new contract to continue planning for statewide implementation of the Clinical Integration Assessment Tool
- HCA continued internal discussions regarding how to fund and support implementation of the HIT requirements under the MD IMD waiver.

As noted above, HCA has been working to identify areas within the health care system that do not have adequate health IT or health information exchange capacity. This includes beginning an environmental scan of providers' EHR capacity, identifying community information exchange activities underway across regions in the state, and developing an approach to facilitate Fast Healthcare Interoperability Resources (FHIR)-based information exchange.

HCA continued work to design systems to implement requirements in the CMS Interoperability Rules. HCA continued its implementation of (i) a Patient Facing Application Programming Interface (API) and (ii) Provider Directory API.

The 2021 legislative session concluded with the passage of several provisions for the next biennium that could be supported by using health IT. HCA staff completed an initial assessment of the state budget and identified the key items involving health IT to ensure coordination across program and agency. A key legislative provision that includes the use of health IT, requires the state to establish crisis call center hubs, expand the crisis response system, and implement the national 988 suicide hotline. HCA, in collaboration with other state agencies, continues to plan for the coordinated implementation of these requirements.

DSRIP program implementation accomplishments

ACH project milestone achievement

Semi-annual reporting

ACHs report on their MTP activities, project implementation, and progress on required milestones. This is outlined in the <u>Project Toolkit</u>. Semi-annual reports are submitted every six months. During this reporting period, ACHs worked on the content of their SARs for the January 1–June 30, 2021 reporting period.

Next steps

HCA and ACHs are coordinating across the state on scale and sustain strategies. The next SARs will be submitted on July 31, 2021. This information continues to inform planning tied to the MTP one-year extension request and the transition of DSRIP through a longer-term renewal application.

HCA continues to engage ACHs and MCOs to discuss waiver renewal concepts, ongoing partnership opportunities, and strategies for targeting ongoing investments as the state looks ahead to sustainability of critical whole-person care efforts and health related services.

Annual VBP milestone achievement by ACHs

ACHs help assess and support provider VBP readiness and practice transformation by connecting providers to training and resources. ACHs continue to use several strategies to support regional providers in the transition to VBP. ACHs also help recruit provider participation in HCA's Paying for Value survey. As the state moves beyond initial implementation of IMC, ACHs and MCOs continue to support providers in appropriate VBP readiness activities. This includes specific support surrounding integration assessment and behavioral health provider capacity building.

Financial executor (FE) portal activity

ACHs continue to distribute incentive funds to partnering providers through the FE portal. During the reporting quarter, ACHs distributed more than \$20.7 million to 277 partnering providers and organizations in support of project planning and implementation activities. The state distributed approximately \$2.8 million in earned incentive funds to IHCPs in Q2 for achievement of IHCP-specific project milestones.

The state's FE, Public Consulting Group, continued to provide direct technical assistance and resources to ACHs as they registered and distributed payments to providers in the portal during this quarter. Attachment B, at the end of this report, provides a detailed account of all funds earned and distributed through the FE portal to date.

HCA and the FE implemented a change that allows ACHs to accrue interest in the FE portal, and ACHs began accruing interest in August 2019. This decision was in response to requests made by ACHs, as well as recognition that a portion of ACH earned incentives are likely to stay in the FE portal for a period due to allocation timelines and contract terms with partnering providers. This quarterly report includes the amount of interest earned for each ACH to date.

HCA will continue to monitor the FE portal to make sure ACHs are distributing funds to partnering providers in a timely manner.

DSRIP measurement activities

HCA's Analytics, Research, and Measurement (ARM) team continues efforts to provide quarterly production and visualization updates to the Healthier Washington dashboard based on updated performance data. The Healthier Washington dashboard is a publicly available data resource that provides

data on populations, health indicators and Healthcare Effectiveness Data and Information Set (HEDIS) measures for Washington State. The dashboard supports ACHs and partnering providers by providing actionable data on population health and social determinants of health. ACHs and other users have provided feedback regarding functionality and improvements to the dashboard.

The National Committee for Quality Assurance (NCQA) HEDIS® updated four measures that required HCA to revise the measures based on the changes provided. These changes were submitted to CMS for approval and presented at a monthly monitoring call. The changes include the following:

- Replace the children's and adolescent's access to primary care practitioners (CAP) with an alternative measure: child and adolescent well-care visits (CWV), to align with NCQA HEDIS recommendations. All three age-based submetrics will be included in the achievement value calculation for project 2A and 3D. Given that this is a new metric, and no national benchmark is available for the baseline period (CY 2018), the achievement value will be calculated using the improvement-over-self-approach.
- Replace the well-child visits in the 3rd, 4th, 5th, and 6th years of life with an alternative measure: child and adolescent CWV, to align with NCQA HEDIS recommendations. Only the 3-11 years old age band will be included in the achievement value calculation for Project 3B to align with the intent of the original metric. Given that this is a new metric, and no national benchmark is available for the baseline period (CY 2018), the achievement value will be calculated using the improvement-over-self-approach. Similarly, this replacement measure and specifications will apply to statewide accountability. The same improvement-over-self-approach will be used in the Quality Improvement (QI) scoring model for statewide accountability.
- Updated the well-child visits in the first 15 months of life with an alternative measure: well-child visits in the first 30 months of life, to align with NCQA HEDIS recommendations. Given that this is a new metric, and no national benchmark is available for the baseline period (CY 2018), the achievement value will be calculated using the improvement-over-self-approach.
- Replace the comprehensive diabetes care: medical attention for nephropathy with an alternative
 measure: kidney health evaluation with patients with diabetes, to align with NCQA HEDIS
 recommendations. Given that this is a new metric, and no national benchmark is available for the
 baseline period (CY 2018), the achievement value will be calculated using the improvement-overself-approach.

Per state statute, the six-month data lag time was completed, July for DY 4 (pay-for-performance (P4P)). The ARM team will start running aggregation of the performance data for P4P, high-performance, and statewide accountability P4P based on parameters of the measure specifications.

HCA continues to provide technical assistance surrounding project pay-for-reporting (P4R)/P4P metrics, the DSRIP Measurement Guide, and metric technical specifications. HCA also continues to update documents to capture DSRIP program development and participate in ACH-led calls and forums to address DSRIP performance and measurement questions. Related resources, including the measurement guide, are available on the Medicaid Transformation metrics page.

DSRIP program stakeholder engagement activities

During this reporting period, HCA <u>sent out an announcement</u> highlighting the 2019 results for statewide and regional performance results for ACHs. HCA also <u>sent out an announcement</u> about ACHs earning full incentives for the second half of DY4 (July–December 2020).

In addition, HCA continued to host weekly Transformation Alignment Calls with ACHs, state partners, and others. HCA continued sending a weekly ACH email summarizing COVID-19 related communications HCA has sent out, along with other announcements and information from DOH, the Office of the Governor, Department of Commerce, the coronavirus.wa.gov website, and others.

DSRIP stakeholder concerns

No stakeholder concerns were reported during the reporting period in the context of DSRIP. ACHs continue to triage communications with partners surrounding emerging issue identification and mitigation and COVID-19 related opportunities.

Upcoming DSRIP activities

HCA and DSHS Research and Data Analysis (RDA) Division continue to update and finalize technical specifications based on new updates to metric requirements from NCQA. This includes upcoming coordination with the IA as DY4 performance results are finalized. Coordination with ACHs, MCOs, and other partners will continue as the state develops its waiver renewal concepts surrounding future delivery system reform and SDOH efforts.

Tribal project implementation activities

Primary milestone: Development of a payment model for Tribes/IHCPs and American Indian (AI)/Alaska Natives (AN)

Tribal partner engagement timeline

April 6: participated in and presented at CMS Training on IHCPs.

April 6: participated in a meeting on adopting a Clinical Integration Assessment Tool with HCA staff, ACH staff and MCO staff

April 8: participated in a meeting between BetterHealthTogehter (BHT) and the Confederated Tribes of the Colville Reservation regarding participation in BHT work

April 8: met with Seattle Indian Health Board (SIHB) regarding Traditional Indian Medicine

April 12: held an internal meeting regarding Behavioral Health Aides (BHAs) as part of the Community Health Aide Program (CHAP) and Medicaid reimbursement for BHAs

April 14: participated in BHT's Tribal Partnership Leadership Council (TPLC) monthly meeting

April 15: prepared communication materials regarding a new payment model for Tribes/IHCPs and AI/ANs

April 19: participated in annual meeting of the CHAP Program and BHA advisory workgroup, hosted by the Northwest Portland Area Indian Health Board (NPAIHB)

April 22: presented internally on new payment model for Tribes/IHCPs and AI/ANs

April 27: participated in meeting to prepare for national consultation on CHAP

April 28: met internally to work on BHA Medicaid reimbursement

April 30: met internally to work on BHA Medicaid reimbursement

May 4: met with SIHB regarding 100 percent Federal Medical Assistance Percentage (FMAP)

May 4: presented internally on new payment model for Tribes/IHCPs and AI/ANs

May 5: participated in the American Indian Health Commission's (the Commission) Quarterly Delegate meeting

May 6: presented internally on new payment model for Tribes/IHCPs and AI/ANs

May 6: met internally to work on BHA Medicaid reimbursement

May 12: participated in BHT's TPLC monthly meeting

May 14: presented internally to leadership on new payment model for Tribes/IHCPs and AI/ANs

- May 19: attended the National Indian Health Board's presentation on Medicaid and Medicaid agencies
- May 21: met with representatives from CMS regarding new payment model
- June 1: discussed internally other state's 1115 efforts as related to Tribes/IHCPs and AI/ANs
- June 2: participated in North Sound ACH's Tribal Alignment Committee meeting
- June 3: presented internally on new payment model for Tribes/IHCPs and AI/ANs
- June 4: participated in the BHA Advisory Workgroup, hosted by the NPAIHB
- June 7: participated in an internal meeting with the Federally Qualified Health Center team to discuss 100 percent FMAP for Urban Indian Health Centers
- June 10: met with BHT executive leadership to discuss future alignment with the Office of Tribal Affairs at HCA
- June 10: participated in internal meeting regarding the 1115 renewal application
- June 14: presented internally to leadership on new payment model for Tribes/IHCPs and AI/ANs
- June 14: met with NPAIHB and the Commission to discuss BHAs and Medicaid reimbursement
- June 14: met with the Commission to discuss the new payment model for Tribes/IHCPs and AI/ANs
- June 16: met internally to discuss IHCP projects for 1115 renewal
- June 17: met internally to work on BHA Medicaid reimbursement

LTSS implementation accomplishments

This section summarizes LTSS program development and implementation activities from April 1 through June 30, 2021. Key accomplishments for this quarter include:

- The statewide average Quality Proficiency was 100 percent for Q2.
- Case management staff reported a significant increase in referrals for MAC and TSOA programs and services this quarter as state and county COVID-related restrictions lift and vaccine uptake increases. Primary services requested continue to be personal care, respite care, personal emergency response system (PERS), and home-delivered meals.
- Home and Community Services (HCS) created and conducted a survey with Area Agency on Aging (AAA) case management staff requesting feedback about the MAC and TSOA programs and current benefit packages. This information will be shared with AAA directors to solicit their input and will inform decisions made by HCS and HCA management regarding the MTP renewal request.

Network adequacy for MAC and TSOA

AAAs continue to work in their local service areas to establish new contracts with providers. There continues to be statewide challenges in having enough in-home agency caregivers to support the demand for respite and personal care services, especially in smaller rural communities and culturally diverse communities. The pandemic has exacerbated the direct care workforce shortage. Statewide strategies are being implemented through the 'Money Follows the Person' infrastructure funding, targeted toward direct care worker recruitment and retention efforts.

Assessment and systems update

Updates and refinement to assessment tracking tools and custom reporting within the MAC and TSOA case management and assessment system (GetCare) were made to enable front line staff and their supervisors to more efficiently track the status of care receivers and caregivers, as well as streamline care planning, assessment, and authorization activities across case management teams.

Staff training

MAC and TSOA program managers for HCS remain committed to providing monthly statewide training webinars on requested and needed topics in 2021. Below are the webinar trainings that occurred this quarter:

- April 14 Recipient Aid Category (RACs), Authorizations and Errors
- May 19 Completing PE assessments/Determining Nursing Facility Level of Care (NFLOC)

Upcoming webinars:

- July 21 Using the Barcode System for MAC and TSOA programs
- September 15 Diversity and Inclusion in MAC, TSOA, and Family Caregiver Support Programs

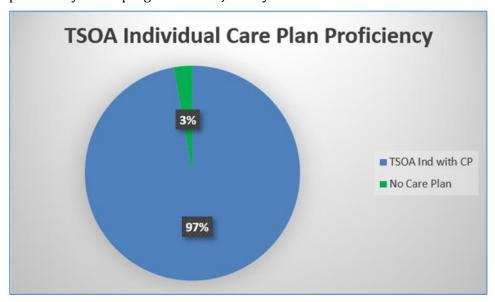
Data and reporting

Table 1: beneficiary enrollment by program

	MAC dyads	TSOA dyads	TSOA individuals
LTSS beneficiaries by program as of June 30, 2021	170	1177	2774
Number of new enrollees in quarter by program	42	293	488
Number of new person-centered service plans in quarter by program	*	*	242***
Number of beneficiaries self-directing services under employer			
authority	0	0	0

Figure 1: TSOA Individuals - Care Plan Proficiency

Due to the issue above regarding the state's data report system, the state is only able to report the care plan proficiency for TSOA individuals this quarter. In the next quarterly report, the state will report care plan proficiency for all programs since January 2021.



The state continues to monitor and assist AAAs with compliance in timely completion of care plans for enrollees.

Tribal engagement

- April 1 through June 30, 2020: DSHS Aging and Long-Term Support Administration (ALTSA) met with several Tribes to discuss Medicaid services and MTP initiatives 2 and 3.
- February March 2021: Tribal Affairs staff shared information with Cowlitz Tribe Elder Services about MAC/TSOA.
- April 6, 2021: ALTSA Tribal Affairs staff met with Northwest Portland Area Indian Health Board (NWPIHB) CDC BOLD grantee to discuss CDC grant deliverables and WA State Dementia support programs, including MAC/TSOA.
- April 2021: Olympic Area Agency on Aging (O3A), American Indian Health Commission (AIHC) and regional Tribes met to discuss service access. Tribes requested more information on MAC/TSOA.
 O3A is planning a follow-up meeting to share in-depth information.
- May 20, 2021: Virtual Tribal-ALTSA-HCS-AAA Spring Summit workshop on MAC/TSOA. Estimated attendance was about 83 people.
- June 14, 2021: HCA and ALTSA formally replied to the NPAIHB and AIHC letter to CMS concerning the MTP 1115 Waiver extension request. The response included information on the ability of Tribes to contract with the state to provide a variety of MAC/TSOA approved services.

Outreach and engagement

Outreach activities continue to be primarily virtual meetings and presentations as well as dissemination of program publications/flyers and use of social media advertisements. The volume and type of outreach

^{*} Due to restructuring of the state's data report system, the service plan data for dyads is currently unavailable. Updated information for the first and second quarter will be available in the next quarterly report.

^{***233} of the new enrollees do not require a care plan because they are still in the care planning phase and services have yet to be authorized.

activities continue to be impacted by the COVID-19 pandemic and social distancing requirements. A few of the activities completed this quarter include the following:

- HCS Headquarters (HQ) coordinated production of a new commercial video promoting caregiver programs which was released as a <u>Comcast advertisement this quarter</u>.
- In addition to advertising through Facebook and YouTube, HCS finished up a second commercial video that will be presented at a Tribal meeting for final review and then distributed to tribal communities to promote caregiver programs. The video will be presented at the Tribal Fall Summit.
- A new virtual platform was used to create a support group for unpaid family caregivers. The first session occurred during this quarter.

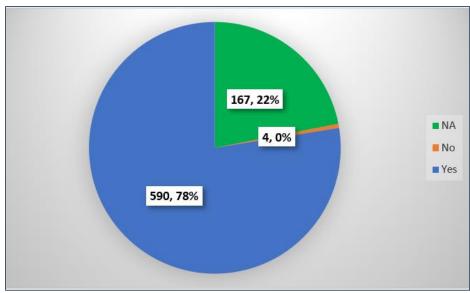
Table 2: outreach and engagement activities by AAA

	April	May	June
	Nur	nber of events	held
Community presentations and information sharing	46	25	47

Quality assurance for presumptive eligibility

The presumptive eligibility (PE) quality assurance review was conducted for Q2. The sample size is 100 percent of the participants enrolled under PE. Results show that more than 99 percent of participants of were appropriately determined to meet nursing facility level of care.

Figure 2: Question 1: was the client appropriately determined to be nursing facility level of care eligible for PE?



Note: The N/A represents clients who were part of the last quarter's review and the response to question #1 was "yes" but the response to question #2a was "pending".

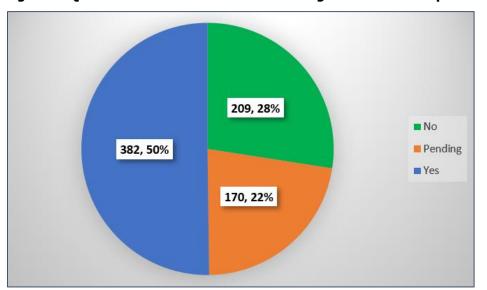


Figure 3: Question 2a: did the client remain eligible after the PE period?

Note: "Pending" means the client was still in PE period during the quality assurance review.

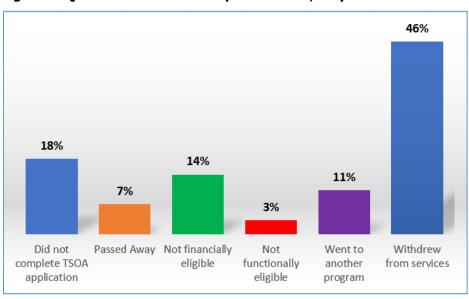


Figure 4: Question 2b: if "No" to question #2a, why?

Note: These percentages represent the "No" population in the previous table (28%). For example, the 14% of PE clients found to be not financially eligible is 14% of the 28% illustrated in the Table for question 2a, which is 29 people.

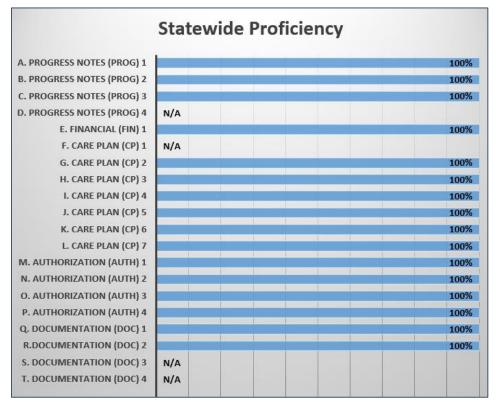
2021 quality assurance (QA) measures results to date

HCS' Quality Assurance unit began the 2021 audit cycle in April instead of January this year due to impacts of COVID-19. The audit cycle will conclude in October. Due to the late start of the 2021 audit cycle, there are no QA results to report for the first quarter.

The statewide compliance review of the MAC and TSOA performance measures is conducted with all 13 AAAs. An identical review process is used in each AAA Planning and Service Area (PSA), using the same quality assurance tool and the same 19 questions. These <u>questions are available online</u>.

The quality assurance team reviews a statistically valid sample of case records. The sample size this year is 348 cases. This methodology is the same one used for the state's 1915(c) waivers and meets the CMS requirements for sampling. Each PSA's sample was determined by multiplying the percent of the total program population in that area by the sample size.

Figure 5: statewide proficiency to date



State rulemaking

• There was no rulemaking activity related to MAC and TSOA programs during this quarter.

Upcoming activities

- Finalize development of another Tribal commercial video, working with Yakama Nation.
- Prepare for the upcoming Fall Tribal Summit.
- Continue analysis of current MAC and TSOA benefit packages and cost projections related to MTP renewal.

LTSS stakeholder concerns

• No stakeholder concerns were identified this quarter.

FCS implementation accomplishments

Initiative 3 provides evidence-based supportive housing and supported employment services to eligible Medicaid clients. This section summarizes the FCS program development and implementation activities from April 1 through June 30, 2021. Key accomplishments for the quarter include:

- Total aggregate number of people enrolled in FCS services at the end of DY5 Q2:
 - CSS: 7,835IPS: 6.080
- There were 166 providers under contract with Amerigroup at the end of DY5 Q2, representing 451 sites throughout the state.

Note: CSS and IPS enrollment totals include 2,299 participants enrolled in both programs. The total unduplicated number of enrollments at the end of this reporting period was 11,616.

Network adequacy for FCS

Table 3: FCS provider network development

	$\mathbf{A}_{]}$	pril	IV.	lay	J	une
FCS service type	Contracts	Service locations	Contracts	Service locations	Contracts	Service locations
Supported Employment - Individual Placement Support (IPS)	36	74	36	74	36	74
Community Support Services (CSS)	18	44	18	44	19	45
CSS and IPS	109	328	110	330	111	332
Total	163	446	164	448	166	451

The FCS provider network continued to grow month over month in Q2. Division of Behavioral Health and Recovery (DBHR) staff completed trainings to onboard SUD treatment providers who will start either CSS or IPS services or expand services to a new service location.

Client enrollment

Table 4: FCS client enrollment

	April	May	June
Supported Employment - Individual Placement and Support (IPS)	3,567	3,722	3,781
Community Support Services (CSS)	5,254	5,489	5,536
CSS and IPS	2,215	2,291	2,299
Total aggregate enrollment	11,036	11,502	11,616

Data source: RDA administrative reports

Table 5: FCS client risk profile

		Met HUD homeless criteria	Avg. PRISM risk score	Serious mental illness
April	IPS	938 (16%)	N/A*	N/A*
	CSS	1,984 (27%)	N/A*	N/A*
May	IPS	952 (16%)	.96	4,436 (74%)
	CSS	2,058 (26%)	1.29	5,262 (68%)
June	IPS	969 (16%)	.96	4,444 (73%)
	CSS	2,096 (27%)	1.3	5,289 (68%)

HUD = Housing and Urban Development

PRISM = Predictive Risk Intelligence System (Risk ≥ 1.5 identifies top 10 percent of high-cost Medicaid adults; Risk ≥ 1.0 identifies top 19 percent of high-cost Medicaid adults)

Table 6: FCS client risk profile, continued

		Medicaid only enrollees*	MH treatment need	SUD treatment need	Co-occurring MH + SUD treatment needs flags
April	IPS	4,892	4,658 (95%)	3,113 (64%)	2,998 (61%)
	CSS	6,189	5,767 (93%)	4,651 (75%)	4,400 (71%)
May	IPS	5,088	4,827 (95%)	3,225 (63%)	3,096 (61%)
	CSS	6,453	5,994 (93%)	4,843 (75%)	4,570 (71%)
June	IPS	5,123	4,844 (95%)	3,231 (63%)	3,094 (60%)
	CSS	6,470	5,973 (92%)	4,821 (75%)	4,531 (70%)

Data source: RDA administrative reports

Table 7: FCS client service utilization

		Medicaid only enrollees*	Long-term Services and Supports	Mental health services	SUD services (received in last 12 months)	Care + MH or SUD services
April	IPS	4,892	457 (9%)	3,857 (79%)	1,988 (41%)	418 (9%)
	CSS	6,189	760 (12%)	4,303 (70%)	2,797 (45%)	649 (10%)
May	IPS	5,088	482 (9%)	3,957 (78%)	2,034 (40%)	438 (9%)
	CSS	6,453	778 (12%)	4,407 (68%)	2,901 (45%)	669 (10%)
June	IPS	5,123	489 (10%)	3,873 (76%)	2,009 (39%)	439 (9%)
	CSS	6,470	788 (12%)	4,288 (66%)	2,857 (44%)	673 (10%)

(Aging CARE assessment in last 15 months)
Data source: RDA administrative reports

Table 8: FCS client Medicaid eligibility

		CN blind/disabled (Medicaid only & full dual eligible)	CN aged (Medicaid only & full dual eligible)	CN family & pregnant woman	ACA expansion adults (nonadults presumptive)	Adults (nonadults presumptive) ACA expansion adults (SSI presumptive)	CN & CHIP children
April	IPS	1,529 (26%)	106 (2%)	681 (12%)	2,582 (45%)	645 (11%)	128 (2%)

^{*}Note: Data unavailable due to error in RDA data system

^{*}Does not include individuals who are dual-enrolled.

^{*}Does not include individuals who are dual-enrolled.

	CSS	2,349 (31%)	335 (4%)	969 (13%)	2,474 (33%)	1,127 (15%)	77 (1%)
May	IPS	1,589 (26%)	112 (2%)	706 (12%)	2,669 (44%)	686 (11%)	138 (2%)
	CSS	2,462 (32%)	344 (4%)	996 (13%)	2,586 (33%)	1,175 (15%)	79 (1%)
June	IPS	1,614 (27%)	117 (2%)	707 (12%)	2,721 (45%)	670 (11%)	136 (2%)
	CSS	2,495 (32%)	350 (4%)	997 (13%)	2,621 (33%)	1,158 (15%)	77 (1%)

ACA = Affordable Care Act

CHIP = Children's Health Insurance Program

CN = categorically needy

Data source: RDA administrative reports

QA and monitoring activity

RDA released their second evaluation of the FCS program at the end of Q2. This evaluation period includes data from the January 2018 through September 2019. This 18-month period highlights the outcomes of individuals enrolled in the FCS program compared to a statistically matched comparison group of Medicaid beneficiaries not enrolled in the FCS program. The <u>full report</u> is available on HCA's website.

Updated IPS findings include:

- Uniformly positive impacts on employment rates for both HCA and ALTSA populations.
- Modest increases in earnings and average hours worked among the HCA population.
- No statistically significant impacts on emergency department (ED) or inpatient utilization for ALTSA or HCA clients.

CSS findings include:

- Significant positive impacts on transitions out of homelessness for the HCA population.
- Statistically significant increases in the percentage of clients housed in housing projects funded by the Department of Commerce.
- Statistically significant increases in receipt of in-home services.
- No statistically significant impacts on ED utilization for ALTSA or HCA clients or community residential placements for ALTSA clients.
- Statistically significant increases in IP utilization and nursing facility placements.

The state continues to identify ways to build on the early success of the program. FCS staff will work with providers and the third-party administrator (TPA) to focus on the quality of services and engagement of enrollees with the services to increase service utilization in areas of the state where engagement is lower.

FCS program staff are working with RDA on an FCS metric that takes a closer look at service engagement by region and county to identify areas where there is an increased need for both enrollment and services. This tool will also provide data that will help inform decisions on ways to improve program outcomes and identify areas for improvement.

HCA staff also met regularly with the TPA to monitor the growth of the provider network and enrollment trends in the program. In Q2, the program saw an additional 2,000 enrollments, bringing the total number of enrollments to more than 20,000 unique individuals since the start of the program.

The FCS training staff completed 20 fidelity reviews of contracted FCS providers. These reviews were completed virtually over two days with a review team made up of HCA staff and FCS providers. These reviews were designed to assess how well a provider aligns their services with the evidence-based practices of the IPS and Permanent Supportive Housing (PSH) service models.

FCS staff also held four fidelity reviewers training events that teach FCS providers the evidence-based practices and prepare them for participation on review panels. These fidelity reviews use a learning collaborative approach, and HCA uses SAMHSA block grant funding to incentivize provider participation.

Other FCS program activity

HCA successfully procured 3,000 mobile phones with six months of bonus service for FCS enrollees. The phones were shipped to ACHs for distribution to the individual FCS providers in their area, as requested. Resources for obtaining additional services were provided to FCS providers to share with the enrollees. Through this partnership, HCA has distributed over 1,000 pay-as-you-go cell phones for FCS enrollees. FCS staff are actively engaging with providers on proper documentation and assistance with the mobile devices to ensure enrollees in need of a phone can receive one. HCA will continue to distribute the phones until they are fully dispersed in Q3 and Q4.

DBHR staff attended and presented about FCS at the Region X Community Action Conference and the Washington State Behavioral Health Care Conference.

FCS staff worked with other DBHR housing support programs to create an electronic toolkit to help discharge planners connect people exiting inpatient and other institutional settings with housing resources. This project was selected by Results Washington as a public performance project that aims to foster partnerships and focus on measurable outcomes to reduce homelessness.

HCA anticipates an initial pilot to launch in August 2021 before the finalized toolkit becomes readily available by early Q4. HCA will measure the increase in referrals to FCS and other recovery support and supportive housing programs in an effort to reduce the number of individuals discharging and returning to homelessness.

DBHR staff released requests for applications for two projects that support FCS providers: Ongoing funds that will incentivize FCS providers to either host or send staff to participate in fidelity reviews, and incentive funds that will allow up to 10 SUD treatment providers to become FCS providers of IPS or CSS services or expand these services to a new location.

Upcoming activities

DBHR will begin recruitment for the new FCS housing subsidy program manager early in Q3. The position will manage short-term housing subsidy funds allocated to HCA by the Washington State Legislature for the 2022-2023 biennium. These housing subsidies are to support people eligible for the FCS program in obtaining housing while receiving wraparound CSS supports. Similarly, the Department of Commerce received additional funds to support FCS enrollees in receiving long-term housing subsidies with the goal of maintaining permanent housing.

In Q3, FCS and Technical Assistance Collaborative staff will take part in a national webinar, part of the CMS learning collaborative focused on SUD supportive housing. Also, in Q3, DBHR and DSHS staff will jointly present updates on FCS at the statewide Conference on Ending Homelessness.

FCS program stakeholder engagement activities

HCA continues to receive inquiries about the FCS program from organizations and agencies both in and out of the state, including Washington's ACHs and MCOs. HCA responds readily to these inquiries, usually by teleconference. During the reporting quarter, staff from HCA, ALTSA, and Amerigroup supported a variety of stakeholder engagement activities. DBHR-led training events in Q2 reached approximately 2,602 individuals from contracted provider agencies across the state.

Table 9: FCS program stakeholder engagement activities

April May June

	Number of events held			
Training and assistance provided to individual organizations	42	45	43	
Community and regional presentations and training events	5	9	16	
Informational webinars	10	12	12	
Stakeholder engagement meetings	11	12	18	
Total activities	68	78	88	

Training and assistance activities to individual organizations continued to increase this quarter. Webinars are intended to inform, educate, and coordinate resources for FCS providers serving people who need housing and employment services, resources, and supports.

Q2 topics included:

- Work incentives
- Supported employment and supported education
- Building relationships with employers
- Landlord outreach learning community harm reduction
- Career change in an upheaval
- Trauma informed care disillusionment
- Marketing supported employment services to your agency
- Staff retention and rehiring
- The assessment process and prioritizing areas of need
- ISP components and goal development
- Enhancing equity, inclusion, and collaboration through person first language
- Applying the SMART framework
- Coordination of care in supportive housing
- Tools to utilize motivational interviewing
- Photovoice
- Benefits planning

FCS stakeholder concerns

HCA did not receive any stakeholder concerns during Q2. However, FCS program staff continue to address questions raised about waiver sustainability and the future of the FCS program. FCS staff engage on a weekly and monthly cadence with various provider groups and other program stakeholders to gather feedback and hear about program impacts.

SUD IMD waiver implementation accomplishments

In July 2018, the state received approval of its 1115 waiver amendment to receive federal financial participation for substance use disorder (SUD) treatment services. This includes short-term residential services provided in residential and inpatient treatment settings that qualify as an IMD. An IMD is a facility with more than 16 beds where at least 51 percent of the patients receive mental health (MH) or substance use treatment.

This section summarizes SUD IMD waiver development and implementation activities from April 1 through June 30, 2021.

- The fiscal year 2021-2023 legislative session ended with some significant investments for behavioral health. For SUD services this included:
 - o \$45 million in funding for recovery navigator programs.
 - More than \$42 million in funding to expand SUD services and supports including outreach, treatment, and recovery support services.
 - \$15.5 million in increased funding for Tribal residential SUD treatment providers.
 - \$5 million in funding for medication for opiate use disorder (MOUD) treatment in city, county, regional and Tribal jails.
 - o Continued funding for rate increases to behavioral health providers.
 - Funding to enhance medication for medications for opiate use disorder (MOUD) tracking.
 - o Funding for SUD family navigators.
 - o Funding to support overdose prevention medications, such as Naloxone.
 - o Funding to improve behavioral telehealth standards.
 - o Funding for homeless outreach teams.

Implementation plan

In accordance with the amended STCs, the state is required to submit an implementation plan for the SUD IMD waiver, incorporating six key milestones outlined by CMS. At the time of the waiver application, Washington met a number of these milestones based on its existing provision of SUD services. Where the state did not yet meet the milestones, CMS was engaged to confirm appropriate adjustments. These changes, included in the state's SUD implementation plan, are described below:

- **Milestone 6:** The state will require residential and outpatient providers to improve coordination between levels of care.
 - Updated: Updated Washington administrative code (WAC) language was filed on 5/25/2021 with an effective date of 7/1/2021. WAC 246-341-1050 specifically requires that inpatient and residential SUD treatment providers:
 - g) Must develop and provide to the individual a discharge summary that must include:
 - (i) A continuing care recommendation; and
 - (ii) Scheduled follow-up appointments, including the time and date of the appointment(s).

SUD HIT plan requirements

• The HCA coordinated internally and with DOH to support implementation of the HIT Plan requirements related to the PDMP and related requirements using funds made available through the Partnership Act/SUPPORT Act.

Evaluation design

• There were no updates during this reporting period.

Monitoring protocol

• There were no updates during this reporting period.

Upcoming activities

• Washington will join other Region X states in participating in the Region X Opioid Summit August 3-5.

Mental health IMD waiver implementation accomplishments

In November 2020, the state received approval of its 1115 waiver amendment to receive federal financial participation for serious mental illness (SMI)/serious emotional disturbance (SED) treatment services with a start date of January 1, 2021. This includes acute inpatient services provided in residential and inpatient treatment settings that qualify as an IMD.

This section summarizes MH IMD waiver development and implementation activities from April 1 through June 30, 2021.

- The fiscal year 2021-2023 legislative session ended with some significant investments for behavioral health. For mental health services this included:
 - Over \$64 million in funding to increase local behavioral health mobile crisis response team capacity to ensure response for calls coming into a new 988 crisis hotline.
 - Expanded clubhouse services.
 - o Funding for homeless outreach teams.
 - o Funding for peer support and recruitment.
 - o \$20 million in additional funding of expanded mental health services and supports.
 - o Additional funding for behavioral health Medicaid personal care services.
 - o Crisis co-responder grants.
 - Short-term behavioral health housing supports.

Implementation plan

• There were no updates during this reporting period.

MH HIT plan requirements

- This quarter, the three HCA funded projects were completed. The projects support the HIT requirements under the MH IMD waiver and focused on:
 - Behavioral health performance measure study
 - o Social determinants of health and telehealth
 - Clinical Integration Assessment Tool

Evaluation design

• Evaluation plan was submitted on 6/21/2021.

Monitoring protocol

• Monitoring plan was submitted on 6/24/2021.

Upcoming activities

- Bed registry work group
- Expanding use of HIT

Quarterly expenditures

The following table reflects quarterly expenditures for DSRIP, LTSS, and FCS during DY5 (2021). MCOs earned \$8,000,000 and ACHs earned \$3,179,624 for VBP incentives.

Table 10: DSRIP expenditures

	Q1	Q2	Q3	Q4	DY5 Total	Funding
						source
	January 1- March 31	April 1– June 30	July 1– September	October 1- December 31	January 1- December 31	Federal financial
	March 51	June 30	30	December 31	December 31	participation
Better Health Together	\$250,000	\$8,105,396				\$4,177,698
Cascade Pacific Action Alliance	\$35,053	\$6,345,933				\$3,190,493
Elevate Health	\$44,571	\$8,756,298				\$4,400,435
Greater Columbia	\$250,000	\$11,147,815				\$5,698,908
HealthierHere	\$250,000	\$13,081,240				\$6,665,620
North Central	\$250,000	\$3,873,065				\$2,061,533
North Sound	\$250,000	\$11,603,517				\$5,926,759
Olympic Community of Health	\$250,000	\$3,063,344				\$1,656,672
SWACH	\$250,000	\$5,541,304				\$2,895,652
Indian Health Care Providers	\$0	\$2,898,115				\$1,449,058

Table 11: MCO-VBP expenditures

	Q1	Q2	Q3	Q4	DY5 Total
MCO-VBP	January 1–	April 1–	July 1–	October 1-	January 1–
	March 31	June 30	September 30	December 31	December 31
Amerigroup WA	\$959,638	\$0			
CHPW	\$1,233,495	\$0			
CCW	\$946,640	\$0			
Molina	\$3,889,269	\$0			
United Healthcare	\$970,958	\$0			

Table 12: LTSS and FCS service expenditures

	Q1	Q2	Q 3	Q4	DY5 Total
	January 1- March 31	April 1– June 30	July 1- September 30	October 1- December 31	January 1- December 31
Tailored Supports for Older Adults (TSOA)	\$4,975,602	\$5,563,325			
Medicaid Alternative Care (MAC)	\$128,419	\$137,639			
MAC and TSOA not eligible	\$0	\$573			
FCS	\$5,465,921	\$6,542,310			

Financial and budget neutrality development issues

Financial

Below are the counts of member months eligible to receive services under MTP. Member months for non-expansion adults are updated retrospectively, based on the current caseload forecast council (CFC) medical caseload data. Actual caseload data for non-expansion adults is available through February 2021. March 2021 through June 2021 member months for non-expansion adults are forecasted caseload figures from CFC. Actual member months data for the SUD populations is currently available through April 2021.

Table 13: member months eligible to receive services

Calendar month	Non- expansion adults only	SUD Medicaid disabled	SUD Medicaid non- disabled	SUD newly eligible	SUD American Indian/Alaska Native
Jan-17	376,313				
Feb-17	375,210				
Mar-17	374,742				
Apr-17	373,596				
May-17	373,141				
Jun-17	373,045				
Jul-17	372,135				
Aug-17	371,869				
Sep-17	370,605				
Oct-17	370,408				
Nov-17	370,239				
Dec-17	370,266				
Jan-18	370,305				
Feb-18	368,932				
Mar-18	368,741				
Apr-18	367,482				
May-18	367,843				
Jun-18	367,123				
Jul-18	366,832	5	19	91	113
Aug-18	366,198	8	17	95	458
Sept-18	365,170	4	19	80	356
Oct-18	365,123	4	22	93	401
Nov-18	364,634	3	27	93	315
Dec-18	364,034	4	17	96	201
Jan-19	363,936	34	133	411	417
Feb-19	362,181	31	115	392	395
Mar-19	361,800	42	144	398	426
Apr-19	361,299	54	131	427	526
May-19	360,741	40	117	441	534
June-19	359,925	60	141	534	573
Jul-19	360,368	60	185	608	628
Aug-19	359,936	63	224	666	482
Sep-19	359,502	69	202	712	408
Oct-19	358,986	38	126	473	469

Nov-19	250 115	40	95	407	574
	358,115				
Dec-19	358,440	29	115	506	558
Jan-20	358,869	32	129	517	504
Feb-20	358,795	24	124	472	440
Mac-20	360,483	32	133	475	428
Apr-20	363,953	39	108	377	304
May-20	366,362	24	97	371	318
Jun-20	369,128	46	156	547	198
Jul-20	371,803	25	84	336	30
Aug-20	374,630	26	107	346	33
Sep-20	376,826	32	100	331	42
Oct-20	378,821	26	92	362	36
Nov-20	379,740	28	86	374	19
Dec-20	381,281	38	100	444	21
Jan-21	382,493	16	57	220	24
Feb-21	382,648	25	87	291	14
Mar-21	383,920	21	82	301	10
Apr-21	385,157	12	51	168	0
May-21	385,885				
Jun-21	386,638				
Total	19,946,647	1034	3442	12455	10255

Budget neutrality

- HCA adopted CMS's budget neutrality monitoring tool and has been using the Performance Management Database and Analytics (PMDA) system to upload quarterly spreadsheets. The annual budget neutrality report was recently submitted through PMDA at the end of June 2021.
- HCA is currently working on the data criteria for identifying expenditures and member months for the mental health IMD. HCA is planning on reporting costs related to SMI IMDs on the CMS-64 by quarter ending September 30, 2021.

Designated state health programs (DSHP)

HCA contracted with Myers & Stauffer to perform an independent audit based on agreed-upon
procedures to validate the accuracy of DSHP claims reported on the CMS-64 for CY 2019. Attached
is a final report issued by Myers and Stauffer. HCA has also included a corrective action plan
addressing the associated findings from the report.

Overall MTP development and issues

Operational/policy issues

Further discussion of the application with federal partners is anticipated as CMS considers approval of the state's application for a one-year extension. The state continues work on a longer-term MTP application for renewal, and submission to CMS is anticipated by the end of 2021. The state will continue policy development and legislative engagement in anticipation of legislative authorization of expenditure authority starting in 2023.

Consumer issues

The state has not experienced any major consumer issues for DSRIP, FCS, LTSS, or the SUD and MH IMD waivers during this reporting period, other than general inquiries about benefits available through MTP. Stakeholders and consumers continue to raise questions regarding the timing of feedback from CMS on the extension application and anticipated timeline for approval.

MTP evaluation

The IEE continued their active engagement on evaluation activities. The IEE's eleventh rapid cycle report was delivered on June 28, 2021, in compliance with the contracted deliverable timeline.

This report covers the IEE's activities from April 1 through June 30, 2021. The data analyzed includes measure results through June 2020. It presents findings in these areas:

Washington State's Medicaid system performance through June 2020, including key performance indicators in 10 measurement domains as well as an examination of equity and disparities within measurement domains. The report provides an early look at how the COVID-19 pandemic may have impacted health care and quality in Washington. The data for this report spans July 2019 through June 2020. While that time span includes the onset of the pandemic, a large portion of each metric's measurement year predates the pandemic.

• Implementation findings related to the transition to IMC and response to COVID-19. This section provides a progress update on the transition to IMC, integration support provided by MCOs and ACHs, and bi-directional integration efforts in behavioral health and primary care settings. Qualitative data was collected through key informant interviews and publicly available documents produced by HCA and the ACHs.

Key findings (extracted directly from the report):

We observed stark declines in emergency department utilization and hospital care, as well as preventive services such as well-child visits and oral health care. These changes likely reflect closures and behavioral changes related to the pandemic rather than impacts of the MTP demonstration on service utilization.

Notably, care for substance use disorders, including opioids, improved during this period, continuing positive trends in prior periods. We observed improvements in selected measures related to medication use and medication management.

Our ongoing evaluation of the state's transition to Integrated Managed Care (IMC) suggests that behavioral health provider organizations continue to experience delayed payments while also facing new administrative burdens and a need for a new health information technology infrastructure. Some progress toward clinical integration of primary care and behavioral health services has occurred, though behavioral health providers have been slower than physical health organizations to implement changes. ACHs and MCOs continue to offer support to providers to address these challenges during IMC transition.

Overall evaluation progress

In this reporting period, the IEE completed evaluation activities to support the ongoing evaluation of the MTP. These included:

- Quantitative analysis of Medicaid data, with the regular cyclic data production from HCA and RDA.
- Key informant interviews, including representatives from the state, ACHs and one interview with each of the five MCOs in Washington.
- Provider interviews, with primary care practice and hospital provider organizations selected from the provider survey administered from September 2019 through January 2020.
- Continued updating the ACH analytic case summaries, to develop a deeper understanding of ACH approaches, activities, and experiences.

Upcoming IEE activities

Evaluation activities are ongoing. Future reports will continue to present quantitative updates and assessments of performance metrics of MTP in 2021.

In future periods, the qualitative team will focus collection efforts on the FCS program. An initial sampling plan, interview guides and recruitment materials have been developed. Recruitment will begin in Q3 2021.

Summary of additional resources, enclosures, and attachments

Additional resources

To learn more about Washington's MTP, <u>visit the HCA website</u>. Receive notifications about MTP-related activities, new materials, and other information through HCA's <u>email subscription list</u>.

Summary of attachments

- Attachment A: <u>state contacts</u>
- Attachment B: Financial Executor Portal Dashboard, Q2 2021
- Attachment C: <u>DSHP independent audit report for CY2019</u>
- Attachment D: <u>CY2019 audit corrective action plan</u>

Note: per CMS instructions (as of July 15, 2021), Washington State will not be submitting an 1115 SUD Demonstration Monitoring Report Part B (monitoring protocol) this quarter. The state anticipates resuming reporting next quarter after receiving updated technical specifications.

Attachment A: state contacts

Contact these individuals for questions within the following MTP-specific areas.

Area	Name	Title	Phone
MTP and quarterly reports	Chase Napier	Manager, Medicaid Transformation	360-725-0868
DSRIP program	Chase Napier	Manager, Medicaid Transformation	360-725-0868
LTSS program	Debbie Johnson	Initiative 2 Program Manager, DSHS	360-725-2531
FCS program	Melodie Pazolt	Section manager, BH Programs and Recovery Support Services	360-725-0487
SUD IMD waiver	David Johnson	Federal Programs Manager	360-725-9404
MH IMD waiver	David Johnson	Federal Programs Manager	360-725-9404

For mail delivery, use the following address:

Washington State Health Care Authority Policy Division Mail Stop 45502 628 8th Avenue SE Olympia, WA 98501

Attachment B: Financial Executor Portal Dashboard, Q2 2021

<u>View this table on the HCA website</u>, which shows all funds earned and distributed through the FE portal through June 30, 2021.

Attachment C: DSHP independent audit report for CY2019

<u>View this report on the HCA website</u>.

Attachment D: CY2019 audit corrective action plan

View this document on the HCA website.



Medicaid Transformation Project

Health Care Authority	SFY17	SFY17	SFY18-SFY19	SFY18	SFY19	SFY18-19	SFY 20-21	SFY 20	SFY 21	SFY 20-21
Health Care Authority	Budget	Expenditures to Date	Budget	Expenditures to Date	Expenditures to Date	Total Expenditures	Budget	Expenditures to Date	Expenditures to Date	Total Expenditures
Initiative 1 - DSRIP (GF-F)	\$121,050,000	\$11,496,394	\$486,683,000	\$304,161,733	\$182,302,907	\$486,464,640	\$165,082,000	\$87,950,583	\$29,923,736	\$117,874,319
Admin		\$2,496,394		\$9,980,381	\$8,440,913	\$18,421,294	\$17,884,994	\$10,258,716	\$6,570,627	\$16,829,342
DSRIP Incentives		\$9,000,000		\$294,181,352	\$173,861,994	\$468,043,346	\$147,197,006	\$77,691,867	\$23,353,110	\$101,044,977
Initiative 1 - DSRIP (GF-L)	\$12,226,000	\$0	\$129,103,000	\$54,991,222	\$37,998,635		\$112,949,000	\$46,270,714	\$23,353,110	\$69,623,824
DSRIP Incentives		\$0		\$54,991,222	\$37,998,635	\$92,989,857	\$112,949,000	\$46,270,714	\$23,353,110	\$69,623,824
Initiative 3 - FCS	\$5,392,000	\$0	\$38,425,000	\$709,616	\$5,358,566	\$6,068,182	\$67,896,000	\$21,820,076	\$18,859,554	\$40,679,630
FCS SE ADMIN		\$0		\$33,569	\$835,598	\$869,168	\$1,771,200	\$1,729,570	\$1,896,178	\$3,625,747
FCS SE SERVICES		\$0		\$155,850	\$1,940,658	\$2,096,508	\$21,428,700	\$8,338,991	\$5,475,006	\$13,813,997
FCS SH ADMIN		\$0		\$182,135	\$668,159	\$850,294	\$3,243,600	\$1,917,678	\$3,508,595	\$5,426,273
FCS SH SERVICES		\$0		\$110,040	\$1,914,151	\$2,024,191	\$41,452,500	\$9,833,837	\$7,979,776	\$17,813,613
Agency Admin		\$0		\$228,021	\$0	\$228,021	\$0	\$0	\$0	\$0

DSHS - ALTSA	SFY17	SFY17	SFY18-SFY19	SFY18	SFY19	SFY18-19	SFY 20-21	SFY 20	SFY 21	SFY 20-21
DSIIS - ALISA	Budget	Expenditures to Date	Budget	Expenditures to Date	Expenditures to Date	Total Expenditures	Budget	Total Expenditures	Expenditures to Date	Total Expenditures
iative 2 - MAC and TSOA	\$3,680,000	\$353,365	\$41,388,000	\$8,649,659	\$17,665,743	\$26,315,402	\$79,799,000	\$25,221,794	\$37,228,693	\$62,450,486
iative 3 - FCS	\$1,221,000	\$45,725	\$2,200,000	\$568,396	\$819,098	\$1,387,494	\$2,525,000	\$597,712	\$427,576	\$1,025,288

DSHS and HCA (Community	SFY17	SFY17	SFY18-SFY19	SFY18	SFY19	SFY18-19	SFY 20-21	SFY 20	SFY 21	SFY 20-21
Behavioral Health)	Budget	Expenditures to Date	Budget	Expenditures to Date*	Expenditures to Date*	Total Expenditures	Budget	Total Expenditures*	Expenditures to Date	Total Expenditures
Initiative 3 - FCS	\$883,000	\$0	\$19,562,000	\$144,433	828,560	\$972,994	\$15,358,000	\$937,426	\$881,005	\$1,818,431

*Administrative staff costs only. FCS admin and service expenditures (TPA costs) are paid from HCA's budget. As of SFY19, CBH merged with HCA. DSRIP - Delivery System Reform Incentive Payment

FCS - Foundational Community Supports

MAC and TSOA - Medicaid Alternative Care and Tailored Supports for Older Adults

Expenditures are reported on a cash basis and include liquidations.

Medicaid Quality Improvement Program Report to Joint Select Committee on Health Care Oversight Quarter 2: April 1–June 30, 2021



1) Background

The Washington State Legislature authorized the Medicaid Quality Improvement Program (MQIP) during the 2020 legislative session to support the Medicaid Transformation Project. MQIP allows Washington State to implement quality improvement programs for people enrolled in Apple Health (Medicaid). Under MQIP, Medicaid managed care organizations (MCOs) are responsible for partnering with participating public hospitals to implement certain activities that:

- Reinforce the delivery of quality health care.
- Support community health.

Through MQIP, MCOs will receive incentive funds to share with participating public hospitals when they meet specific milestones.

2) Implementation status and results

The Association of Washington Public Hospital Districts (AWPHD) and University of Washington Medicine (UW Medicine) are state public hospitals participating under MQIP, in partnership with MCOs. During the second quarter of 2021, AWPHD and UW Medicine continued implementation of projects as outlined below.

AWPHD is working on a project that will:

- Support statewide efforts to prevent opioid dependency.
- Expand access to opioid use disorder treatments.
- Prevent opioid overdose in rural Washington.

UW Medicine is working on an initiative that focuses on care delivery sites, community engagement, and clinical quality. Under this initiative, UW Medicine will improve health care access and outcomes for all patients. Some activities of this initiative include:

- Development and expansion of new and existing clinical interventions to support access and whole-person care.
- Improving processes for data collection, analysis, and patient/provider access.
- Sharing guidelines, tools, clinical practice improvements, and other learnings with clinical providers and community partners outside of UW Medicine.

Health Care Authority (HCA) approved reporting for the second milestone (Milestone 2) on October 1, 2020. Payment for Milestone 2 occurred in December 2020.

The third reporting milestone tied to payment was completed in Q2 of 2021. In addition to providing an implementation plan status report and an updated work plan with additional project detail, the third milestone required AWPHD and UW Medicine to submit baseline performance data on the selected project-specific measures of success. This supports program assessment and continuous improvement in future reporting periods.

Below are a few of the metrics selected by AWPHD and UW for performance measurement:

Breast cancer screening rates for targeted populations.



Medicaid Quality Improvement Program Report to Joint Select Committee on Health Care Oversight Quarter 2: April 1–June 30, 2021

- Change in access to Drug Enforcement Agency (DEA)-waivered providers in participating member facilities.
- Change in rate of opioid prescribing for individual providers.

3) Expenditures

The MQIP payments for Milestone 3 were released in June 2021. Below are the payments details:

MCO earned admin and payments to public hospitals (June 2021)										
Amerigroup	Community Health Plan	Coordinated Care	Molina	United Healthcare	Total					
\$150,000	\$150,000	\$150,000	\$150,000	\$150,000	\$750,000					
\$11,020,096	\$11,020,097	\$11,020,096	\$11,020,097	\$11,020,097	\$55,100,483					
\$2,424,422 \$101,649	\$2,424,421 \$101,649	\$2,424,422 \$101,650	\$2,424,421 \$101,649	\$2,424,420 \$101,649	\$12,122,106 \$508,246					
\$228,953	\$228,954	\$228,952	\$228,954	\$228,955	\$1,144,768 \$69,625,603					
	\$150,000 \$11,020,096 \$2,424,422 \$101,649	Amerigroup	Amerigroup Community Health Plan Coordinated Care \$150,000 \$150,000 \$150,000 \$11,020,096 \$11,020,097 \$11,020,096 \$2,424,422 \$2,424,421 \$2,424,422 \$101,649 \$101,649 \$101,650	Amerigroup Community Health Plan Coordinated Care Molina \$150,000 \$150,000 \$150,000 \$150,000 \$11,020,096 \$11,020,097 \$11,020,096 \$11,020,097 \$2,424,422 \$2,424,421 \$2,424,422 \$2,424,421 \$101,649 \$101,649 \$101,650 \$101,649	Amerigroup Community Health Plan Coordinated Care Molina United Healthcare \$150,000 \$150,000 \$150,000 \$150,000 \$11,020,096 \$11,020,097 \$11,020,096 \$11,020,097 \$2,424,422 \$2,424,421 \$2,424,422 \$2,424,421 \$2,424,420 \$101,649 \$101,649 \$101,650 \$101,649 \$101,649					



Accountable Communities of Health (ACH) Quarterly Activity Report

Reporting period: April 1-June 30, 2021

Report to Joint Select Committee on Health Care Oversight

Introduction

This report reflects statewide and regional ACH activities from April 1 to June 30, 2021. This report shares what ACHs are doing at the community level within and across regions to improve community health in Washington State.

Through their unique role, ACHs connect the health care delivery system and local community organizations. In addition to their MTP activities, ACHs have been coordinating and supporting COVID-19 response. Statewide activities summarized below reflect the most recent quarter: (April 1–June 30, 2021).

Statewide ACH activities

- ACHs are working to support the health and social services sectors on COVID-19 response and recovery. This includes vaccine awareness, testing capacity, telehealth, and many other examples. ACHs work closely with local public health, providers, tribal governments, and the community in these efforts.
- ACHs are working to facilitate and implement community-based care coordination. This includes several ACHs working with Washington State Department of Health (DOH) and local partners to run local CareConnect Hubs, a program for people and families with COVID-19 diagnoses, as well as Pathways HUB models and other projects. ACHs are also working on community information exchange projects to facilitate community-driven solutions and exchanging vital health and social needs information.
- ACHs are approaching their work with an equity lens, receiving and providing trainings on anti-racism and health disparities, working to convene partners to work on equity issues, and investing in organizations and initiatives led by communities of color. ACHs are oriented toward equity as they plan for the future.
- ACHs are actively looking to the future and planning for their role in the health system post-Medicaid Transformation Project (MTP). They are doing this by planning for project sustainability and transition in the MTP extension year and working with their communities on priority areas of focus for the next phase of work.

Individual ACH activities

Better Health Together (BHT)

Serving Adams, Ferry, Lincoln, Pend Oreille, Spokane, and Stevens counties

COVID-19 response

- Care Connect Washington launched in January with eight community-based Care Coordinating Agencies (including CHAS Health, Frontier, Rural Resources, SNAP, Spectrum, YWCA, and Peer Spokane) that employ 11 Community Health Workers (CHWs). The CHWs will provide direct support to individuals in quarantine. So far this year, Care Connect Washington served 734 individuals/families with food, personal protection equipment (PPE), and household assistance.
- DOH, Central Valley School District, and BHT are preparing to launch a COVID-19 Testing pilot program this fall within the Central Valley School District. To quickly identify positive cases, symptomatic students will receive rapid testing administered at schools. Students who test positive will be isolated until the parents



- arrive. If parents choose, the COVID Care Connect Hub will receive a referral and be ready to provide immediate support.
- BHT is working with community partners to get as many people vaccinated as quickly as possible through a
 Vaccine Trusted Messenger campaign. BHT supports an <u>equitable COVID vaccine distribution</u> process that
 removes the barriers many people face accessing the vaccine. This two-pronged approach includes a <u>multi-media campaign</u> highlighting the voices of Black, Indigenous, Latinx, rural, and other impacted
 communities to combat misinformation and increase access to vaccine information.

Health-related social needs

• In January 2021, BHT staff participated in a stakeholder meeting regarding the challenges Black, Indigenous, and People of Color (BIPOC) and other impacted communities face with accessing housing assistance dollars. BHT submitted a proposal to be a housing assistance fund fiscal sponsor, which the City of Spokane accepted in May. Of the \$2 million released to BHT, \$400,000 is available for partner organizations; the remaining \$1.6 million will fund direct assistance to highly impacted communities. BHT is partnering exclusively with organizations led by and serving BIPOC and impacted communities, and specific allocations of the funding will be determined through a community-based participatory budgeting process.

Cascade Pacific Action Alliance (CPAA)

Serving Cowlitz, Grays Harbor, Lewis, Mason, Pacific, Thurston, and Wahkiakum counties

Health equity

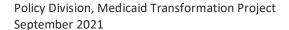
- For the National Minority Health Month in April, CPAA released an open request for proposals (RFP) of up to \$10,000 per applicant to highlight and implement health equity strategies. Seventeen partners were selected, attended a kickoff meeting in June, and have since began implementing the project. A total of \$170,000 has been committed to this initiative.
- As part of its ongoing health equity work, CPAA has ramped up efforts to accelerate vaccine uptake among communities of color across seven counties, which are about 25 percent of the region's 650,000 people.
 This is in addition to its other COVID-19 efforts, such as providing and distributing critical PPE across the region. Local forums are proving vital for this important work.

Care coordination

- Bi-monthly Medications for Opioid Use Disorder (MOUD) provider group meetings were convened to support the publication of research findings on gaps in care for pregnant people in need of treatment.
- A complete quality assessment of all existing partners was undertaken to evaluate consistency and
 performance on agreed quality metrics. Also, CPAA worked with DOH on the 1815 grant with the view of
 aligning the project budget with Outcome Based Payment financing.

Workforce development

• Geography and rural setting along with lack of a critical mass continue to impede Pacific and Wahkiakum counties from attracting and retaining permanent health providers. CPAA has held discussions with public health officials to explore funding a mobile unit to provide mental and behavioral health services in these counties. Services will include screening, treatment, providing prescription and referral services. An RFP will be released, and operator will be picked in quarter 3 (Q3) of 2021. CPAA will leverage a grant from a different funder for this work, with MTP dollars helping to close budgetary gaps as needed.



• CPAA developed and advertised a Peer Professional Development series to support certified peer counselors in the region. It continues to share other partner training opportunities as they become available.

Whole-person care

CPAA invested \$137,250 toward conducting a feasibility study and preliminary financial model to support
an outpatient medication assisted treatment (MAT) facility with an optional pharmacy component. These
funds are to be used to conduct discussions around project details and gather necessary project
information and data; provide a basic new business model and forecast based on findings; develop a Power
Point with feasibility findings and recommendations; and provide recommendations on existing programs,
if any.

Elevate Health

Serving Pierce County

Sustainability

- Using guidance from the HCA, Elevate Health has begun conversations around sustainability with potential
 partners, specifically regarding three pillars of work: Community-Based Care Coordination, community
 information exchange (CIE), and OnePierce Community Resiliency Fund. The goal of workforce
 development is interwoven throughout the region's Community-Based Care Coordination and OnePierce
 activities.
- OnePierce Community Resiliency Fund disbursed community loans using funding that was repaid by borrowers in the first quarter of 2021. The revolving loans are a key part of OnePierce's sustainability strategy.

Health equity

• Elevate Health helped to fund a Community Health Worker through Casteele, Williams, and Associates to help address to social determinants of health (SDOH) needs within Tacoma's Black community. Elevate Health has also contracted with the Korean Women's Association (KWA) for this COVID-19 care coordination work to provide culturally appropriate services to various Asian populations in Pierce County.

Health-related social needs

• OnePierce Community Resiliency Fund made \$2.63 million in bridge loans to six agencies contracted with Pierce County for rental assistance and homeless outreach. These agencies included providers who were contracting with the county for the first time and providers focused on reaching minority populations.

Care coordination

- Elevate Health partnered with DOH as a Regional Care Coordination Hub to provide care coordination services and groceries/rental assistance to clients in need.
- Elevate Health is partnering with MultiCare and SeaMar in a pilot program to integrate the Pathways Hub model of care coordination for the patients of the Mobile Integrated Healthcare Clinic, serving populations with serious mental illness. Eight patients are being served so far.
- To develop a more robust care delivery infrastructure by leveraging data resources, Elevate Health has continued to build a team of subject matter experts to drive project planning, technological architecture, and strategy development for a multi-sector CIE as a legacy asset.

Greater Columbia ACH (GCACH)

Serving Asotin, Benton, Columbia, Franklin, Garfield, Kittitas, Walla Walla, Whitman, and Yakima counties

Whole-person care

• Training for Practice the Pause, GCACH's regional campaign to build community and individual resilience was in full motion during the past quarter. As of this report, 67 trainings to schools, public health agencies, community-based organizations (CBOs), behavioral health agencies, parent groups, case workers, and counselors had been conducted. Since the training, school districts and community organizations have worked to spread the message and train teams and staff. Over 136,000 students in 58 school districts received printed toolkits, made possible from a grant from Cambia Health Solutions.

Workforce development

Applications for the CHW Internship program were received on April 16, and 11 organizations were
awarded an opportunity to employ a CHW in their organization for an 18-month period, starting in July
2021. Primary care, behavioral health, CBOs, and mental health agencies will participate in the 18-month
program. A training for supervisors was held on June 22, conducted by the Northwest Primary Care
Association.

Health-related social needs

- GCACH awarded \$1.4 million to four philanthropies in April to address the SDOH as determined by Local Health Improvement Networks (LHIN) in the GCACH service area. Each philanthropy conducted a grant process to allocate funding for the LHIN region. Emotional and mental health, housing, access to care, transportation, education, food insecurity, and education were commonly cited as priority SDOH needs.
- GCACH received 316 cell phones from the HCA, which were passed through to Foundational Community Supports (FCS) providers in the region. These phones then went directly to clients seeking housing and employment assistance.

Sustainability planning

• Health Management Associates (HMA) was contracted in December 2020 to guide GCACH in developing a business plan to include a marketing, management, operations, and financial plan. GCACH took steps to finalize a menu of services that will provide sustainability for the future. This menu will be reviewed in August, and a roadmap for GCACH's future is the subject of a Board retreat in September.

Practice transformation

• GCACH continued providing virtual practice transformation navigation services to 80 contracted sites. The 80 sites are in various stages of practice transformation. All sites are showing process improvements, especially in follow-up care from the emergency department and hospitalizations. One of the requirements in the practice transformation program is to develop systematic coordination of care across the medical neighborhood. Cohort 1 achieved of 81.8 percent of follow-up within 72 hours of discharge from the hospital.

HealthierHere

Serving King County

Whole person care

• The Clinical Integration Assessment Work Group (CIAWG), consisting of HealthierHere, HCA, all five managed care organizations (MCOs), and two other ACHs, are working to promote and implement standardized bi-directional integration assessment statewide. Following a review of seven tools and/or frameworks, the CIAWG recommended the state adopt the Continuum-Based Framework for Behavioral Health Integration into Primary Care and the Continuum-Based Framework for General Health Integration into Behavioral Health, a complementary set of tools not currently used in the state. To help inform and advance the adoption of these new tools, HCA contracted with HealthierHere to conduct a field test in March 2021, with six pilot partners representing diverse perspectives and organizational types. The group has now entered Phase II of implementation planning and hopes to implement a standardized tool across the state in 2022. Once implemented, this will allow the state to measure integration progress at the provider level, better understand gaps and challenges within regions of the state and/or certain provider types, and ultimately report on the impact of integration on client outcomes.

Health equity

• In partnership, HealthierHere and Public Health Seattle & King County (PHSKC) were awarded a \$3.8 million grant over two years, called "Advancing Health Literacy to Enhance Equitable Community Responses to COVID-19" through the Federal Office of Minority Health. The initiative hopes to identify and implement best practices for improving health literacy to COVID-19 vaccination and other mitigation practices among underserved populations and tackle health disparities surrounding COVID-19 vaccination, testing, and treatment. HealthierHere will work with PHSKC and their Community Partner Network of over 120 CBOs to build on existing efforts. The project will support community-driven development and dissemination of information to keep people safe and healthy. A key product will be a regional Health Literacy and Sustainability Plan.

COVID-19 response

• HealthierHere has been partnering with local providers (clinical, community, and tribal) as well as PHSKC, to ensure equitable access to vaccine information and vaccine administration. To better coordinate vaccination efforts across the region, HealthierHere convened a Community and Clinical Vaccination Cohort to provide opportunity for CBOs and clinical partners to come together and learn what other organizations are working on at this stage in the vaccination campaign and what strategies are working best for various communities. It serves as an opportunity to come together in thought partnership around what some of the remaining gaps are (as many communities are still experiencing disparities in vaccination rates) and to share strategies about effective ways to reach those communities.



North Central ACH (NCACH)

Serving Chelan, Douglas, Grant, and Okanogan counties

Whole-person care

- NCACH has been working with emergency management system (EMS) partners over the last few years to
 partner with health care providers, public health, law enforcement, and other service agencies to deliver a
 unique community-centered care delivery model called Community Paramedicine. Produced by Digital
 Media Northwest, this short documentary showcases NCACH's EMS partners and the great work they're
 doing to reimagine and transform emergency medicine as an integral part of whole-person health. Watch
 the documentary.
- With support from Beacon Health Options and the North Central ACH, two naloxone (commonly distributed as Narcan®) vending machines will be funded and placed in Chelan and Grant counties starting summer 2021. The goal is to reduce opioid overdose deaths in the region. Learn more on the North Central ACH website.

North Sound ACH (NSACH)

Serving Island, San Juan, Skagit, Snohomish, and Whatcom counties

Community engagement

- Continued meetings with partners advancing Tribal and Equity Learning partner sessions that began almost three years ago. These sessions included national speakers paired with regional and local partner and tribal perspectives.
- Supported several partner sessions, including the Regional Opioid Convening, leadership of the Oral Health
 Local Impact Network, monthly meetings of young indigenous leaders (Indigenous Futurities Alliance) and
 monthly meetings of people of color who work with partner organizations. This provides an opportunity
 for continual learning of the twin pandemics of COVID-19 and racism, with opportunities to foster
 community learning, healing, and action.
- Hosted an open meeting that acknowledged the past of Indian Boarding schools, and began a process of healing, led by Solana Booth with Advocates of Sacred.

COVID-19 response

- Continued support for COVID-19 care coordination across the five counties, leveraging both MTP and DOH funding to support local public health and CBOs.
- Partnered with organizations who are trusted messengers, community health workers and promotors, acting as interpreters, navigators, and advocates for community members to access vaccine and testing sites.
- Partnering with Kaiser Permanente and Medical Teams International to expand access to communities with lower rates of vaccine rates.

Care coordination

At the request of five local health jurisdictions (LHJs), NSACH continued a contract with DOH to expand
care coordination efforts to include strategies for people who test positive for COVID-19. With a strong
history of collaboration among the LHJs, NSACH continues to advocate for more direct regional control over
allocated funds.

Sustainability

- NSACH continues to work with national partners around federal recovery strategies, using targeted universalism.
- NSACH is preparing for sixth year activities and renewing partner agreements post-MTP.

Olympic Community of Health

Serving Clallam, Jefferson, and Kitsap counties

Health-related social needs

Olympic Community of Health released an inventory of local products and opportunities for collaboration
around the determinants of health. The <u>comprehensive tool</u> intends to build situational awareness, provide
creative examples to inspire future projects and collaboration, and visually display current outreach and
gaps.

Care coordination

• In June, Olympic Community of Health hosted a <u>partner convening around community-based care coordination</u>. With care coordination, costs are reduced across systems and the savings can be reinvested in preventative programs or other services. This convening was an opportunity to discuss different ways to effectively connect, communicate, and coordinate among clinical and community-based agencies, ultimately fostering a region of healthy people and thriving communities. One community shared that their care coordination work has led to a 90 percent decrease in 911 calls for eight high-utilizers.

Whole-person care

- Olympic Community of Health partnered with <u>Kitsap Strong</u> to host a Train-the-Trainer series for Building Resilience and NEAR Sciences. Eighteen participants from across the region participated in this four-day training and will collaborate in a community of practice throughout the summer. Many of the participants are already planning local training sessions to bring and share the concepts across the region.
- With funding from Cambia Health Solutions, Olympic Community of Health is tackling stigma of substance use addiction across the three-county region. Staff conducted focus groups, a region-wide survey, and an analysis of available data and research on the topic. The Board of Directors will make decisions soon on what steps to take to address this important topic.

Sustainability

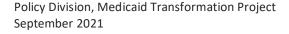
• The Board of Directors continues to plan for the post-MTP future state of the organization. The Board voted on a set of four focus areas that will be top priority: long-term, affordable, quality housing; access to the full spectrum of care; reduced substance misuse and abuse; and individual needs are met timely, easily, and compassionately. The Board will finalize a five-year strategic plan for the future state in September.

SWACH

Serving Clark, Klickitat, and Skamania counties

Whole-person care

• The Clark County Opioid Taskforce (CCOT) focused on awareness and integration of existing services, such as the Recovery Helpline, Job Supports, and Homeless Support services.



• Motivational Interviewing for Mental Health Training was held for all Trueblood Project partners in the region and across the state for other Phase 1 Trueblood partners. This training was available for legal, law enforcement, clinical, and community serving stakeholders.

Health equity

- SWACH staff continued to work on developing Equity Growth Plan priorities based on organizational equity assessment.
- SWACH staff led a collaborative process with community partners in the development and submission of a \$1 million Health Resources and Services Administration (HRSA) grant focused on local community-based workforce to increase COVID-19 vaccine access.

COVID-19 response

- Successful handoff from DOH and integration in to HealthConnect operations of Household Assistance Resources (HAR) payment workflow, which has significantly reduced payment wait times for COVID-19-positive households.
- Collaboration with the National Association for the Advancement of Colored People (NAACP), League of United Latin American Citizens (LULAC), Pacific Islander Community Association of Washington (PICA), Odyssey World International, PeaceHealth, Warehouse 23, and other community partners to support COVID-19 response and community need, including food kit distribution and program referrals.

Care coordination

- SWACH is working on detailed and partner-driven implementation of the HealthConnect Hub program.
 Activities for the quarter included integrated partner supports, development of forms and technological infrastructure, integration of community health records, piloting an integrated program model between Care Connect and Pathways, and conducting outreach to facilitate referrals to new and vital community agencies and providers.
- SWACH acquired Litmos, a learning management system for tracking and accountability to support the HealthConnect community-based workforce around training, documentation, and shared learning requirements.
- Hepatitis C Cures Program—the cross-sector peer support program to improve Hepatitis (Hep) C outcomes—has supported more than 150 Hep C patients through treatment to test of cure. The program has expanded to two SeaMar clinics and multiple Hep C clinical providers, expanded peer support through Community Voices are Born (CVAB) peer recruitment and training, and is partnering with Molina for member support and program sustainability.