

Model Toxics Control Accounts

Biennial Report

2013 - 2015 Biennium

December 2015 Publication No. 15-09-340

Publication and Contact Information

This report is available on the Department of Ecology's website at <u>https://fortress.wa.gov/ecy/publications/SummaryPages/1509340.html</u>

For more information contact:

Toxics Cleanup Program P.O. Box 47600 Olympia, WA 98504-7600

Phone: 360-407-7170

Washington State Department of Ecology <u>www.ecy.wa.gov</u>

- o Headquarters, Olympia 360-407-6000
- o Northwest Regional Office, Bellevue 425-649-7000
- Southwest Regional Office, Olympia 360-407-6300
- o Central Regional Office, Yakima 509-575-2490
- o Eastern Regional Office, Spokane 509-329-3400

To request materials in a format for the visually impaired, please call the Department of Ecology's Toxics Cleanup Program at 360-407-7170. Persons with impaired hearing may call Washington Relay Service at 711. Persons with speech disability may call TTY at 877-833-6341.

Model Toxics Control Accounts Biennial Report

2013 - 2015 Biennium

Toxics Cleanup Program Washington State Department of Ecology Olympia, Washington This page left intentionally blank.

Table of Contents

List of Figures, Tables, and Photos	iv
Acknowledgments	. vii
Acronyms	viii
Summary	1
MTCA Accounts	2
MTCA Cleanups: Toxics Control Accounts and Other State Funding	3
Hazardous Sites List (HSL)	4
Streamlining the Cleanup Process	4
Chapter 1: Introduction	5
Ecology's mission and why it matters.	5
What is the Model Toxics Control Act?	5
What is the purpose of this report?	6
How does the MTCA Biennial Report relate to the MTCA Ten-Year Financing and Cleanup Settlement Account reports?	7
Where can I find these reports online?	8
Chapter 2: MTCA Accounts	9
What are the purposes of the MTCA Accounts?	9
Where does the revenue come from?	. 10
How can the MTCA Accounts be used?	. 12
Who determines how the MTCA Accounts are spent each biennium?	. 14
Chapter 3: Overview of the MTCA Site Cleanup Process	. 25
What is a hazardous waste site?	. 26
What is the Integrated Site Information System (ISIS)?	. 26
How does a site get placed on the Confirmed and Suspected Contamination Sites List?	. 26
How does a site get added to or removed from the Hazardous Sites List?	. 27
How many confirmed or suspected cleanup sites has Ecology identified in Washington?	. 28
What law governs cleanups of hazardous waste sites?	. 31
Which agency is responsible for implementing and enforcing the law?	. 32
Who pays for cleanups of hazardous waste sites?	. 32

Who is liable for clear	ups of hazardous waste sites?	?
What is the nature and	scope of a person's liability?	
What must a liable pe	rson do to resolve their liability	?
	•	e persons to share in the cost of a 34
What processes are u	sed to perform hazardous was	ste site cleanups?
What are the steps in	the cleanup process?	
Are grants available for	or local citizen groups affected	by contamination? 38
How can the public sta	ay informed about cleanups?	
Where can I learn mo	e about Ecology's cleanup wo	ork? 40
Chapter 4: Hazardous	Sites List	
What information did I	Ecology use to prepare this se	ction of the biennial report? 41
What is the Hazardou	s Sites List?	
How many sites are c	urrently on the Hazardous Site	s List? 42
What are the hazard w	vaste rankings for sites on the	Hazardous Sites List? 42
•••	-	aking cleanup or grant funding 43
Where are sites on the	Hazardous Sites List located	?
What types of sites ar	e included on the Hazardous S	Sites List?47
When have sites beer	added to the Hazardous Sites	s List?48
Chapter 5: State Fundi	ng of MTCA Site Cleanups	
What information did I	Ecology use to prepare this see	ction of the Biennial Report? 50
What types of state ex	penditures are made on reme	dial actions?50
	I in the 2013-2015 biennium to	o conduct remedial actions at
	e direct site-specific cleanup in vere used to fund actions at hi	nvestments made during the ghly-ranked sites?53
What types of remedia	al actions were started and/or o	completed in 2013-2015? 54
	y spend in the various project	phases of remedial actions in56
	•	ded to local governments during58
	•	d to local governments during the59

What Integrated Planning Grants were provided to local governments during the 2013-2015 biennium?
What Public Participation Grants were provided during the 2013-2015 biennium?62
Why were no grants awarded for Area-wide Groundwater or Safe Drinking Water Action projects during the 2013-2015 biennium?62
What direct investments were made at sites where Ecology conducted or contracted for remedial actions?
How does site cost recovery from potentially liable parties and voluntary cleanup customers work?
How much was cost recovered in the 2013-2015 biennium?
Chapter 6: Streamlining the Cleanup Process67
What is Ecology doing to speed up cleanups?67
Model Remedies
Integrated Planning Grants (IPGs)68
Lean Process
Tools and Policies
Conclusion71
Appendix A: Summary of Appendices A-1
Remedial Action Grants and Loans (Appendices C, D, and G)A-1
What types of remedial action grants or loans are available?A-1
Ecology Conducted and/or Contracted Site Work Expenditures (Appendix E)A-3
Public Participation Grants (Appendix F)A-3
Appendix B: MTCA Biennial Reporting Requirements (RCW 70.105D.030(6)) B-1
Appendix C: Remedial Action Grants (RAG) Financial Table
Appendix D: Integrated Planning Grants (IPG) Financial Table
Appendix E: Ecology-Conducted and/or Contracted Site Work Financial TableE-1
Appendix F: Public Participation Grants (PPG) Financial TableF-1
Appendix G: Site Hazard Assessment (SHA) Grants Financial Table
Appendix H: Hazardous Sites List (HSL) Information as of June 30, 2015

List of Figures, Tables, and Photos

Figure 1: Primary sources of revenue during the 2013-2015 Biennium Figure 2: Relation of Ecology's ISIS database to the CSCSL, HSL, and No Further	11
Action lists.	28
Figure 3: Status of cleanup sites in Washington as of June 30, 2015.	
Figure 4: Progression of site status since the mid-1990s	
Figure 5: Independent (VCP = Voluntary Cleanup Program) vs. Ecology-supervised	
cleanups	
Figure 6: Steps in the cleanup process	
Figure 7: Location of ranked sites on Hazardous Sites List (July 2013-June 2015). Se	e
Appendix H for details.	
Figure 8: Close-up view of Figure 7: Ranked sites on Hazardous Sites List along Puge	
Sound (July 2013-June 2015). See Appendix H for details.	45
Figure 9: Hazardous sites by county	
Figure 10: Hazardous sites by industrial facility or activity	47
Figure 11: Additions to the Hazardous Sites List by year	
Figure 12: Expenditures at Remedial Action Grants and Loans sites (July 2013 to Jun	е
2015). See Appendix C for details	58
Figure 13: Close-up view of Figure 12. Distribution of Remedial Action Grants and	
Loans Expenditures at sites along Puget Sound (July 2013 to June 2015). See	
Appendix C for details.	
Figure 14: Expenditures at Integrated Planning Grant sites (July 2013 to June 2015).	
See Appendix D for details, including award biennium and grant descriptions	
map identifies only those investments unique to counties. For a breakdown of all	e
Ecology-conducted or contracted work that includes statewide cleanup efforts, see	
Appendix E.	64
Table 1: Revenue Deposits, 2013-2015 Biennium	12
Table 2: MTCA Accounts operating expenditures by Ecology	
Table 3: MTCA Accounts capital expenditures by Ecology	
Table 4: MTCA Accounts expenditures by other state agencies	
Table 5: Distribution of Hazard Waste Ranking (WARM) scores by site status	
Table 6: Direct cleanup investments for the 2013-2015 Biennium	
Table 7: Direct site-specific cleanup investments by site rank	53

Table 8: Total Remedial Action expenditures55Table 9: Summary of expenditures for major project phases57Table 10: 2013-2015 STCA cost recovery and Voluntary Cleanup revenue65Table 11: 2013-2015 Formal site cost recovery, 25 highest dollar amounts invoiced66

 This page left intentionally blank.

Acknowledgments

I am pleased to present the Department of Ecology's *Model Toxics Control Accounts Biennial Report: 2013-2015 Biennium* to the Washington Legislature. The report details how Ecology's programs manage the MTCA Accounts and use them to clean up, restore, and protect Washington State's environment. I am fortunate to serve as Program Manager of Ecology's Toxics Cleanup Program and to work with the talented, dedicated staff who perform this complex work. I want to salute the key contributors to the Toxics Cleanup Program and others who work hard to make cleanups happen in Washington State every day. These people include the many public and private persons and companies that do site cleanups, Ecology cleanup project managers who oversee site cleanups, and staff who support them. I would also like to specifically thank the staff listed below who helped produce this report.

Jim Pendowski, Manager Toxics Cleanup Program

Program Discussion; Review; Data Compilation & Analysis

- Simon Adams
- Matthew Alexander
- Wayne Allenton
- Lars Andreassen
- Alan Bogner
- Michael Feldcamp
- Dawne Gardiska
- Jodi Gearon
- Mark Gordon
- Jeff Johnston
- Dan Koroma
- Pete Kmet
- Lydia Lindwall
- My-Hanh Mai
- Dawn Merryman
- Seth Preston
- Rebecca Pittman
- Joanna Richards
- Angie Wirkkala
- Melani Zimmer-Fallon

Integrated Site Information System (ISIS) Coordinators

- Jean Rakestraw Statewide Coordinator
- Frosti Smith— Central Region Coordinator
- Patti Carter & Miriam Robbins— Eastern Region Coordinators
- Gina Casteel & Lisa Sweitzer— Headquarters Coordinators
- Donna Musa & Sonia Fernandez— Northwest Coordinators
- Kim Cross & Kelly Fox— Southwest Coordinators

Report Production

- Arianne Fernandez, Photos
- Hugo Froyland, Maps
- Chuck Gruenenfelder, Photos
- Elaine Heim, Report Lead & Editor
- Andy Kallus, Photos

Acronyms

AFRS	Agency Financial Reporting System
BTEX	Benzene, toluene, ethylbenzene, and total xylenes
САР	Cleanup Action Plan
CC	Construction complete
CLARC	Cleanup Levels and Risk Calculations
COC	Contaminants of concern
сРАН	Carcinogenic polycyclic aromatic hydrocarbon
CSA	Cleanup Settlement Account
CSCSL	Confirmed and Suspected Contamination Site List
CSID	Cleanup Site ID: A unique identifier for the Integrated Site Information System (ISIS) database.
CWU	Central Washington University
DNR	Department of Natural Resources
DOC	Department of Corrections
DOR	Department of Revenue
EIS	Environmental Impact Statement
ELSA	Environmental Legacy Stewardship Account
EPA	United States Environmental Protection Agency
FS	Feasibility Study
FSID	Facility Site ID: A unique identifier for the Facility Site database.
FUDS	Formerly-Used Defense Site
GF	General Fund
GIS	Geographic Information Systems
GW	Groundwater
HSL	Hazardous Sites List
HST	Hazardous Substance Tax
HWTR	Hazardous Waste and Toxics Reduction Program
II	Initial Investigation
IPG	Integrated Planning Grant
ISIS	Integrated Site Information System database
LD	Legislative District
LLC	Limited liability company

LTCA	Local Toxics Control Account
LUST	Leaking underground storage tank
MTCA	Model Toxics Control Act
NFA	Formal No Further Action (when written documentation is provided)
NPL	National Priorities List (EPA – Federal Government)
NRDA	Natural Resource Damage Assessment
O&M	Operation and maintenance
OFM	Office of Financial Management
PAHs	Polycyclic aromatic hydrocarbons
PCBs	Polychlorinated biphenyls
PCE	Tetrachloroethylene
PLP	Potentially liable person or party
PPG	Public Participation Grant
PSI	Puget Sound Initiative
PUD	Public Utility District
RAG	Remedial Action Grant
RCW	Revised Code of Washington
RI	Remedial Investigation
SBCA	State Building Construction Account
SD	School District
SEA	Shorelands and Environmental Assistance Program
SEPA	State Environmental Policy Act
SHA	Site Hazard Assessment
SMS	Sediment Management Standards rule
STCA	State Toxics Control Account
ТСР	Toxics Cleanup Program
TOD	Total oxygen demand
TPH	Total petroleum hydrocarbons
VCP	Voluntary Cleanup Program
VOC	Volatile organic compound
W2R	Waste 2 Resources Program
WAC	Washington Administrative Code
WARM	Washington Ranking Method
WQ	Water Quality Program

This page left intentionally blank.

Summary

In 1988, Washington voters passed Initiative 97, the Model Toxics Control Act (MTCA). The act cites its main purpose as raising "sufficient funds to clean up all hazardous waste sites and to prevent the creation of future hazards due to improper disposal of toxic wastes into the state's lands and waters." It also granted Ecology authority to develop rules and oversee the cleanups done by public and private entities throughout the state. To do this work, voters authorized a tax on hazardous materials, including petroleum products, pesticides, and some chemicals. MTCA dedicated the funding raised by the tax to a broad range of toxic pollution prevention; hazardous and solid waste management; water and environmental health protection and monitoring; and toxic cleanup purposes.

MTCA has a powerful impact on our state. Since the law became effective in 1989, more than 6,344 toxic sites have been cleaned up under the law, either with MTCA funds paying for stateled cleanups or with Ecology oversight of privately-funded cleanups. That averages 244 completed cleanups per year, or 1 completed cleanup project every 1.5 days. Ecology continues to take steps and implement tools that will streamline the cleanup process even further.

While this progress is significant, much work remains to be completed. There are still more than 5,700 sites that require further investigation and cleanup. Washington State or site owners are currently performing cleanup efforts at nearly 4,000 sites. There are roughly 1,800 sites where investigations and cleanups have not been started, while the universe of sites continues to expand with 200 to 300 new sites reported to Ecology each year.

In 2013, the Washington State Legislature made significant changes to MTCA. Among those changes, Ecology is now required to provide the Legislature and public a biennial report (every two years) of the Department's activities supported by appropriations from the State Toxics Control Account (STCA), Local Toxics Control Account (LTCA) and the Environmental Legacy Stewardship Account (ELSA) (RCW 70.105D.030(6)). The report must include information on:

- The name, location, hazardous waste ranking, and a short description of each site on the hazardous sites list, and the date the site was placed on the Hazardous Sites List (HSL) list;
- The amount of money from the STCA, LTCA, and ELSA used to conduct remedial actions at the site and the amount of that money recovered from potentially liable persons; and

1

• The actual or estimated start and end dates, and the actual or estimated expenditures of funds authorized under the statute for key project phases including emergency or interim actions; remedial investigations; feasibility study and selection of a remedy; engineering design and construction of the selected remedy and operation and maintenance or monitoring; and the final completion date.

MTCA Accounts

- <u>STCA Revenues</u>. A net total of \$118.0 million was deposited in the STCA during the 2013-2015 biennium. This included revenues from the Hazardous Substance Tax (\$171.5 million), fund transfers (-\$50.8 million), cost recovery (\$11.2 million), fines and penalties (\$0.4 million) and miscellaneous revenues (\$0.3 million). The Department of Revenue approved \$14.7 million in tax credits.
- <u>STCA Expenditures (Ecology)</u>. During the 2013-2015 biennium, Ecology's STCA funds were distributed among ten Ecology programs. Total 2013-2015 biennium STCA expenditures were \$121.6 million (operating funds) and \$43.8 million (capital funds).
- <u>STCA Expenditures (Other State Agencies)</u>. During the 2013-2015 biennium, the Legislature appropriated operating and capital funds from the STCA to 11 other state agencies. Operating funds totaling \$12.4 million were expended by the Departments of Agriculture, Revenue, Natural Resources, and Health; Puget Sound Partnership; University of Washington; State Conservation Commission; and Washington State Patrol. Capital funds totaling \$8.4 million were expended by the University of Washington—Tacoma; Department of Enterprise Services; and Recreation and Conservation Funding Board.
- <u>LTCA Revenues</u>. A net total of \$77.1 million was deposited in the LTCA during the 2013-2015 biennium. This included revenues from the Hazardous Substance Tax (\$134.8 million), miscellaneous revenues (\$0.9 million) and fund transfers (-\$47.0 million). The Department of Revenue approved \$11.6 million in tax credits.
- <u>LTCA Expenditures (Ecology)</u>. During the 2013-2015 biennium, Ecology's LTCA funds were distributed among six Ecology programs and primarily used to support grant programs. Total 2013-2015 biennium LTCA expenditures were \$3.7 million (operating funds) and \$126.3 million (capital funds).
- <u>LTCA Expenditures (Other State Agencies)</u>. During the 2013-2015 biennium, the Legislature appropriated capital funds from the LTCA to one other state agency. Capital funds of \$0.3 million were expended by the Department of Commerce.

2

- <u>ELSA Revenues.</u> A net total of \$140.9 million was deposited into ELSA during the 2013-15 biennium. This included the Hazardous Substance Tax (\$62.9 million) and fund transfers (\$78.0 million).
- <u>ELSA Expenditures (Ecology)</u>. During the 2013-15 biennium, Ecology's ELSA funds were distributed among ten Ecology programs. Total 2013-15 biennium ELSA expenditures were \$40.1 million (operating funds) and \$65.2 million (capital funds).
- <u>ELSA Expenditures (Other State Agencies).</u> During the 2013-2015 biennium, the Legislature appropriated operating and capital funds from the ELSA to three other state agencies. Operating funds totaling \$4.4 million were expended by the Departments of Corrections, Fish & Wildlife, and Natural Resources. Capital funds totaling \$4.7 million were expended by the Department of Natural Resources and Department of Commerce.
- MTCA Toxics Control Accounts are discussed in greater detail in Chapter 2 and supplemented by Appendix E.

MTCA Cleanups: Toxics Control Accounts and Other State Funding

- Ecology made \$138.0 million in direct cleanup investments (state contracts, grants and loans) during the 2013-2015 biennium.
- Approximately 67% of the funds were expended on cleanup actions (\$92.5 million) and 33% on investigations and related activities (\$45.5 million).
- About 67% of Ecology's direct site-specific cleanup investments (state contracts, grants and loans) were made at highly-ranked sites (Federal Superfund and #1 or #2 ranked sites).
- MTCA cleanups and grant expenditures are discussed in greater detail in Chapters 1, 3, and 5, and supplemented by Appendices B, C, D, E, F, and G.

Hazardous Sites List (HSL)

- As of June 30, 2015, there were 12,065 sites in Ecology's Integrated Site Information System (ISIS) database. Over half of these have been cleaned up since the inception of Ecology's cleanup program.
- As of that same date, there were 1,824 sites on the Hazardous Sites List (HSL). The HSL is a subset of the 5,721 sites on Ecology's Confirmed and Suspected Contaminated Sites List (CSCSL) that have cleanup actions yet to be completed. A majority of sites are located along the I-5 corridor. Not all sites are ranked since many are cleaned up voluntarily as part of land transactions.
- These lists continue to expand as new sites are reported. Since the year 2000, between 200 and 300 new contaminated sites have been reported to Ecology each year.
- A wide range of commercial and industrial facilities or activities are responsible for the contamination problems at cleanup sites. More than half of the sites on the HSL are associated with releases from gasoline stations and/or petroleum storage or refining facilities.
- The Hazardous Sites List is discussed briefly in Chapter 3 and in greater detail in Chapter 4, and supplemented by Appendix H.

Streamlining the Cleanup Process

Ecology has developed tools and policies that help accelerate the pace of cleanups, such as model remedies for sites impacted by the Asarco smelter emissions and sites with petroleum-contaminated soil. Other tools, such as technical guidance, trainings, and project management standards, are designed to not only help accelerate cleanups, but help speed the flow of MTCA funds for site work.

These efforts are making a difference. Ecology is continuing to streamline the cleanup process, characterize sites in a timely manner, and make faster decisions. The end result will have long-term value and measurable benefits that stretch far into Washington's future: fewer hazardous waste sites in our neighborhoods, more contaminants removed from our environment, and more land put back into productive use.

See Chapter 6 for more details about Ecology's work to streamline cleanups.

Chapter 1: Introduction

Ecology's mission and why it matters.

The mission of the Department of Ecology (Ecology) is to protect, preserve, and enhance Washington's environment, and to promote the wise management of our air, land, and water for the benefit of current and future generations.

Ecology's Toxics Cleanup Program (TCP) sharpens that focus even further. TCP's mission is to protect human health and the environment by preventing and cleaning up pollution, and supporting sustainable communities and natural resources for the benefit of current and future generations.

The health of Washington's communities and economy relies on clean water, soil, and air unpolluted by toxic waste. Ecology's staff and programs work to make that vision a reality today and ensure it for the future.

What is the Model Toxics Control Act?

The Model Toxics Control Act (MTCA) is one of Washington's principal environmental laws that helps protect the health of our residents and environment. Among other things, MTCA provides funding that facilitates Ecology's work to prevent, evaluate, and clean up contamination in our communities. The law evolved more than 25 years ago from a citizens' initiative. Voters

passed Initiative 97 in the November 1988 general election, and the law became effective on March 1, 1989.

The chief purpose of MTCA is to raise "sufficient funds to clean up all hazardous waste sites and to prevent the creation of future hazards due to improper disposal of toxic wastes into the state's lands and waters." But MTCA also grants Ecology authority to develop rules and oversee the cleanups done by public and private entities throughout the state. To do this work, voters authorized a tax on hazardous materials, including petroleum products, pesticides, and many other chemicals. The law also dedicated the funding raised by the



Photo 1: Petroleum-contaminated soil and groundwater are removed as part of an upland interim action at the former Kimberly-Clark Worldwide pulp and paper mill, Everett waterfront, March 2014. Photo credit: Department of Ecology.

tax to a broad range of toxic pollution prevention; hazardous and solid waste management; water and environmental health protection and monitoring; and toxic cleanup purposes.

MTCA has a powerful impact on our state. Since voters passed the initiative in 1988, more than 6,344 toxic sites have been cleaned up under the law, either with MTCA funds paying for stateled cleanups or with Ecology oversight of privately-funded cleanups. That total averages 244 completed cleanups per year, or 1 completed cleanup project every 1.5 days.

Since its inception, MTCA has been amended 26 times to refine the initiative and make it more effective. In the most recent change in 2013, the Legislature changed MTCA to:

- (1) Facilitate the cleanup and redevelopment of brownfield properties;
- (2) Increase the emphasis on the development and use of model remedies for lower-risk sites;
- (3) Create the Environmental Legacy and Stewardship Account (ELSA);
- (4) Change the distribution of tax revenue among the existing MTCA accounts and ELSA, and uses of those accounts;
- (5) Establish a grant program to address stormwater impacts from existing development; and
- (6) Expand Ecology's reporting requirements.

What is the purpose of this report?

The *MTCA Biennial Report (2013-2015 Biennium)* presents information on hazardous wastes sites and MTCA expenditures between July 1, 2013, and June 30, 2015.

This report is intended to fulfill the requirements in <u>RCW 70.105D.030(6)</u>, which directs Ecology to provide the Legislature and public a report of the Department's activities supported by appropriations from three accounts: the State Toxics Control Account (STCA), the Local Toxics Control Account (STCA), and the Environmental Legacy Stewardship Account (ELSA).

Specifically, this report includes:

- The name; location; hazardous waste ranking (also known as the Washington Ranking Method or WARM); a short description of each site on the Hazardous Sites List (HSL); and the date each site was placed on the list; and
- For sites with state contracts, grants, loans, or direct investments by the state:
 - The amount of money from STCA, LTCA, and ELSA used to conduct remedial actions at the site, and the amount of that money recovered from potentially liable persons; and

- The actual or estimated start and end dates, and the actual or estimated expenditures of funds authorized under the statute for key project phases that include:
 - Emergency or interim actions;
 - Remedial investigations, feasibility study, and selection of a remedy;
 - Engineering design and construction of the selected remedy;
 - Operation and maintenance or monitoring of the constructed remedy; and
 - The final completion date.

As required by the statute, the focus of this report is on those sites being cleaned up using public funds from the three MTCA accounts, either through grants to local government or direct contracted cleanup by Ecology. This report also addresses the status of the 1,800-plus sites on Ecology's Hazardous Sites List, which is a subset of the known 5,700-plus sites still remaining on Ecology's Confirmed and Suspected Contaminated Sites List. It should be noted that there are many other cleanups occurring in Washington State not funded by these accounts, including privately-funded cleanups, cleanups being conducted by the federal government at the Hanford Site, and at the many military facilities in the state. Ecology also conducts cleanups using funds appropriated from the Cleanup Settlement Account (CSA), such as the cleanup of area-wide arsenic-contaminated soils from the former Asarco smelters in Tacoma and Everett. Cleanups conducted with funds from the CSA are the subject of a separate report required by RCW 70.105D.130(7).

How does the MTCA Biennial Report relate to the MTCA Ten-Year Financing and Cleanup Settlement Account reports?

The **MTCA Biennial Report** is produced by TCP in December of each odd-numbered year. It describes Ecology's activities that are supported by appropriations from STCA, LTCA, and ELSA during the most recent biennium (e.g., July 1, 2013, through June 30, 2015). *RCW 70.105D.030(6)*.

The **MTCA Ten-Year Financing Report** is produced by TCP in September of each evennumbered year, in cooperation with local governments that have cleanup responsibilities. The report identifies long-term remedial action estimated costs, and projects future needs for remedial actions that are eligible for funding from STCA, LTCA, and ELSA. *RCW 70.105D.030(3) and (5)*.

The **Cleanup Settlement Account Report** is produced by TCP each year in October. The Cleanup Settlement Account (CSA) holds funds from legal settlements or court orders that resolved liability for cleanup or natural resource damages, and links those funds to specific site or restoration efforts. The report describes work accomplished during the previous fiscal year

(July 1 through June 30) and includes the Asarco bankruptcy settlement projects such as mine cleanups, the Everett Smelter, and the Tacoma Smelter Plume. *RCW* 70.105D.130(7).

Where can I find these reports online?

Ecology's **MTCA Biennial Reports** (2013 and 2015) and **Annual Reports** (1986-2012) may be found at:

• <u>http://www.ecy.wa.gov/programs/tcp/MTCA_AnnualReport/annualRpt.html</u>

Ecology's MTCA Ten-Year Financing Reports may be found at:

- 2008: <u>https://fortress.wa.gov/ecy/publications/summarypages/0801044.html</u>
- 2010: <u>https://fortress.wa.gov/ecy/publications/summarypages/1109045.html</u>
- 2012: <u>https://fortress.wa.gov/ecy/publications/SummaryPages/1309045.html</u>
- 2014: <u>https://fortress.wa.gov/ecy/publications/SummaryPages/1409055.html</u>

Ecology's Cleanup Settlement Account Reports may be found at:

- FY2012: <u>https://fortress.wa.gov/ecy/publications/SummaryPages/1409082.html</u>
- FY2013: <u>https://fortress.wa.gov/ecy/publications/SummaryPages/1409083.html</u>
- FY2015: <u>https://fortress.wa.gov/ecy/publications/SummaryPages/1509172.html</u>

Chapter 2: MTCA Accounts

In 1970, Governor Dan Evans called a special session of the Legislature to concentrate on passing environmental legislation. One outcome of that special session was the creation of the Department of Ecology. Composed of previously separate but sometimes overlapping public entities, it was the first agency of its kind in the United States—even preceding the U.S. Environmental Protection Agency (EPA).

Since then, Washington's government and its people have passed many laws to maintain and improve our state's environmental health. The Model Toxics Control Act (MTCA) made a long-term investment toward those goals when it set up the MTCA Accounts. These funding sources are primarily dedicated to supporting environmental cleanup work, toxic pollution prevention projects, and hazardous and solid waste management activities.

Tables in this chapter identify all expenditures, capital and operating, in the MTCA Accounts. The data was extracted using the Agency Financial Reporting System (AFRS); Office of Financial Management (OFM); Ecology's 2013-15 Budget & Program Overview; and Ecology's internal cleanup database, the Integrated Site Management System (ISIS).

What are the purposes of the MTCA Accounts?

MTCA's declaration of policy in RCW 70.105D.010 outlines the principles that guide implementation of the law and the use of the MTCA Accounts.

- Each person has a fundamental and inalienable right to a healthful environment, and each person has a responsibility to preserve and enhance that right. The beneficial stewardship of the land, air, and waters of the state is a solemn obligation of the present generation for the benefit of future generations.
- A healthful environment is now threatened by irresponsible use and disposal of hazardous substances. There are hundreds of hazardous waste sites in this state, and more will be created if current waste practices continue. Hazardous waste sites threaten the state's water resources, including those used for public drinking water. Many of our municipal landfills are current or potential hazardous waste sites and present serious threats to human health and the environment. The cost of eliminating these threats, in many cases, is beyond the financial means of local governments and ratepayers. The main purpose of Chapter 2, Laws of 1989, is to raise sufficient funds to clean up all hazardous waste sites and to prevent the creation of future sites due to improper disposal of toxic wastes into the state's land and waters.

- Many farmers and small business owners who have followed the law with respect to their uses of pesticides and other chemicals may nonetheless face devastating economic consequences because their uses have contaminated the environment or water supplies of their neighbors. With a source of funds, the state may assist these farmers and business owners, as well as those persons who sustain damages, such as the loss of their drinking water supplies, as a result of the contamination.
- It is in the public's interest to efficiently use our finite land base, to integrate our land use planning policies with our clean-up policies, and to clean up and reuse contaminated industrial properties in order to minimize industrial development pressures on undeveloped land and to make clean land available for future social use.
- Because it is often difficult or impossible to allocate responsibility among persons liable for hazardous waste sites, and because it is essential that sites be cleaned up well and expeditiously, each responsible person should be liable jointly and severally.
- Because releases of hazardous substances can adversely affect the health and welfare of the public, the environment, and property values, it is in the public interest that affected communities be notified of where releases of hazardous substances have occurred and what is being done to clean them up.

Since Washington voters approved the original law in 1988, Ecology has developed a MTCA implementation framework that is built upon these principles. The framework comprises a balanced investment strategy of toxic pollution prevention, hazardous and solid waste management, and toxic cleanup.

Where does the revenue come from?

The MTCA Accounts are primarily funded by revenue from the Hazardous Substance Tax (HST) collected by the Department of Revenue. The HST is imposed on the first possession in the state of petroleum products, pesticides, and certain chemicals. These hazardous substances are taxed at the rate of 0.70 percent of the wholesale value (\$7 tax per \$1,000 product value). More than 97 percent of the revenue deposited into the MTCA Accounts comes from payments of the HST. Figure 1 illustrates the sources of revenue and how they are distributed into the State Toxics Control Account (STCA), Local Toxics Control Account (LTCA), and Environmental Legacy Stewardship Account (ELSA).

Revenue deposits made during the 2013-2015 biennium for each account are shown in Table 1. Other revenue sources deposited into the accounts include:

• <u>Cost Recovery</u> of Ecology's expenses for conducting or overseeing cleanup actions conducted under the terms of a formal Decree or Order, or for evaluating reports of

independent site cleanup actions. Charges for Ecology's professional staff are billed at an hourly rate that includes salaries, benefits, and indirect charges defined by rule.

- <u>Fines and Penalties</u> imposed when parties knowingly fail to comply with our state's environmental protection or cleanup laws.
- <u>Tax credits</u> refunded to corporations by the Department of Revenue (DOR) after DOR conducts an audit of the corporation.
- <u>Operating Transfers In/Out</u> include transfers between MTCA accounts, as well as \$18 million in transfers to General Fund-State and \$2.4 million to the Radioactive Mixed Waste Account.

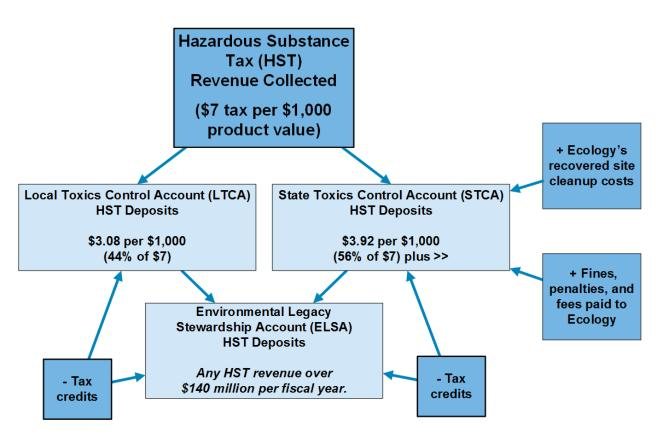


Figure 1: Primary sources of revenue during the 2013-2015 Biennium

State Toxics Control Account	
Hazardous Substance Tax	\$171,546,000
Operating Transfers Out	-\$50,782,00
Cost Recovery	\$11,245,000
Fines & Penalties	\$432,000
Miscellaneous	\$353,000
Tax Credits	-\$14,746,000
Total Funds	\$118,048,000

Table 1: Revenue Deposits, 2013-2015 Biennium

Local Toxics Control Account	
Hazardous Substance Tax	\$134,786,000
Miscellaneous	\$917,000
Operating Transfers Out	-\$47,000,000
Tax Credits	-\$11,586,000
Total Funds	\$77,117,000

Environmental Legacy Stewardship Account		
Hazardous Substance Tax	\$62,948,000	
Miscellaneous	\$1,000	
Operating Transfers In	\$78,000,000	
Total Funds	\$140,949,000	

How can the MTCA Accounts be used?

Ecology strives to protect and conserve our clean air, pure and abundant waters, and the natural beauty of our state. Ecology is committed to protecting both humans and the environment from pollution, to restoring and preserving ecosystems that sustain life, and to meeting the needs of our citizens and businesses without destroying environmental resources and functions.

The STCA received 56 percent of the Hazardous Substance Tax (HST) revenues that supported this commitment. STCA is primarily an operating budget account that supports Ecology's environmental programs and other state agency work. The revenues were dedicated to:

- Hazardous and solid waste planning, management, regulation, enforcement, technical assistance and public education.
- Hazardous waste investigations and cleanup.
- State matching funds required under federal cleanup law.
- State government programs for the safe reduction, recycling, or disposal of hazardous wastes from households, small businesses, and agriculture.
- Hazardous materials emergency response training.
- Centennial Clean Water and Stormwater Programs and grants

- Water and environmental health protection and monitoring programs.
- Public funding to assist potentially liable persons under certain conditions and findings by the Director of Ecology.
- Development and demonstration of alternative management technologies designed to carry out the hazardous waste management priorities.

STCA funds also support capital cleanup projects in Puget Sound and Eastern Washington. These focused state investments advance cleanups near Puget Sound, or where the responsible parties are either unwilling or unable to pay costs associated with cleanup activities.

The LTCA received 44 percent of the HST revenues, which were dedicated to:

- Hazardous waste investigations and cleanup.
- Hazardous and solid waste plans and programs.
- Methamphetamine cleanup.
- Cleanup and disposal of hazardous substances from abandoned or derelict vessels.
- Centennial Clean Water and Stormwater Programs and grants
- Public participation grants in support of cleanups and business waste reduction programs.

Ecology's budget for LTCA funding, particularly the capital budget, is focused on providing grants and loans to local governments and communities for environmental work. Money is awarded for cleaning up publicly-owned contaminated sites; supporting community awareness and local programs that reduce and safely manage hazardous and solid waste; and making investments to protect water quality.

Once STCA and LTCA deposits reach \$140 million each fiscal year, the remainder is transferred to ELSA. Generally, ELSA funds may be used for any purposes authorized under STCA and LTCA. Funds may also be used for projects that significantly reduce the time to complete cleanups, that reduce stormwater pollution from existing development, or that remove hazardous substances from derelict vessels, including:

• Grants or loans to local governments for performance and outcome-based projects; model remedies; demonstration projects; procedures; contracts; and project management and oversight that result in significant reductions in the time to complete compared to baseline averages;

- Purposes authorized under RCW 70.105D.070 (3) and (4). This allows ELSA to be used for all items authorized under STCA or LTCA;
- Grants or loans awarded through a competitive grant program administered by Ecology to fund design and construction of low-impact development retrofit projects and other high quality projects that reduce storm water pollution from existing infrastructure; and
- Cleanup and disposal of hazardous substances from abandoned or derelict vessels.

Who determines how the MTCA Accounts are spent each biennium?

The Legislature appropriates the MTCA Accounts to state agencies through the biennial budget process. During the 2013-2015 biennium, the Legislature appropriated operating and capital funds to a number of state agencies. Those with expenditures include Ecology and the Departments of Agriculture, Commerce, Corrections, Enterprise Services, Fish and Wildlife, Health, Natural Resources, and Revenue; Puget Sound Partnership; Washington State Patrol; University of Washington-Tacoma; State Conservation Commission; and Recreation and Conservation Funding Board. Tables 2 through 4 show 2013-2015 biennium expenditures for Ecology and other agencies from STCA, LTCA, and ELSA.

	Operating			
Ecology Programs	STCA	LTCA	ELSA	Total
Toxics Cleanup Program				
Cleanup activities include overseeing cleanups conducted under an order or decree; providing advice and assistance to persons independently conducting cleanups; leading emergency actions and cleanups where sites are abandoned or have non-compliant owners; and supporting contaminated site cleanup with public information, policy, and rule development, and other Toxic Cleanup Program support tasks. Includes cleanup project manager oversight of local government Remedial Action Grants.	\$31,029,000	\$O	\$4,941,000	\$35,970,000
Water Quality Program				
Provided stormwater management; water quality standards; aquatics pesticides management; water quality financial. Provided funding for Water Quality staff that work with local governments and other stakeholders to implement a municipal stormwater program and permitting system.	\$13,774,000	\$290,000	\$10,834,000	\$24,898,000
Hazardous Waste & Toxics Reduction				
Promoted pollution prevention and safe waste management, primarily through technical assistance to businesses; inspections of large quantity generators of hazardous waste and permitted treatment; storage and disposal facilities; and hazardous waste cleanups. Conducted criminal investigations and enforcement actions. Reviewed and analyzed waste- derived fertilizers as part of the fertilizer registration process. Funded and trained local government specialists to provide assistance in waste management and reduction and source control. Managed permits, closures, and cleanups at facilities that treat, store, or dispose of hazardous waste.	\$12,338,000	\$0	\$6,388,000	\$18,726,000

Table 2: MTCA Accounts operating expenditures by Ecology

	Operating			
Ecology Programs	STCA	LTCA	ELSA	Total
Shorelands and Environmental Assistance				
Water quality certifications for water- related construction projects, including dredging. Staff provided technical assistance to local government updating wetland protection standards in local critical area ordinances. Supported Padilla Bay National Estuarine Reserve research and education activities. Base funding for Washington Conservation Corps to support crews performing natural resources restoration projects for federal, state, and local agency sponsors. Local government financial assistance to update their Shoreline Master Programs, training, and assistance on the State Environmental Policy Act for local governments and the public.	\$10,341,000	\$0	\$8,347,000	\$18,688,000
Environmental Assessment Program				
Provided water quality monitoring, biological monitoring, toxics monitoring, marine sediment monitoring, groundwater investigations, and water cleanup studies.	\$13,486,000	\$0	\$1,883,000	\$15,369,000
Waste 2 Resources Program				
Provided engineering and hydrogeologic support to local health departments; regulatory compliance assistance; industrial dangerous waste and cleanup activities; prevent and reduce toxic threats. Provided public participation grants to citizen groups and nonprofit public interest organizations to facilitate public participation in the investigation and remediation of contaminated sites. Provided grants to local governments for local solid waste planning and oversight of solid waste facilities.	\$7,377,000	\$3,133,000	\$3,930,000	\$14,440,000

Table 2: MTCA Accounts operating expenditures by Ecology (cont'd.)

	Operating			
Ecology Programs	STCA	LTCA	ELSA	Total
Air Quality Program				
Developed strategies to respond to and prevent violations of national ambient air quality standards in Washington communities. Returned areas to attainment with federal standards; preventing at-risk areas from going into nonattainment; ultrafine particulate study in Port Angeles and Port Townsend.	\$12,503,000	\$0	\$1,140,000	\$13,643,000
Spill Prevention, Preparedness & Response				
Hazardous material and oil spill response work.	\$11,239,000	\$0	\$1,894,000	\$13,133,000
Agency Administration Program				
Provided statewide support through executive leadership, governmental relations, communications, human resources, financial, information technology, and facility services.	\$9,424,000	\$322,000	\$692,000	\$10,438,000
Nuclear Waste Program				
Oversaw management of hazardous and radioactive mixed wastes on Hanford and other mixed waste facilities; early treatment of Hanford wastes; provided regulatory assistance to the U.S. Department of Energy and the Environmental Protection Agency; and implemented the provisions of the Hanford Federal Facility Agreement and Consent Order and the Hazardous Waste Management Act.	\$178,000	\$0	\$0	\$178,000

Table 2: MTCA Accounts operating expenditures by Ecology (cont'd.)

	Operating				
Ecology Programs	STCA	LTCA	ELSA	Total	
Water Resources Program					
Provided funding to implement a watershed plan and development of a conceptual groundwater model for water rights permitting and mitigation efforts.	\$O	\$O	\$86,000	\$86,000	
Total 2013-2015 Biennium Ecology MTCA Operating Expenditures	\$121,689,000	\$3,745,000	\$40,135,000	\$165,569,000	

Table 2: MTCA Accounts operating expenditures by Ecology (cont'd.)

Note: Totals may not add due to rounding.

	Capital				
Ecology Programs	STCA	LTCA	ELSA	Total	
Toxics Cleanup Program					
Remedial Action Grant Program funding local government grants. Administration of the Remedial Action Grants, which provides fiscal oversight of the program. Investigate and cleanup toxic sites. Includes new and reappropriations for Cleanup Toxic Sites—Puget Sound and the Eastern Washington Clean Sites Initiative to clean up orphaned or abandoned sites, cleanup sites with non-compliant owners, fund emergency removals, and invest where state funding can advance cleanups and build partnerships. Development, implementation, and evaluation of model remedies. Safe soils remediation at school sites in central Washington.	\$24,568,000	\$50,900,000	\$20,307,000	\$95,775,000	
Water Quality Program					
Provided funding for long-term competitive statewide stormwater projects to local governments to plan, design, and construct stormwater retrofit or low-impact development projects. Provided funding for competitive statewide projects to local governments for water pollution control facilities, nonpoint source control, and water quality improvement planning and implementation/activities.	\$11,694,000	\$38,026,000	\$39,390,000	\$89,110,000	
Waste 2 Resources Program					
Funded grants to local governments for contaminated site cleanups, solid waste reduction and recycling programs, and provided enforcement for local solid waste facilities. Funded Lilyblad site cleanup and funded grants to the City of Port Angeles to avert a landfill bluff failure.	\$0	\$27,974,000	\$4,472,000	\$32,446,000	

Table 3: MTCA Accounts capital expenditures by Ecology

	Capital				
Ecology Programs	STCA	LTCA	ELSA	Total	
Air Quality Program					
Reduced harmful emissions from heavy- duty diesel engines through use of anti- idling technologies in public fleets statewide. Reduced harmful emissions from wood stoves in at-risk communities statewide.	\$7,290,000	\$3,190,000	\$O	\$10,480,000	
Shorelands and Environmental Assistance					
Updated local master shoreline programs. Funding provided to speed up completion of Puget Sound Shoreline Master Program updates. Funding for Puget Sound cleanups and restoration work including creosoted debris removal, stream fencing, and plantings. Funding for Veterans Corps (Washington Conservation Corps.).	\$62,000	\$5,929,000	\$921,000	\$6,912,000	
Agency Administration Program					
Provided statewide support through executive leadership, governmental relations, communications, human resources, financial, information technology, and facility services.	\$53,000	\$260,000	\$136,000	\$449,000	
Hazardous Waste & Toxics Reduction					
Removed known toxic components in vehicles and appliances, including switches containing mercury, prior to crushing and shredding.	\$176,000	\$0	\$0	\$176,000	
Total 2013-2015 Biennium Ecology MTCA Capital Expenditures	\$43,843,000	\$126,279,000	\$65,226,000	\$235,348,000	

Table 3: MTCA Accounts capital expenditures by Ecology (cont'd.)

Note: Totals may not add due to rounding.

Table 4: MTCA Accounts expenditures by other state agencies

	Operating			Capital			
Other State Agencies	STCA	ELSA	Total	STCA	LTCA	ELSA	Total
Department of Agriculture Operating activities include: Agency Administration, Chemistry Laboratory, Pesticide Regulation.	\$5,169,000	\$0	\$5,169,000	\$0	\$0	\$0	\$0
Department of Corrections Operating activities include: Correctional Operations.	\$0	\$72,000	\$72,000	\$0	\$0	\$0	\$0
Department of Fish & Wildlife Operating activities include: Agency Administration, Fish Production for Sustainable Fisheries, Native Fish Recovery, Habitat Conservation Technical Assistance.	\$O	\$1,224,000	\$1,224,000	\$0	\$0	\$0	\$0
Department of Health Operating activities include: Department of Health Administration, Protect Drinking Water, Protect Community Environmental Health.	\$3,762,000	\$0	\$3,762,000	\$0	\$0	\$0	\$0
Puget Sound Partnership Operating activities include: Setting Priorities and Evaluating Progress with Science, Support Ecosystem Recovery, Administration.	\$583,000	\$0	\$583,000	\$0	\$0	\$0	\$0

Table 4: MTCA Accounts expenditures by other state agencies (cont'd.)

	Operating			Capital			
Other State Agencies	STCA	ELSA	Total	STCA	LTCA	ELSA	Total
Department of Revenue Operating activities include: State and Local Revenue Collection and Distribution.	\$89,000	\$0	\$89,000	\$0	\$0	\$0	\$0
Department of Natural Resources							
Operating activities include: Aquatic Lands Environmental Management, Aquatic Lands Business Management, Forest Practices Act and Rules. Capital projects include: Derelict Vessel Removal and Disposal.	\$80,000	\$3,124,000	\$3,204,000	\$O	\$0	\$4,499,000	\$4,499,000
University of Washington Operating activities include: Research. Capital projects include: Tacoma Campus Development and Soil Remediation.	\$1,120,000	\$0	\$1,120,000	\$848,000	\$0	\$0	\$848,000
Washington State Patrol Fire Training Academy							
Operating activities include: Specialized Outreach Fire Services.	\$513,000	\$0	\$513,000	\$0	\$0	\$0	\$0
Department of Enterprise Services Capital projects include: Capitol	\$0	\$0	\$0	\$48,000	\$0	\$0	\$48,000
Lake Dredging.	ŶŬ	ΟĘ	ΟĘ	-40,000	ΟĘ	ΟĘ	-+0,000

Table 4: MTCA Accounts expenditures by other state agencies (cont'd.)

	Operating			Capital			
Other State Agencies	STCA	ELSA	Total	STCA	LTCA	ELSA	Total
Department of Commerce							
Capital projects include: Projects that Strengthen Communities and Quality of Life, Brownfield Redevelopment Grants.	\$0	\$O	\$0	\$0	\$337,000	\$221,000	\$558,000
State Conservation Commission							
Operating activities include: Technical Services and Program Delivery, Conservation District Operations and Accountability, State Conservation Commission Operations and Administration.	\$1,050,000	\$0	\$1,050,000	\$0	\$0	\$O	\$0
Recreation and Conservation Funding Board Capital projects include: Family Forest Fish Passage Program.	\$0	\$0	\$0	\$7,488,000	\$0	\$0	\$7,488,000
Total 2013-2015 Biennium Other State Agencies' MTCA Expenditures	\$12,366,000	\$4,420,000	\$16,786,000	\$8,384,000	\$337,000	\$4,720,000	\$13,441,000

Note: Totals may not add due to rounding.

This page left intentionally blank.

Chapter 3: Overview of the MTCA Site Cleanup Process

The Department of Ecology (Ecology) has identified more than 12,000 sites in Washington State as having confirmed or suspected contamination. These sites can pose serious threats to the health of our residents, neighborhoods, and environment. Called "hazardous waste sites" under MTCA, the sites include leaking underground storage tanks at gas stations; landfills with methane gas that has seeped into nearby homes; and industrial and commercial facilities that have polluted the groundwater and soil with a wide range of chemicals. These sites can not only threaten a community's health, they can block future development opportunities.

Ecology oversees cleanups to help remove those threats, restore fragile habitats, and help communities thrive. In general, these cleanups under MTCA can be conducted in one of three ways:

- a) <u>Independent cleanups</u>: Property owners conduct the cleanup independently, often under Ecology's Voluntary Cleanup Program (VCP).
- b) <u>Ecology-supervised cleanups</u>: Ecology supervises the cleanup by a potentially liable person under an administrative order or a court-approved consent decree (settlement).
- c) <u>Ecology-conducted cleanups</u>: Ecology conducts the cleanup under a state contract, typically when no potentially liable persons can be identified or such persons are unable or unwilling to pay for the cleanup.



Photo 2: Lower Duwamish Waterway cleanup site near Seattle. Photo credit: Department of Ecology.

Chapter 3 explains what a hazardous waste site is. It describes the number of hazardous waste sites that have been identified in Washington State, and how many have been successfully cleaned up. This chapter also provides an overview of the laws governing the sites' cleanup; the persons responsible and options for cleaning them up; steps in the cleanup process; and the public's role in that process.

What is a hazardous waste site?

A *hazardous waste site* under MTCA is any site where Ecology has confirmed a release or a threatened release of a hazardous substance that requires remedial action.

Hazardous waste sites can range in size and complexity: from small petroleum leaks at gas stations, to a broad swath of contamination such as the Tacoma Smelter Plume, where more than 1,000 square miles of the Puget Sound Basin were contaminated by former Asarco copper smelter emissions.

A site is defined by the nature and extent of contamination associated with one or more releases of hazardous substances. Contamination found on land, which Ecology calls "upland sites," can affect more than one parcel of real property and can impact soil and groundwater for miles. Contamination found along our waterways, called "sediment sites," can damage the fragile aquatic environment, including vegetation, biota, and water quality.

Remedial actions are the collective planning, investigative, and technical work needed to clean up such contaminated sites. When remedial actions are conducted—such as excavation and removal of contaminated soils, or *in situ* (in place) treatment of contaminated soil and groundwater—they can facilitate habitat restoration and economic development, and convert formerly unusable properties into thriving economic centers.

What is the Integrated Site Information System (ISIS)?

ISIS is Ecology's environmental database that contains the hazardous waste sites known to Ecology. We use it to catalog new sites, help prioritize our work, and track a site's cleanup progress. TCP's Web Reporting portal, which draws data from ISIS, can be accessed at https://fortress.wa.gov/ecy/tcpwebreporting/

How does a site get placed on the Confirmed and Suspected Contamination Sites List?

Owners and operators of a facility must report the discovery of any release of a hazardous substance that may pose a threat to human health or the environment to the Department of Ecology. Other persons are encouraged to report knowledge of such releases. Often, such reports are received as a result of disclosure requirements in real estate laws, and environmental assessments required by lenders.

In general, after learning about a suspected release, Ecology enters the information into the ISIS database. Concurrent to this, Ecology (or its designee) must conduct an Initial Investigation (II) of the facility to confirm the release. Ecology sometimes contracts with local health departments

to conduct these investigations. Investigations typically include a review of available facility records, an inspection of the facility, and (if needed) limited testing to determine if the site needs further investigation, emergency cleanup, or no further action.

If Ecology confirms through the Initial Investigation that there has been a release that requires further remedial action, the site is designated in ISIS as having "confirmed or suspected contamination." Sites on this Confirmed and Suspected Contaminated Sites List (CSCSL) may need cleanup under MTCA. A notice of the CSCSL listing is sent to the owners and operators of the facility and any other potentially liable persons known to Ecology.

Typically, the site then awaits a "site hazard assessment" (SHA) to confirm the presence of hazardous substances and to determine the relative risk the site poses to human health and the environment using the Washington Ranking Method (WARM). A WARM score is a number between 1 and 5, where "1" represents the highest level of risk and "5" the lowest. Some factors that enter into site hazard ranking include the amount and type of contaminants present, and how easily contaminants could come into contact with people and the environment. The level of public concern is also considered.

If Ecology determines that further action is not required, the site is identified in ISIS as "no further action required." A formal No Further Action (NFA) letter can be issued at any point during the cleanup process but may not be needed for sites that are cleaned up prior to being formally ranked through the SHA process.

How does a site get added to or removed from the Hazardous Sites List?

The Hazardous Sites List (HSL) is a subset of Ecology's CSCSL. Ecology adds a site to the HSL when the site has been ranked based on the results of the Site Hazard Assessment. A site is removed from the HSL and designated "no further action" when cleanup actions have been completed, cleanup standards have been met, and a 30-day public comment period to remove the site from the Hazardous Sites List has been conducted.

Figure 2 illustrates the relationship between the ISIS database and the CSCSL, HSL, and No Further Action lists. For more information on the HSL and the Washington Ranking Method (WARM), see Chapter 4 and Appendix H.

Integrated Site Information System (ISIS)

As of June 30, 2015, there were 12,065 cleanup sites in Ecology's ISIS database. This "universe" comprises three lists:

Confirmed and Suspected Contaminated Sites List (CSCSL)

A list of all contaminated or suspected sites that have yet to be cleaned up and yet to receive a "no further action" determination from Ecology. These sites can be ranked or unranked.

As of June 30, 2015, there were 5,721 cleanup sites on the CSCSL.

Hazardous Sites List (HSL)

A subset of the CSCSL that contains ranked sites whose cleanup actions have yet to be completed. As of June 30, 2015, there were 1,824 ranked cleanup sites on the HSL. **No Further Action List**

Sites that are determined to require no further action, including those sites that have received a formal determination and NFA letter from Ecology.

> As of June 30, 2015, there were 6,344 cleanup sites on the No Further Action List.

Universe of sites in ISIS database = CSCSL + No Further Action lists = 12.065 sites

Figure 2: Relation of Ecology's ISIS database to the CSCSL, HSL, and No Further Action lists.

How many confirmed or suspected cleanup sites has Ecology identified in Washington?

Ecology has identified 12,065 known or suspected contaminated sites in Washington State, which are cataloged in Ecology's ISIS database (Figure 2). This "universe" of sites in ISIS consists of two primary lists and one subset: the Confirmed and Suspected Contaminated Sites List (CSCSL) and its subset, the Hazardous Sites List (HSL); and the No Further Action List. Sites on these lists are at varying stages of investigation and cleanup.

As of June 30, 2015, there were 5,721 cleanup sites on the CSCSL and 6,344 sites on the No Further Action List, totaling 12,065 sites in ISIS.

This universe of sites is not static. Since the year 2000, between 200 and 300 new contaminated sites have been reported to Ecology each year, while cleanups are completed at approximately 200 sites each year. New sites are arriving faster than individual ability, private resources, or public funding can clean them up.¹

Ecology classifies sites into four categories. The following numbers were current as of the end of the 2013-2015 biennium (June 30, 2015).

In Washington State ...

80% of all contaminated sites are privately owned.

20% of all contaminated sites are publicly owned (by local, state, and federal governments).

- <u>No Further Action List</u>. Ecology determined that more than 6,344 sites have been cleaned up and required no further action. This category consists of sites that have been issued a formal NFA determination from Ecology, as well as sites that did not need a formal written determination. Ecology can make the determination that no further action is required when cleanup is conducted at the Initial Investigation or Site Hazard Assessment stage.² Formal NFA letters can be issued for a site at any time during the cleanup process.
- <u>Construction Complete/Operation and Maintenance/Performance Monitoring</u> (<u>CC/O&M/Perf Monitoring</u>). There are 172 sites where active cleanup construction has been completed, but additional work is needed before Ecology can determine that no further action is required. This category includes sites where the cleanup action involves ongoing operation and maintenance (e.g., groundwater pump and treatment systems). It also includes sites where compliance monitoring remains to be completed and ensure the cleanup was successful.
- <u>Cleanup Started</u>. Ecology identified 3,738 sites where investigations and cleanup actions have begun. This includes sites that are doing testing and engineering analyses to develop a cleanup plan, as well as sites that have done partial cleanups ("interim actions") that have not been completed for a variety of reasons.
- <u>Awaiting Cleanup</u>. Ecology has determined that 1,811 sites have not started any cleanup actions. This typically includes sites that do not pose an immediate threat but still need to be cleaned up.

¹ The majority of new sites that are reported contain "old" or "legacy" pollution, e.g., petroleum from leaking tanks under former gas stations or former dump sites. Most of these new sites are reported by the public or consultants doing due diligence for property transactions; Ecology does not actively seek new sites unless conducting a broad geographic cleanup action, such as area-wide or bay-wide cleanup. ² Sites with minor contamination are often cleaned up at this stage of the process.

Ecology continuously updates the ISIS database with new sites that are reported to Ecology and with cleanup status updates for individual sites (e.g., when a site's cleanup actions are completed).

Over the past fifteen years, between 200 and 300 new sites have been reported to Ecology each year. Ecology evaluates all new sites to determine whether to include them on the Hazardous Sites List, a ranked subset of the Confirmed and Suspected Contaminated Sites List (see Chapter 4).

Figures 3 and 4 show the status of sites through June 30, 2015, and the progression of site status since 1995, respectively. Included in these charts are those sites that are federal facilities (military and U.S. Department of Energy) and other sites tracked by the Environmental Protection Agency (EPA). Ecology staff often work with the EPA and other branches of the federal government to make sure these cleanups comply with state law.




Figure 3: Status of cleanup sites in Washington as of June 30, 2015.

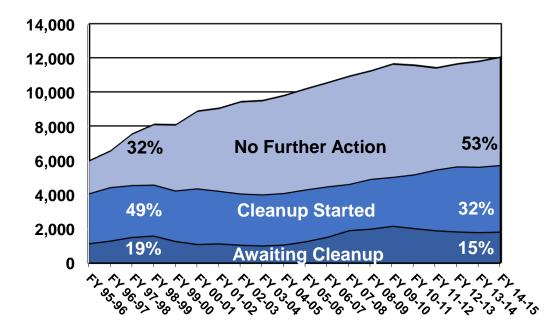


Figure 4: Progression of site status since the mid-1990s³ (*Note for this figure: "Cleanup Started" category includes "CC/O&M/Perf Monitoring" category.)

What law governs cleanups of hazardous waste sites?

The cleanup of hazardous waste sites in Washington State is governed by the Model Toxics Control Act (MTCA), Chapter 70.105D RCW. This innovative cleanup law was passed by the voters as Initiative 97 in November 1988, and became effective on March 1, 1989.

The Department of Ecology has adopted the following rules under MTCA to guide the investigation and cleanup of hazardous waste sites:

- Chapter 173-340 WAC, Model Toxics Control Act Cleanup Regulation (MTCA rule).⁴
- Chapter 173-204 WAC, Sediment Management Standards (SMS rule).⁵
- Chapter 173-322A WAC, Remedial Action Grants and Loans (RAG rule)⁶

³ The "No Further Action" category includes sites with Construction Complete, Operation & Maintenance, and Performance Monitoring that is underway.

⁴ The MTCA rule was originally adopted by Ecology in two phases on April 3, 1990, (WSR 90-08-086) and January 28, 1991 (WSR 91-04-019). The rule was subsequently amended by Ecology in January 1996 (WSR 96-04-010), February 2001 (WSR 01-05-024), and October 2007 (WSR 07-21-065).

⁵ The SMS rule was originally adopted by Ecology on March 27, 1991, and became effective on April 27, 1991 (WSR 91-08-019). The rule was subsequently amended by Ecology in December 1995 (WSR 96-02-58) and February 2013 (WSR 13-06-014).

⁶ On August 29, 2014, the Department of Ecology repealed Chapter 173-322 WAC and adopted Chapter 173-322A WAC, Remedial Action Grants and Loans. The modified rule became effective on September 29, 2014.

Which agency is responsible for implementing and enforcing the law?

The Department of Ecology, working primarily through its Toxics Cleanup Program (TCP), is responsible for implementing and enforcing the Model Toxics Control Act (MTCA). Descriptions of agency responsibilities under MTCA for various programs follow:

- **Toxics Cleanup Program** is primarily responsible for implementing and enforcing MTCA. TCP is responsible for developing the rules and guidelines governing the cleanup of hazardous waste sites. It is also responsible for managing the Remedial Action Grant program that funds cleanups by local governments, and overseeing or managing the cleanup of most hazardous waste sites in the state.
- Hazardous Waste and Toxics Reduction Program is responsible for overseeing the cleanup of releases from hazardous waste treatment, storage, and disposal facilities regulated under the Hazardous Waste Management Act, Chapter 70.105 RCW.
- Waste 2 Resources Program is responsible for overseeing the cleanup of releases from large industrial facilities (pulp and paper mills, petroleum refining and distribution systems, and aluminum smelters) and permitted landfills.
- **Nuclear Waste Program** is responsible for ensuring that the cleanup of contaminated sites on the Hanford Nuclear Reservation is conducted consistent with state law.

Who pays for cleanups of hazardous waste sites?

In general, cleanups are paid for by the persons responsible (liable) for the hazardous waste site. MTCA specifies who is liable. When a local government is a liable party, Ecology has the authority under MTCA to provide them grants to help pay for the cleanup. These "remedial action grants" are primarily funded by the MTCA accounts.

Ecology typically conducts and pays for cleanups when:

- The liable persons are unwilling to clean up the site.
- No liable person can be identified (e.g., the site has been abandoned).
- The liable person is unable to pay (e.g., the business is bankrupt).
- The liable person has a limited ability to pay. In such cases, Ecology has the authority under MTCA to enter into a mixed funding agreement (that is, use a mix of public and private funds to pay for the cleanup).

Cleanups conducted by Ecology are primarily funded by the MTCA accounts. Ecology has the authority to, and often does, recover its costs for conducting these cleanups.

Chapter 5 provides information on the cleanups conducted or funded by Ecology during the 2013-2015 fiscal biennium. Chapter 5 also provides information on the costs recovered from liable persons.

Who is liable for cleanups of hazardous waste sites?⁷

Under MTCA, the following persons⁸ may be liable for releases of hazardous substances at a facility, and may be required by Ecology to clean up or pay for their cleanup:

- The current owner or operator of the facility.
- Persons who owned or operated a facility at the time of the release.
- Persons who generated hazardous waste disposed of or treated at the facility.
- Persons who arranged for the disposal or treatment of a hazardous substance at the facility.
- Persons who transported a hazardous substance for disposal or treatment at the facility, if the facility could not legally receive the substance.
- Persons who sell and provide written instructions for the use of a hazardous substance, if a person following those instructions causes the release.

What is the nature and scope of a person's liability?

Each person who is liable to the state under MTCA is strictly liable, jointly and severally, for all remedial action costs and for all natural resource damages resulting from the release or threatened release of hazardous substances at a site.

- **Strict liability** means that a person falling within the definition of a liable person is liable for the costs and damages resulting from the release or threatened release of hazardous substances at a site, without regard to fault.
- Joint and several liability means that each liable person can be liable for all the costs and damages resulting from the release or threatened release of hazardous substances at a site, regardless of fault.

⁷ This is a summary of the statutory requirements. For exact language, see Chapter RCW 70.105D.

⁸ "Person" includes businesses and governmental entities, in addition to individuals.

What must a liable person do to resolve their liability?

To resolve their liability to the state under MTCA, a liable person must obtain a settlement with the state. This is done by entering into a consent decree with Ecology and the Attorney General.

May a person take legal action to require other liable persons to share in the cost of a cleanup?

Yes. Persons who incur remedial action costs may bring a private right of action, including a claim for contribution, against other liable persons under MTCA to recover their costs. Persons may only recover the costs of remedial actions that are the substantial equivalent of Ecology-conducted or Ecology-supervised remedial actions. The court decides whether remedial actions are substantially equivalent.

What processes are used to perform hazardous waste site cleanups?

In general, cleanups may be conducted either independently or under Ecology supervision. The various options are illustrated in Figure 5 and described below.

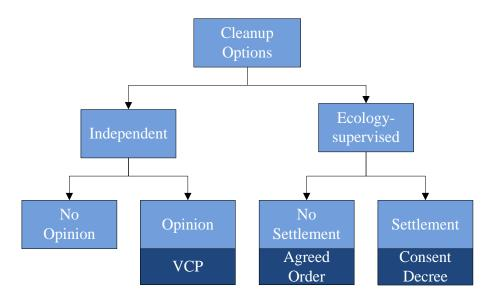


Figure 5: Independent (VCP = Voluntary Cleanup Program) vs. Ecology-supervised cleanups

1. Independent cleanup with no Ecology consultation.

Anyone may conduct remedial actions independently at a hazardous waste site if Ecology is not:

- Supervising remedial action at the site under an order or decree; or
- Negotiating an order or decree that will govern remedial action at the site.

Under this option, a person may perform the cleanup independently, without any Ecology supervision or consultation or public involvement. In these situations, the person conducting the cleanup does not get an opinion from Ecology on the sufficiency of the cleanup or settle with the state for that person's liability for that cleanup.

2. Independent cleanup with Ecology consultation / Voluntary Cleanup Program.

Under this option, a person can conduct the cleanup independently and request technical assistance and an opinion from Ecology on the sufficiency of the cleanup. Ecology provides these services for a fee, which is deposited into the STCA. Taxpayers do not pay for Ecology consultations and the public is not involved in the decision-making process.

Benefits of this approach:

- The person conducting the cleanup controls the scope and schedule of the cleanup, and determines the nature and extent of state involvement.
- The person conducting the cleanup can get an authoritative opinion from the state, which is a neutral third party to any property transaction. A "no further action" opinion from the state usually satisfies financial institutions' requirements.

Limitations of this approach:

- This option does not settle liability with the state or provide protection from third party contribution claims.
- This option is designed for the vast majority of hazardous waste sites (such as commercial gas stations), which are smaller and less complex. It is not designed for larger and more complex sites that may, for example, impact multiple properties; have groundwater or sediments contamination; or affect the health of people in the area of the site. Ecology typically requires that cleanups at larger, complex sites be done under our supervision and with public involvement in the decision-making process.

3. Ecology-supervised cleanup with no settlement of liability / Agreed Order.

Under this option, the cleanup is supervised by Ecology under an agreed order. Schedules are negotiated with Ecology and plans are subject to both public review and Ecology approval. However, unlike a consent decree, an agreed order does not settle liability with the state or provide protection from third-party contribution claims. For this reason, agreed orders are used primarily during the remedial investigation and feasibility study phases. (See Figure 6, "Steps in the Cleanup Process.")

4. Ecology-supervised cleanup with settlement of liability / Consent Decree.

Under this option, the cleanup is supervised by Ecology and the Attorney General under a consent decree, which is a formal legal agreement filed in court. As under the previous option, schedules are negotiated with Ecology and the Attorney General and plans are subject to public review and Ecology approval. However, unlike the previous option, a consent decree allows persons to settle their liability to the state and provides protection from third-party contribution claims. Because the scope of liability usually cannot be determined until the nature and extent of the contamination has been determined and a cleanup action selected, consent decrees are used mostly during the cleanup phase.

5. Ecology-supervised cleanup under an Enforcement Order.

Under MTCA, Ecology has the option to issue an enforcement order to compel cleanup. Violations of such an order can result in substantial fines and penalties.

What are the steps in the cleanup process?

The steps in the cleanup process, and the requirements for each of those steps, are set forth in the MTCA rule, Chapter 173-340 WAC and summarized in Figure 6. As discussed in Chapter 4, not all sites will follow this process; many simple sites may be cleaned up at the initial investigation stage.

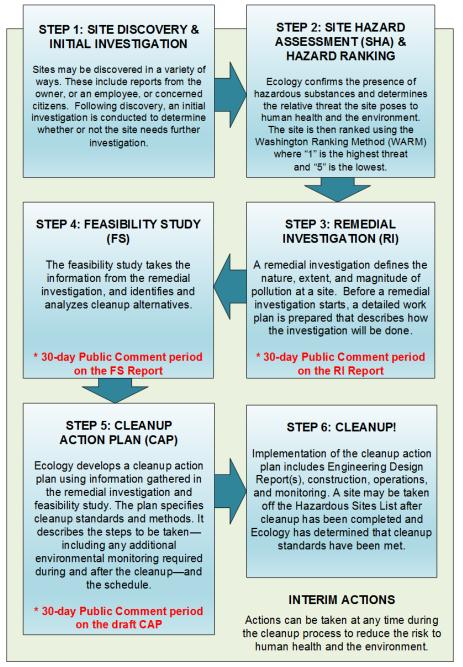


Figure 6: Steps in cleanup process.

* Comment periods can be combined and only apply to sites being cleaned up by Ecology (through contractors) or by responsible persons under an order or decree.

How can the public get involved in decisions about cleanups?

Public participation is an integral part of Ecology's responsibilities under MTCA. Ecology strongly believes it is important to provide the public with timely information and meaningful participation opportunities that fit each site.

At sites where Ecology is conducting or supervising a cleanup by liable persons, Ecology provides the public with notice and opportunities to comment at key stages in the cleanup process, including interim actions, remedial investigations, feasibility studies, and cleanup actions.

Persons who conduct independent cleanups are not required to provide this notice or opportunity for public comment. However, such persons must submit a report to Ecology upon completion of any remedial actions. Ecology publishes a notice of these reports in Ecology's *Site Register*, an electronic newsletter that is released at least twice a month. Persons conducting independent cleanups who plan to seek contribution from other liable persons must also meet certain additional notification requirements specified in WAC 173-340-545.

Are grants available for local citizen groups affected by contamination?

Yes. Citizen groups living near contaminated sites may apply for Public Participation Grants (PPGs) during open application periods. These grants help citizens receive technical assistance to understand the cleanup process and create additional avenues for public participation during a cleanup. See Chapter 5 and Appendix F for a list of PPGs issued during the 2013-2015 biennium. For more information about PPGs, visit Ecology's website at http://www.ecy.wa.gov/programs/swfa/grants/ppg.html.

How can the public stay informed about cleanups?

The public can stay informed about cleanups in several ways, including:

• <u>Cleanup Site Search Website</u>. Each hazardous waste site in Ecology's Integrated Site Information System (ISIS) database has its own website generated by data entered into this system by Ecology staff. To find a cleanup site, access the Cleanup Site Search at <u>https://fortress.wa.gov/ecy/gsp/SiteSearchPage.aspx</u>.

- <u>Toxics Cleanup Program Web Reporting</u>. This portal provides a selection of reports and datasets that can be tailored for quick retrieval of data for a particular interest. The reports draw data from two of Ecology's environmental databases: the Integrated Site Information System (ISIS) and the Underground Storage Tank (UST) System. The portal may be accessed at <u>https://fortress.wa.gov/ecy/tcpwebreporting/</u>
- <u>Washington State Open Data Initiative</u>. The State of Washington maintains an open data portal (<u>https://data.wa.gov/</u>) to which Ecology has published cleanup data sets in map, table, and graph visualizations. The cleanup site map may be accessed at <u>https://data.wa.gov/Natural-Resources-Environment/Cleanup-Site-Map/e239-pe5z</u>.
- <u>Site Register</u>. The *Site Register* is an electronic newsletter issued by Ecology at least twice a month that provides information on cleanups and announces public comment opportunities. The *Site Register* is available electronically and on Ecology's website at http://www.ecy.wa.gov/programs/tcp/pub_inv/pub_inv2.html.
- <u>Public Participation Plan</u>. This plan is prepared for all sites under an order or decree, or where Ecology is conducting the cleanup. Ecology's intent is to provide meaningful opportunities for public involvement prior to making cleanup decisions at a site. A public participation plan describes how Ecology will inform the public about site activities and identifies opportunities for the community to become involved. The plan is intended to be a flexible working document that is updated as community concerns emerge and more information becomes available.
- <u>Public Meetings</u>. When there is a high level of public interest in a site, Ecology will often hold informal public meetings at key times during the cleanup process to keep the public informed and solicit input before Ecology makes a decision. If requested by ten or more people, Ecology will also hold a formal public hearing for the purpose of taking comments on proposed actions at a site.
- <u>Public Involvement Calendar</u>. Ecology publishes an electronic calendar to notify the public about upcoming public meetings for all agency activities. The Public Involvement Calendar is available on Ecology's website at <u>https://fortress.wa.gov/ecy/publiccalendar/</u>
- <u>Mailings</u>. Ecology maintains a mailing list of interested parties, organizations, and residents living near a cleanup site. This list is used to distribute information about the cleanup to interested individuals and to notify them of public meetings and opportunities to comment.

• <u>Information Repositories</u>. Information repositories are locally convenient places where the public can go to read and review site information. The information repositories are often at public libraries or community centers, as well as regional Ecology offices. During the comment period, site documents are made available for review at repository locations identified for that site.

Where can I learn more about Ecology's cleanup work?

Visit Ecology's website to find more information about our work to protect the health of Washington's residents and environment: <u>http://www.ecy.wa.gov/</u>

To learn about cleanups happening in your neighborhood, contact the Toxics Cleanup Program staff in your region: <u>http://www.ecy.wa.gov/directory.html</u>

Chapter 4: Hazardous Sites List

The 2013 MTCA amendments require that Ecology prepare a biennial report with information that allows the Legislature and public to easily determine the statewide and local progress in cleaning up hazardous waste sites. At a minimum, the report must include:

- The name, location, and hazardous waste ranking for sites on the Hazardous Sites List (HSL);
- A short description of each site on the HSL; and
- The date the site was placed on the list.

This chapter summarizes information on the HSL. See Appendix H for the name, location, hazard ranking, site description and other information for sites on the Hazardous Sites List.

What information did Ecology use to prepare this section of the biennial report?

This section was prepared using information from Ecology's Integrated Site Information System (ISIS) database as of June 30, 2015. The ISIS database information was supplemented by information from Ecology cleanup project managers, as needed.

What is the Hazardous Sites List?

The HSL is a subset of sites with confirmed or suspected contamination needing cleanup under MTCA. The HSL identifies sites that Ecology has ranked based on potential threat to human health and the environment. Not all contaminated sites are ranked. Many sites reported to Ecology have already been cleaned up and do not need ranking.

To determine the hazard ranking, Ecology (or its designee) must conduct a Site Hazard Assessment (SHA). Ecology sometimes contracts with local health departments to conduct this assessment and provides grants to many local health departments to do so. These grants are funded by the MTCA accounts. Assessments typically include identifying the type, location, and estimated quantities and concentrations of hazardous substances released or threatened to be released. Sites are ranked relative to each other. The HSL is updated and published twice a year in February and August. The most recent list was published in August 2015.

The hazard ranking of a site, along with many other factors, is considered by Ecology when deciding which sites should be prioritized for cleanup or grant funding. Other factors include, but are not limited to, the reuse potential of the land and level of public concern with the site.

How many sites are currently on the Hazardous Sites List?

As of June 30, 2015, there were 1,824 sites on the HSL at varying stages of investigation and cleanup. Ecology currently classifies sites on the HSL into one of three categories:

- <u>Construction Complete/Operation and Maintenance/Performance Monitoring</u>. The current list includes 119 sites where cleanup actions have been completed, but require ongoing operation and maintenance or compliance monitoring.
- <u>Cleanup Started</u>. Cleanup actions (investigations and/or cleanup) have started at more than half the listed sites (1,035 sites).
- <u>Awaiting Cleanup</u>. There are 670 sites on the current list that are awaiting cleanup actions. For these, Ecology or local health districts have completed initial investigations and concluded that no immediate actions are needed to reduce health or environmental risks.

The HSL does not include sites that have been cleaned up. In addition to 1,824 sites on the list as of June 30, 2015, there were also 332 former HSL sites where remedial actions have been completed. These sites were removed from the HSL after Ecology concluded that no further cleanup was required and the sites received a formal NFA designation.

What are the hazard waste rankings for sites on the Hazardous Sites List?

The Model Toxics Control Act requires that sites be ranked relative to each other to help guide Ecology's use of cleanup resources. In the early 1990s, Ecology worked with the MTCA Science Advisory Board⁹ to develop a ranking system for hazardous waste sites known as the Washington Ranking Method (WARM).

The WARM is used to rank sites on a scale of one to five, with a score of one (1) representing the highest relative level of concern, and five (5) the lowest. U.S. Environmental Protection Agency (EPA) Superfund sites included on the National Priorities List (NPL) are assigned a score of zero (0) to reflect that EPA has already assessed these sites and designated them as a high priority.

When ranking sites, Ecology considers a consistent set of information: the hazardous substances at the site (e.g. toxicity); the characteristics of the site (e.g., distance to groundwater); and exposure potential (e.g., how many people live near the site).

⁹ The MTCA Science Advisory Board was eliminated by the Legislature in the mid-1990s.

The distribution of hazard waste ranking scores is shown in Table 5 below. The current list includes 264 sites with a hazard ranking of 1 (highest relative level of concern) and 463 sites with a hazard ranking of 5 (lowest relative level of concern). The current list also includes 160 NPL sites that have been assigned a score of zero (0).

Summary of Site Status on the Hazardous Sites List*							
	WARM Ranking				Total		
Cleanup Status	0	1	2	3	4	5	TOLAI
Operation & Monitoring	22	8	5	8	2	0	45
Performance Monitoring	30	16	7	12	5	4	74
Cleanup Started	108	168	167	277	77	238	1,035
Awaiting Cleanup	0	72	102	159	116	221	670
Total	160	264	281	456	200	463	1,824

Table 5: Distribution of Hazard Waste Ranking (WARM) scores by site status

* Status in ISIS database as of June 30, 2015.

How does Ecology use the hazard rankings when making cleanup or grant funding decisions?

Ecology considers the hazard ranking of a site and many other factors when deciding which sites should be prioritized for cleanup or grant funding. These factors include, but are not limited to, the reuse potential of the land, the degree of public concern, and the impact to Puget Sound.

Where are sites on the Hazardous Sites List located?

The majority of sites in Washington are located in urbanized areas along the I-5 corridor (see Figure 7). However, the HSL includes sites in each of the 39 Washington counties. Four counties each have more than 100 sites on the Hazardous Sites List: King (425); Pierce (194); Kitsap (130); and Snohomish (114).

Figures 7, 8, and 9 show the geographic distribution of sites on the HSL. See Appendix H for more site details, including location, ranking, and description.

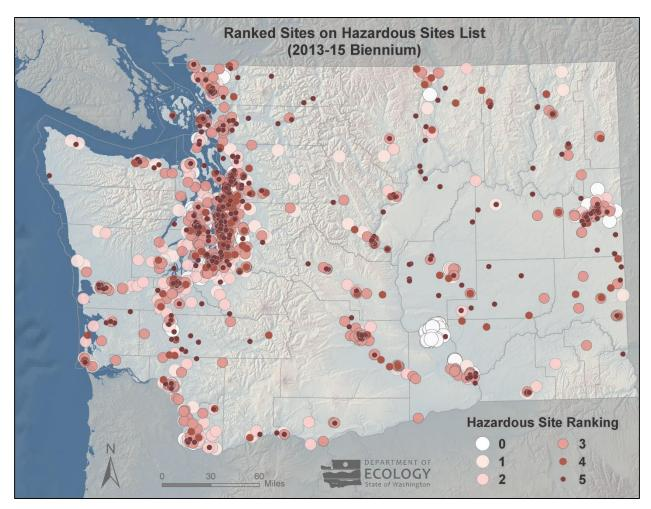


Figure 7: Location of ranked sites on Hazardous Sites List (July 2013-June 2015). See Appendix H for details.

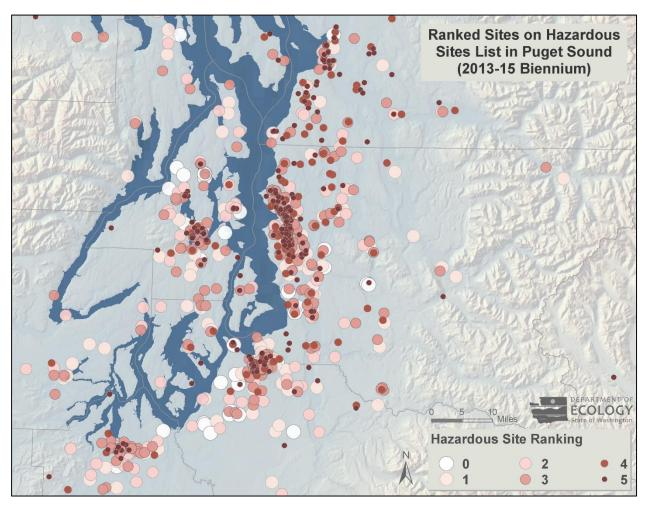


Figure 8: Close-up view of Figure 7: Ranked sites on Hazardous Sites List along Puget Sound (July 2013-June 2015). See Appendix H for details.

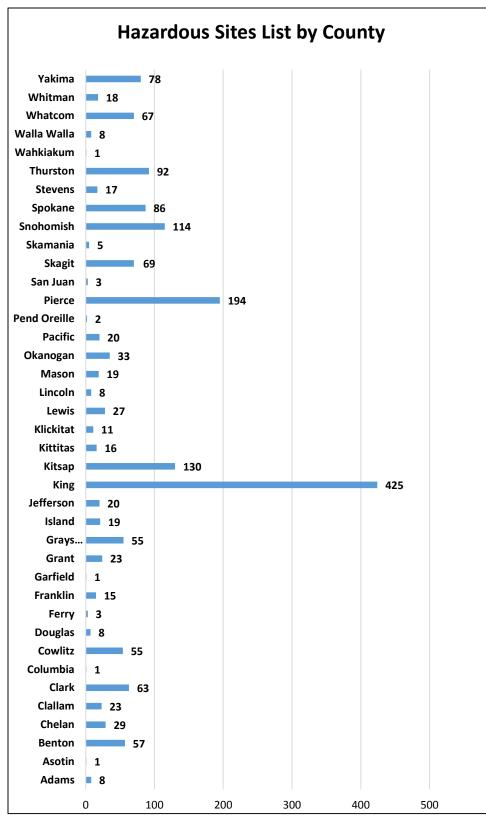


Figure 9: Hazardous sites by county

What types of sites are included on the Hazardous Sites List?

Sites can be described in terms of the type of industrial facility or activity responsible for the contamination. Ecology has classified each site using at least one of seventeen general site categories. Sites may have more than one category.¹⁰ Ecology has reviewed available site information to develop short descriptions for each site on the HSL. This information is presented in Appendix H.

Figure 10 summarizes current information on the distribution of industrial facilities and activities. Releases from underground storage tanks are the most frequent cause of contamination problems. More than half the sites on the HSL are associated with releases from gasoline stations and/or petroleum storage or refining facilities. The HSL also includes a large number of dry cleaners, metal manufacturing facilities, and landfills and hazardous waste facilities.

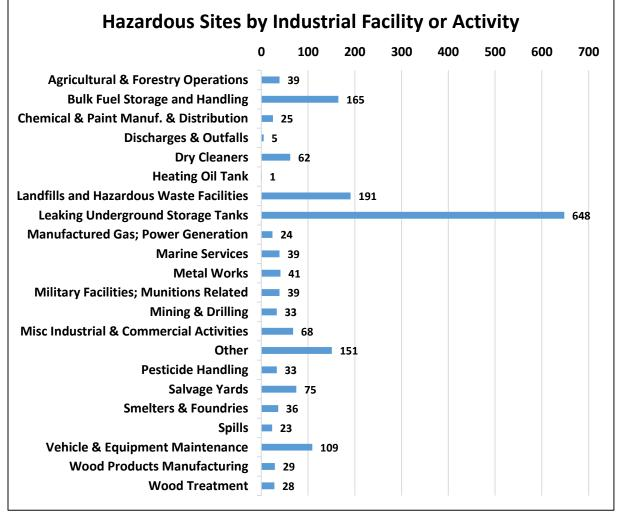


Figure 10: Hazardous sites by industrial facility or activity

¹⁰ Because some sites have multiple facilities or industrial activities, the total number of sites in Figure 10 exceeds the total number of sites on the HSL.

When have sites been added to the Hazardous Sites List?

Ecology began publishing the HSL in 1990. Since that time, Ecology has added an average of 80 new sites to the HSL each year, ranging from 42 to 212 sites each year. These sites are a subset of the approximately 200 to 300 newly-reported sites each year. The historic pattern of sites added to the list is shown in Figure 11.

The increase in new HSL listings beginning in 2013 is largely due to Ecology's decision to implement a pilot project that began in King County. A contractor's team developed an approach that lowered the unit costs associated with evaluating and ranking individual sites. Ecology is currently working with the contractor to develop tools and training that will implement the new methods in other regional offices and local health districts.

Ecology has also delisted or removed 332 sites from the HSL over the past 26 years (an average of 12.8 sites per year) through a formal NFA process. Note that this is just a subset of the 6,344 sites (average 244 sites/year) that have completed cleanup actions since the early 1990s. Many sites are not ranked prior to cleanup. Most sites entering the VCP and sites cleaned up at the II or SHA level are seldom ranked and added to the HSL.

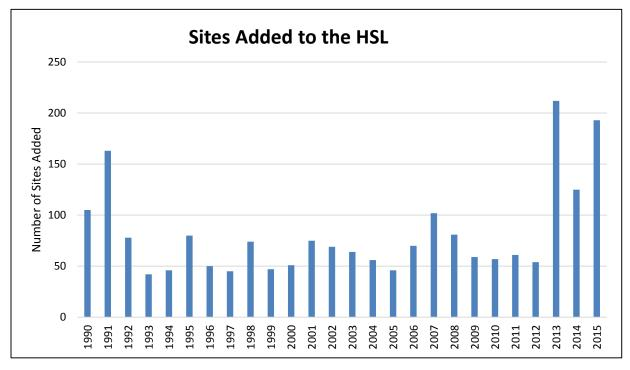


Figure 11: Additions to the Hazardous Sites List by year

Note: New HSL listings increased beginning in 2013 largely due to Ecology's pilot project with a contractor team to conduct Site Hazard Assessments (SHAs).

Chapter 5: State Funding of MTCA Site Cleanups

This chapter summarizes information on direct cleanup investments and direct site-specific cleanup investments, and includes the following information:

- The total amount of direct cleanup investments and direct site-specific cleanup investments, and all fund sources, including expenditures from STCA, LTCA, and ELSA.
- The amount of money recovered from potentially liable persons.

Tables in this chapter identify all Ecology contractual cleanup expenditures, capital and operating, which include fund sources other than MTCA. The data was extracted using the Agency Financial Reporting System (AFRS); Office of Financial Management (OFM); Ecology's 2013-15 Budget & Program Overview; and Ecology's internal cleanup database, the Integrated Site Management System (ISIS). See also Appendices C through G for financial information on individual sites.







Photos 3a, 3b, & 3c: Ecology worked with a group of PLPs to successfully extinguish a persistent subsurface fire at the Pasco Landfill Site. The fire was discovered in a disposal area containing mixed municipal wastes and tires. The work also included installation of a protective barrier wall around portions of a nearby repository (Zone A) containing approximately 35,000 drums of hazardous waste. All cleanup work is being performed on a cost recovery basis. Photo credit: Department of Ecology.

What information did Ecology use to prepare this section of the Biennial Report?

This chapter was prepared using fiscal information from the Agency Financial Reporting System (AFRS). It was supplemented with data from Ecology's Integrated Site Information System (ISIS) and Ecology's Contracts and Grants Payable (CGP) database. Additional information on the types of cleanup actions funded at individual sites was obtained from Ecology cleanup project managers.

To prepare this report, Ecology determined there are three broad categories of direct cleanup investments that could be identified and tracked with accounting codes. These categories are contracted work, remedial action loans, and remedial action grants.

Ecology is also reporting all fund sources used for site cleanup, even though the MTCA statute (RCW 70.105D.030(6)) only requires reporting on STCA, LTCA, and ELSA expenditures. There are three reasons for this decision:

- The Legislature has made budget decisions to directly transfer funds from the Model Toxics Control Act Accounts to the state General Fund. To continue cleanups State Building Construction Account money (General Obligation Bonds) were appropriated to continue the work. Including this fund source provides a more comprehensive picture of direct cleanup investments.
- 2. Other fund sources (such as federal grants) support cleanup work for sites on the HSL.
- 3. Including all sources of funding is more efficient for tracking all contract, grant and loan expenditures by project phase, rather than limiting that accounting to only a few fund sources.

What types of state expenditures are made on remedial actions?

Four of Ecology's environmental programs—Toxic Cleanup (TCP), Hazardous Waste and Toxics Reduction (HWTR), Nuclear Waste and Waste 2 Resources (W2R)—spent operating and capital budget funding appropriated by the Legislature. Some expenditures may qualify for cost recovery from potentially liable parties. MTCA requires that Ecology recover the costs from potentially liable persons (PLPs) incurred for conducting all remedial actions, as well as staff oversight of work conducted under order or consent decree. MTCA also authorizes the recovery of costs incurred for providing advice and assistance to customers who participate in the Voluntary Cleanup Program (VCP) where remedial actions are being conducted independently.

- Operating expenditures are used to:
 - <u>Oversee cleanups conducted under an order or decree</u>, including cleanups at contaminated industrial and commercial sites, closed landfills, and facilities permitted to treat, store, or dispose of dangerous waste. These costs are typically recovered from potentially liable parties.
 - <u>Provide advice and assistance to persons independently conducting cleanup</u>. These costs are recovered from the Voluntary Cleanup Program customers.
 - <u>Fund emergency actions and cleanups where sites are abandoned or have non-</u> <u>compliant owners</u>. When no potentially liable party can be found or the potentially liable party does not have resources to pay for the cleanup, these costs may never be recovered.
 - <u>Cleanup program support work not related to a specific site</u>, such as public information; policy, guidance and rule development; and a portion of clerical, financial, computer and other support staff. The MTCA rule limits Ecology's ability to recover most of these costs.
- Capital expenditures fund:
 - <u>Grants or loans to local governments</u>. Most of these are made through the Remedial Action Grant (RAG) program. This is Ecology's primary tool for helping local governments pay for the cleanup of contaminated sites. This program helps finance and speed up the cleanup process and allows more sites to be cleaned up through grants that provide up to 75% of project cost. The Remedial Action Grant program has also been used to provide up to 100% funding for small community local governments to conduct environmental investigations and site planning that facilitates remedial action and adaptive reuse for the prospective properties. This funding helps protect public and environmental health, creates jobs, and promotes economic development by allowing contaminated properties to be redeveloped.
 - State-led work on cleanups in programs that focused on Puget Sound and Eastern Washington, where sites are abandoned, have non-compliant owners, or where funds are needed to advance emergent cleanups. These costs could be recovered. But in many cases (because no potentially liable party can be found or the potentially liable party does not have resources to conduct the cleanup) these costs may never be recovered.

What funds were used in the 2013-2015 biennium to conduct remedial actions at sites?

Ecology spent a total of \$138.0 million in direct cleanup investments in the 2013-2015 biennium. Of that, \$130.0 million was spent on direct site-specific cleanup investments (state contracts, grants, and loans). The other \$8.0 million was spent on grants to local governments or organizations for cleanup-related work that is not at a specific cleanup site for Site Hazard Assessments, Integrated Planning Grants and Public Participation Grants. The fund sources and amounts are summarized in Table 6. The STCA, LTCA, and ELSA represent 76% of the total funds spent for state contracts, grants, and loans.

Fund Source	Grants	Operating	Capital	Total
STCA	\$0	\$455,000	\$24,120,000	\$24,575,000
LTCA	\$50,539,000	\$O		\$50,539,000
ELSA	\$3,396,000	\$1,069,000	\$24,723,000	\$29,188,000
State Building				
Construction Account	\$4,520,000	\$O	\$3,846,000	\$8,366,000
General Fund-				
Private/Local	\$0	\$804,000	\$O	\$804,000
General Fund-Federal	\$0	\$972,000	\$O	\$972,000
Recovered LUST	\$O	\$165,000	\$O	\$165,000
Cleanup Settlement				
Account	\$O	\$O	\$23,353,000	\$23,353,000
Total Direct Cleanup				
Investments	\$58,455,000	\$3,465,000	\$76,042,000	\$137,962,000
Cleanup Investments in				
SHAs and IPGs	(\$4,903,000)	\$0	\$O	(\$4,903,000)
PPGs	(\$3,396,000	\$O	\$O	(\$3,396,000)
Total Direct Site-Specific				
Cleanup Investments	\$50,156,000	\$3,465,000	\$76,042,000	\$129,663,000

Table 6: Direct cleanup investments for the 2013-2015 Biennium

LUST = Leaking Underground Storage Tanks

SHA = Site Hazard Assessments Grants

IPG = Integrated Planning Grants

PPG = Public Participation Grants

What percentage of the direct site-specific cleanup investments made during the 2013-2015 biennium were used to fund actions at highly-ranked sites?

The Model Toxics Control Act requires that Ecology establish a hazard ranking system. In the early 1990s, Ecology worked with the MTCA Science Advisory Board to develop a ranking system for hazardous waste sites known as the Washington Ranking Method (WARM).

This method is used to rank sites on a scale of one to five, with a score of one (1) representing the highest relative level of concern, and five (5) the lowest. As noted in Chapter 4, EPA Superfund sites included on the National Priorities List (NPL) are assigned a score of zero (0). The hazard ranking of a site is one factor that Ecology uses when deciding which sites should be prioritized for cleanup or grant funding. The distribution of funds is shown in Table 7 below.

During the 2013-2015 biennium, about 67% of Ecology's direct investments (state contracts, grants, and loans) were made at highly-ranked sites (i.e., Federal Superfund, Rank 1, and Rank 2 sites). Examples of direct investments at unranked sites include grants or contracts that are part of larger, multi-site cleanups in areas such as Bellingham Bay or Port Angeles; legislatively-directed provisos such as investments through the Port of Chelan at Cashmere Mill and dock removal at Chambers Bay; soil cleanup at school districts in central Washington; and technical support at Resource Conservation and Recovery Act (RCRA) corrective action sites.

Rank	Count	\$ Spent	% Spent	
Federal Superfund Sites (Rank = 0)	18	\$31,606,000	24%	
WARM Rank = 1	49	\$47,795,000	37%	
WARM Rank = 2	24	\$7,683,000	6%	
WARM Rank = 3	19	\$3,099,000	2%	
WARM Rank = 4	4	\$2,802,000	2%	
WARM Rank = 5	14	\$12,406,000	10%	
Not Ranked	70	\$24,272,000	19%	
Total	198	\$129,663,000	100%	

Table 7: Direct site-specific cleanup investments by site rank

What types of remedial actions were started and/or completed in 2013-2015?

Expenditures during the 2013-2015 biennium were used to conduct a wide range of activities, which can generally be classified as either investigations (such as testing of soil or groundwater) or cleanup. There have also been special appropriations made from MTCA accounts for land transactions or other legislatively-directed projects.

Ecology made \$138.0 million in direct cleanup investments (state contracts, grants, and loans) during the 2013-2015 biennium. Approximately 67% of the funds were expended on cleanup actions (\$92.5 million) and 33% on investigations and related activities, and special appropriations (\$45.5 million). Because AFRS has limitations on the level of detail that can be captured, these are best estimates of expenditures.

Table 8 summarizes expenditures for major categories of grants and contracts. The two major categories of expenditures are explained below:

- <u>Oversight Remedial Action Grants & Loans</u> help pay for local governments' cleanup of contaminated sites where the work is being conducted under an enforcement order, agreed order, or consent decree issued under MTCA. Cleanups conducted under order or decree issued by EPA under federal cleanup law are also eligible for these grants and loans. The grant expenditures for this category are detailed in Appendix C.
- <u>Ecology-Conducted or Contracted Expenditures</u> are for state-led work, primarily in Ecology's Eastern Washington Clean Sites Initiative, Cleanup Toxic Sites—Puget Sound, and ASARCO capital budget programs. All expenditures and projects for this category are detailed in Appendix E.
 - In Eastern Washington and Puget Sound, Ecology invests in sites that are abandoned; lack compliant owners; or leverage partnerships with other state agencies, tribes, local governments and liable parties. The projects range from Ecology-administered public works contracts for cleanup construction (e.g., Custom Plywood cleanup of \$10.5 million in Skagit County in 2013-15) to agreements supporting local governments (e.g., City of Yakima at Tiger Oil sites of more than \$500,000 in 2013-15).
 - Ecology leads the ASARCO smelter plume cleanups in Tacoma and Everett, as well as ASARCO mine site cleanups statewide. Again, the contract work ranges from large construction projects where Ecology directly conducts the cleanup, to interagency agreements with local health departments that provide education and outreach to communities affected by ASARCO contamination.

Remedial Action Grant Categories	Total Expenditures	
Oversight Remedial Action Grants & Loans	\$49,756,000	
Independent Remedial Action Grants	\$400,000	
Integrated Planning Grants	\$2,837,000	
Site Hazard Assessment Grants	\$2,066,000	
Sub-Total Remedial Action Grants and Loans	\$55,059,000	
Public Participation Grants	\$3,396,000	
Ecology-Conducted or Contracted Expenditures	\$79,507,000	
Total	\$137,962,000	

Table 8: Total Remedial Action expenditures

How much did Ecology spend in the various project phases of remedial actions in 2013-2015?

Second Engrossed Second Substitute Senate Bill (2E2SSB) 5296 outlined specific reporting requirements related to the phases of site cleanup. Specifically, it required the actual or estimated expenditures of funds for the following project phases:

- (1) Emergency or interim actions
- (2) Remedial investigation
- (3) Feasibility study and selection of a remedy
- (4) Engineering design and construction of the selected remedy
- (5) Operation and maintenance or monitoring of the constructed remedy.

Beginning with the 2013-2015 biennium, Ecology took steps to track cleanup project phases by developing accounting codes to track direct cleanup investments. There are financial system limitations to capturing all costs by phase, but contract expenditures and grants and loans by project phase can be captured.

- <u>Definition of direct cleanup investments by the state</u>. Ecology has determined there are three broad categories of direct cleanup investments and direct site-specific cleanup investments that can be tracked. These categories are:
 - Contracted work;
 - Remedial action loans; and
 - Remedial action grants
- <u>Staff-related costs for oversight of work under orders or decrees and to oversee contract</u> <u>work will continue to be tracked by site for cost recovery purposes</u>. These cannot be reported by cleanup project phase because the data cannot be tracked. The statewide accounting systems and Ecology's payroll system have account code structures that limit the detail and flexibility of coding and reporting.

Project Phase	Туре	Operating	Capital	Grants	Total	%
Site Hazard	Investigations	\$226,000	\$677,000	\$2,587,000	\$3,490,000	3%
Assessment						
Emergency &	Cleanup	\$228,000	\$1,305,000	\$5,207,000	\$6,740,000	5%
Interim Actions						
Remedial	Investigations	\$1,033,000	\$8,188,000	\$7,370,000	\$16,591,000	12%
Investigations						
Feasibility Study	Investigations	\$152,000	\$1,619,000	\$6,172,000	\$7,943,000	6%
& Remedy						
Selection						
Engineering	Cleanup	\$11,000	\$4,861,000	\$5,457,000	\$10,329,000	7%
Design						
Construction	Cleanup	\$570,000	\$43,290,000	\$27,713,000	\$71,572,000	52%
Post-	Cleanup	\$324,000	\$3,288,000	\$267,000	\$3,879,000	3%
Construction						
Operation and						
Maintenance or						
Monitoring						
Cleanup Program	Investigations	\$384,000	\$3,813,000	\$3,680,000	\$7,877,000	6%
Support						
Legislatively	Other	\$537,000	\$9,002,000	\$2,000	\$9,541,000	7%
Directed						
Investments &						
Other**						
Total		\$3,465,000	\$76,042,000	\$58,455,000	\$137,962,000	
Cleanup		\$1,133,000	\$52,743,000	\$38,644,000	\$92,520,000	67%
Investigations		\$1,795,000	\$14,297,000	\$19,809,000	\$35,901,000	26%
Other		\$537,000	\$9,002,000	\$2,000	\$9,541,000	7%

Table 9: Summary of expenditures for major project phases

** "Legislatively-Directed Investments & Other" includes agreements that Ecology entered into for the following types of projects:

- Legislature-directed investments include examples such as:
 - North Chambers Bay Dock removal;
 - o Land acquisitions at Port Gamble and on Maury/Vashon Island;
 - o Olympia oyster restoration; and
 - City of Warden drinking water wells.
- Other costs that are important to the Toxics Cleanup program work and individual projects, but not identified with a specific cleanup. Examples of this work include:
 - o Tribal liaison and public involvement work linked to the Puget Sound Initiative projects;
 - Contaminated site science, and management information sharing and course work with the Huxley College at Western Washington University;
 - Information technology investments in tools to calculate cleanup levels and support other cleanup work; and
 - Agreements with local health departments supporting work in the Tacoma Smelter Plume.

What Remedial Action Grants and Loans were provided to local governments during the 2013-2015 biennium?

Ecology provides funding to local governments that are investigating and cleaning up contaminated sites under the supervision of Ecology or EPA.

During the 2013-2015 biennium, local governments received funds from Ecology to pay for cleanup at 63 sites. Ecology provided one loan during this period to cover project costs for the Port of Ridgefield cleanup project.

Total grant and loan expenditures for the biennium were \$50.2 million. Expenditures for individual projects for the two-year period ranged from \$5,000 to \$11,618,000. The geographic distribution of these expenditures is shown in Figures 12 and 13. The expenditures for individual grants and loans are described in the RAG Financial Table (Appendix C).

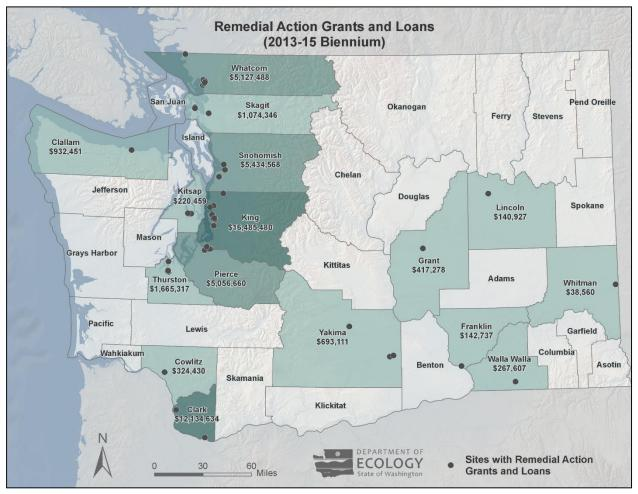


Figure 12: Expenditures at Remedial Action Grants and Loans sites (July 2013 to June 2015). See Appendix C for details.

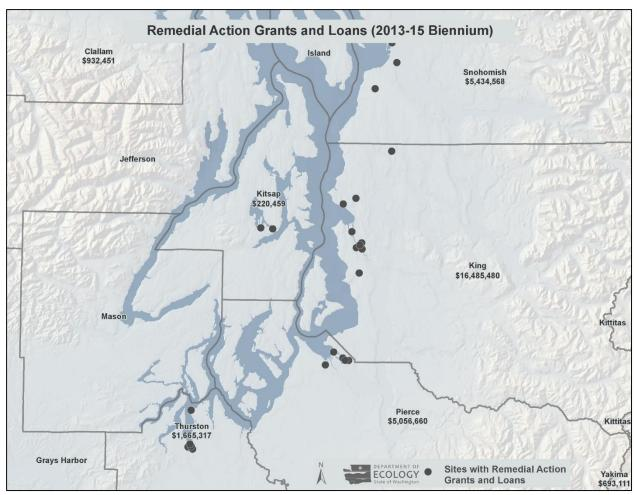


Figure 13: Close-up view of Figure 12. Distribution of Remedial Action Grants and Loans Expenditures at sites along Puget Sound (July 2013 to June 2015). See Appendix C for details.

What Site Hazard Assessment Grants were provided to local governments during the 2013-2015 biennium?

Site Hazard Assessment (SHA) grants are provided to local health districts that conduct initial investigations and site hazard assessments on behalf of Ecology. The results of these studies are used by Ecology to list and rank sites for the Hazardous Sites List.

During the 2013-2015 biennium, Ecology awarded SHA grants to 18 local health districts throughout Washington. Local agencies spent \$2.1 million during the 2013-2015 biennium. As shown in Appendix G (Site Hazard Assessment Grants Financial Table), individual grant expenditures ranged from \$3,000 to \$734,000.

What Integrated Planning Grants were provided to local governments during the 2013-2015 biennium?

Integrated Planning Grants (IPG) are provided to local governments to develop plans for the cleanup and reuse of properties that are currently abandoned or underused because of actual or perceived historic contamination. Adaptive reuse of a brownfield site can be a complicated undertaking, especially for smaller communities. IPGs can support local governments' efforts by helping pay for an integrated site plan that not only addresses cleanup, but assists with planning and financing elements for post-cleanup redevelopment. The resulting plans are often used to support requests for subsequent remedial action grants or loans, as well as clarify site conditions for potential private investments.

During the 2013-2015 biennium, local governments expended funds on 24 IPG projects. Project expenditures ranged from \$2,000 to \$200,000. Total IPG expenditures during the biennium were \$2,837,000.

The names, locations, and expenditures are shown in Figure 14. Additional details about these grants are provided in the Integrated Planning Grant Financial Table (Appendix D).



Figure 14: Expenditures at Integrated Planning Grant sites (July 2013 to June 2015). See Appendix D for details, including award biennium and grant descriptions.

What Public Participation Grants were provided during the 2013-2015 biennium?

Public Participation Grants (PPG) are awarded to not-for-profit public interest groups in order to involve and educate Washington residents about environmental issues. There are two types of PPGs:

- <u>Contaminated Site Projects</u> that are designed to encourage people to become involved in the investigation and cleanup of contaminated sites. Examples include community oversight of at the Hanford Site, Spokane River, and several sites near Puget Sound.
- <u>Waste Management Projects</u> that are designed to encourage citizen and business involvement in eliminating and reducing waste and toxics. Examples include providing low-income communities with information about home toxics reduction; developing statewide sustainability curriculum for education professionals; and providing information to businesses on waste reduction and reuse options.

During the 2013-2015 biennium, 36 organizations received PPGs. Project expenditures ranged from \$20,000 to \$120,000. Total PPG expenditures during the biennium were \$3.4 million. The names and expenditures for individual grants are summarized in the Public Participation Grant Financial Table (Appendix F).

Why were no grants awarded for Area-wide Groundwater or Safe Drinking Water Action projects during the 2013-2015 biennium?

Ecology did not receive any applications for area-wide groundwater projects during the 2013-2015 biennium. These grants provide funding to local governments to investigate groundwater contaminated by hazardous substances from multiple sites and facilitate the cleanup in these areas. In 2013, the Legislature made several changes to the area-wide groundwater grant provisions that are designed to increase the use of these grants.

Ecology received one application for a safe drinking water action project during the 2013-2015 biennium from the Lakewood Water District. No expenditures were made and the grant was continued into the 2015-17 biennium. Safe Drinking Water grants can provide safe drinking water to areas where a hazardous substance has contaminated public or private drinking water wells.

What direct investments were made at sites where Ecology conducted or contracted for remedial actions?

Ecology conducted and/or contracted for remedial actions at more than 129 sites during the 2013-2015 biennium. Total expenditures were \$79.5 million. (Note that this amount does not include Remedial Action Grant expenditures, which are presented in Table 8 of this chapter and in Appendix C.) These direct investment funds were used to conduct a wide range of activities that can generally be classified as:

- <u>Investigations</u>. 32% of the Ecology expenditures (\$25.6 million) were used to complete remedial investigations, feasibility studies, cleanup action plans and special appropriated projects.
- <u>Cleanup</u>. 68% of the Ecology expenditures (\$53.9 million) were used to conduct cleanup actions, interim actions or compliance monitoring/operation and maintenance of cleanup technologies (e.g. groundwater treatment systems).

The geographic distribution of Ecology site investments is shown in Figure 15. The expenditures for individual sites are detailed in the Ecology-Conducted and/or Contracted Site Work Financial Table (Appendix E).

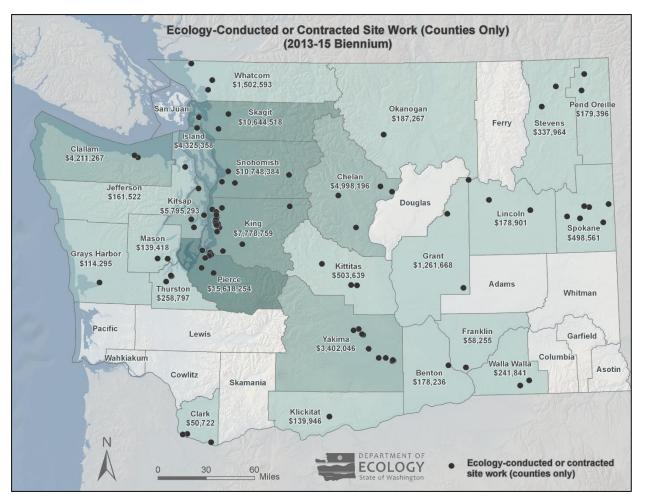


Figure 15: Ecology site investments in counties (July 2013 to June 2015). Note that the map identifies only those investments unique to counties. For a breakdown of all Ecology-conducted or contracted work that includes statewide cleanup efforts, see Appendix E.

How does site cost recovery from potentially liable parties and voluntary cleanup customers work?

Ecology recovers remedial action costs incurred under MTCA that can be reasonably attributed to individual sites. For cost recovery and Voluntary Cleanup Program oversight charges, the administrative rule, agency policy, and guidance documents describe what costs may be recovered and how the costs must be calculated. Costs are compiled and billed quarterly, with payment required within 30 days of billing. These costs include:

- Direct activities;
- Support for direct activities; and
- Any interest charges for past due payments.

If the person conducting the cleanup fails to make timely payments, Ecology has a number of tools to recover costs. These include:

- Contacting a corporation's registered agent who is responsible for receipt of important legal and tax documents.
- Working with other state agencies to apply refunds they may owe a PLP toward Ecology's costs.
- Using a collection agency.
- Using Ecology's lien authority under RCW 70.105D.055.
- Using Ecology's enforcement authority under RCW 70.105D.060.

How much was cost recovered in the 2013-2015 biennium?

Ecology recovered \$11.2 million in STCA funds during the 2013-2015 biennium. Table 10 summarizes the STCA cost recovery amounts for the biennium. Table 11 provides a partial listing of the invoiced cleanup costs for individual sites.

Because of AFRS limitations and the quarterly billing cycle, it is not possible to directly correlate expenditures in any given biennium with costs recovered in that biennium to determine if Ecology is meeting the statutory goal of recovering all costs reasonably attributable to sites. In some cases, cost recovery is delayed when Ecology contracts for cleanup work where the potentially liable person is financially viable but refuses to do the work or pay Ecology's oversight costs. For these reasons, a better determination of cost recovery success is made over several biennia after total expenditures and payments have been closed out for the site.

Source	Sites	Amount
Formal Site Cost Recovery*	249	\$9,118,000
Voluntary Cleanup Program sites	1,018	\$1,921,000
	(includes 2 multi-site agreements & other	
	technical assistance agreements**)	
Other (Oil, non-oil spills recovery)		\$176,000
Total STCA Cost Recovery		\$11,244,000

* Sites with cleanups being conducted under an order or decree, and sites with financially viable but potentially liable parties. This also includes the Nuclear Waste Program's cost recovery at the U.S. Ecology Site, which is deposited into the State Toxics Control Account.

**Multi-site and technical assistance agreements are included in these totals. Ecology has entered into two multi-site agreements to accelerate the cleanup of commercial gas station sites with the same liable company under an agreed-upon schedule. To date, about 150 sites have been included under the multi-site agreements.

Site	County	Cleanup Site ID (CSID)	Amount
Boeing Auburn	King	5049	\$734,729
Pasco Sanitary Landfill	Franklin	1910	\$464,864
Occidental Chemical (Tacoma)	Pierce	4326	\$429,054
Port Gamble Bay and Mill Site	Kitsap	3444	\$401,023
Camp Bonneville (Clark County)	Clark	11670	\$317,633
Boeing Everett	Snohomish	4534	\$294,819
Crowley Marine Service Inc., 8 th Avenue (Seattle)	King	2520	\$262,580
U.S. Ecology (Hanford Site)	Benton	160	\$256,452
Lower Duwamish Waterway (Seattle)	King	multiple	\$239,722
Port Angeles Rayonier Mill	Clallam	2270	\$229,745
Lora Lake Apartments (Burien)	King	2008	\$217,687
Pacific Wood Treating (Ridgefield)	Clark	3020	\$214,248
Glacier Northwest Inc. (Seattle)	King	599	\$212,126
General Electric (GE) Aviation (Seattle)	King	2446	\$171,312
Western Port Angeles Harbor	Clallam	11907	\$151,027
Black Sand Beach (Northport)	Stevens	2036	\$128,969
Millennium Bulk Terminal Longview	Cowlitz	11796	\$125,928
Georgia Pacific West Bellingham	Whatcom	2279	\$117,627
Cornwall Avenue Landfill (Bellingham)	Whatcom	220	\$111,571
Goldendale Aluminum	Klickitat	11797	\$110,607
Harris Avenue Shipyard (Bellingham)	Whatcom	193	\$97,498
BEI Georgetown (Seattle)	King	2622	\$92,857
Kimberly Clark Worldwide	Snohomish	2569	\$91,957
Port of Seattle Terminal 91 Tank Farm	King	2674	\$89,609
West of 4 th Avenue (Seattle)	King	12260	\$88,063

Table 11: 2013-2015 Formal site cost recovery, 25 highest dollar amounts invoiced

Chapter 6: Streamlining the Cleanup Process

What is Ecology doing to speed up cleanups?

Hazardous waste cleanups are expensive and complex. A site can take many years to clean up once it has been contaminated with toxic chemicals. The more complex the site, the longer cleanup can take. Three major factors determine the length of time for cleanup:

- The regulatory process used (Formal cleanups, where Ecology provides oversight, versus Independent cleanups, which are conducted by private parties with limited Ecology oversight);
- The nature of contaminants (i.e. how difficult they are to remediate); and
- The type of contaminated media (such as soil, groundwater or sediments).

Sites that take longer to clean up are typically those with contaminated surface or groundwater, or contaminated sediments along our fragile shorelines. Some field work can only be performed during certain seasons or periods of time. For example, work is often affected by winter storm events, and cleanups done in surface water may need to be scheduled around "fish windows" or endangered species migration. Additionally, cleanup efforts require coordinating and working with many parties, including local jurisdictions, tribes, and stakeholders. Public review may also be required throughout the cleanup process.

Hazardous waste cleanup efforts in Washington State are significant and measurable. Over 25 years of conducting cleanups under MTCA, more than 6,344 sites have been cleaned up, and cleanup actions have been initiated at more than 3,910 sites. These numbers show our progress and Ecology's commitment to find ways to streamline cleanups and put formerly unusable properties back into use faster. Toward this end, we have developed specific tools and policies that help accelerate the pace of cleanups while continuing to protect human health and the environment.

Model Remedies

To streamline the cleanup of sites with common categories, such as types of facility, hazardous substance, media, or geographic area, Ecology has defined and implemented standardized cleanup methods called "model remedies."

In the Asarco smelter plume regions of Tacoma and Everett, for example, Ecology developed four standard approaches that can be used to remediate lead- and arsenic-contaminated soils.

These model remedies should expedite the cleanup of thousands of properties in Western Washington.

In response to MTCA's 2013 legislative changes, Ecology has also developed seven standardized cleanup methods for sites that have only petroleum-contaminated soil. These model remedies will help speed up the selection of cleanup actions.

Advantages to using model remedies can be substantial. If a site meets the eligibility criteria and individual provisions for a particular model remedy, that cleanup method can be selected and implemented. Once the requirements for using a model remedy are met, it is not necessary to conduct a Feasibility Study or Disproportionate Cost Analysis. In addition, Ecology has the authority to waive fees for providing a written opinion on the cleanup if the facility qualifies for and appropriately uses a model remedy.

Guidance for model remedies for sites with petroleum-contaminated soil became effective in Fall 2015. Ecology has begun work on developing model remedies for sites with petroleum impacts to groundwater, and plans to release a draft for public review and comment in mid-2016.

For more information about model remedies, visit TCP's Model Remedy page at <u>http://www.ecy.wa.gov/programs/tcp/policies/model-remedies/index.html</u>

Integrated Planning Grants (IPGs)

TCP's Brownfields Program manages the Integrated Planning Grant (IPG) program as a key tool in meeting its goal to expedite the cleanup of brownfield properties. A brownfield site is an abandoned or underused property that is potentially contaminated by toxic waste, such as a former dry cleaner site or an abandoned gas station. The breadth of uncertainty surrounding such properties can prevent cleanups—and critical redevelopment—from happening.

Integrated Planning Grants can clear a path towards that redevelopment. These no-match grants help reduce uncertainties about the extent of contamination and other potential constraints on a site's future land uses <u>before</u> a community heavily invests its funds in cleanup. Communities empowered with more knowledge about their sites can confidently move forward on cleanup and development decisions. The flexible IPGs can also be tailored to suit the local government's needs: from conducting site assessments for soil or groundwater contamination, to developing integrated infrastructure and market-based plans that can help bring a community's vision to life.

For more information about TCP's Brownfields Program, visit <u>http://www.ecy.wa.gov/programs/tcp/brownfields/brownfields_hp.html</u>

Lean Process

In June 2012, Ecology's Toxic Cleanup Program launched a "Lean" process to examine how Remedial Action Grant funds are spent and how those dollars can be more effectively utilized. The analysis identified opportunities for streamlining the cleanup process and how to target funds more effectively. The goals of this review were to:

- Decrease the time it takes to remediate a contaminated site;
- Decrease the time it takes to spend RAG Program funds so these funds are put to work faster;
- Provide greater predictability in project schedules for studies and cleanup actions at formal sites (i.e., sites under Ecology oversight); and
- Return contaminated lands to productive use faster while still providing cleanups that are protective of human health and the environment.

Tools and Policies

Specific tools and policies have been developed through the Lean process that will help achieve faster cleanups:

- <u>Online toolkit for TCP Cleanup Project Managers</u>. The toolkit provides instructions and examples for Ecology staff. They are designed to promote consistent management of projects and avoid cleanup delays.
- <u>Tighter document review cycles for faster turnaround</u>. TCP has established a target of achieving a site's cleanup within five years. As part of this, TCP cleanup managers have a 45-day turnaround goal for reviewing key project documents.
- <u>Online Dashboard/Document Tracker</u> to manage sites that receive new grants. This is to enable TCP cleanup project managers to more efficiently monitor site deadlines, documents, and data.
- <u>Boilerplates and standardized documents for consistency</u>. These include standardized documents, such as order and decree and environmental covenant templates, and standard formats for studies and engineering analyses. This will result in less time for Ecology and grant recipients to develop documents, and yield quicker turnarounds by Ecology staff.

- <u>General Standards of Work and checklists.</u> Ecology is establishing five key project meetings during cleanups to ensure that data and analyses are completed as effectively as possible. Standards of work and checklists will ensure clear communications between all parties involved in the cleanup process during these five key project meetings: *Project Kickoff, Remedial Investigation Planning, Remedial Investigation Pre-Report Check-In, Feasibility Study Planning, and Cleanup Action Plan.*
- <u>In-house technical webinar series</u>. The webinar series is part of a professional development and training program at Ecology. It not only trains Ecology staff but allows staff to share knowledge with peers throughout the agency.
- <u>Conducted new trainings for cleanup project managers to improve their skills</u>. In November 2013, the Toxics Cleanup Program completed a first round of training for all cleanup project managers who are responsible for using MTCA. Approximately 100 staff in the agency, including cleanup project managers in the Toxics Cleanup Program, Waste 2 Resources, Hazardous Waste and Toxics Reduction Program, and Nuclear Waste Program, attended training on the new expectations for expediting site cleanups.
- <u>Updated policies and technical guidance</u>. Ecology is in the process of updating many of its cleanup policies and technical guidance. This includes our Voluntary Cleanup Program procedures, our cleanup standards tool called CLARC (Cleanup Levels and Risk Calculations), vapor intrusion guidance, and guidance for cleanup of petroleum contaminated sites.

Conclusion

MTCA has a powerful impact on our state. Since the law became effective in 1989, more than 6,344 toxic sites have been cleaned up under the law, either with MTCA funds paying for stateled cleanups or with Ecology oversight of privately-funded cleanups. That averages 244 completed cleanups per year, or 1 completed cleanup project every 1.5 days. Ecology continues to take steps and implement tools that will streamline the cleanup process even further.

While this progress is significant, much work remains to be completed. There are still more than 5,700 sites that require further investigation and cleanup. Washington State or site owners are currently performing cleanup efforts at nearly 4,000 sites. There are roughly 1,800 sites where investigations and cleanups have not been started, while the universe of sites continues to expand with 200 to 300 new sites reported to Ecology each year.

Cleanups under MTCA make a tremendous difference in our neighborhoods and environment. Remedial actions are recovering blighted shorelines, helping new recreational opportunities evolve, and encouraging the development of vibrant economic centers. Cleanup needs will



always exceed available funding. But through a combination of factors continued public funding, effective use of MTCA funds, streamlined cleanup processes, and collaboration with our partners—Ecology will continue its critical work to remove the threats of toxic waste from Washington State.

Photos 4a & 4b: Before and after photos (July 2013 and May 2014) of the former Custom Plywood site on Fidalgo Bay in Anacortes, Washington. Cleanup at the old mill site following a fire in 1992 is in the final stages after a massive removal and restoration effort. The shoreline is now an active and vital fish spawning and rearing location in Puget Sound. Photo credit: Department of Ecology.



This page left intentionally blank.

Appendix A: Summary of Appendices

Appendix A: Brief description of the different funding sources for contaminated site cleanups.

Appendix B: MTCA reporting requirements from RCW 70.105D.030(6).

Appendices C through G: Expanded financial tables for the MTCA Biennial Report 2013-15.

Appendix H: Hazardous Sites List (HSL) for the 2013-2015 Biennium.

Remedial Action Grants and Loans (Appendices C, D, and G)

Remedial action grants and loans are provided to local governments in Washington State to facilitate the cleanup of publicly-owned lands contaminated with hazardous substances, and to lessen the impact of such cleanups on local ratepayers.

The program was created by the Model Toxics Control Act (MTCA), Chapter 70.105D RCW and guided by Ecology's Chapter 173-322A WAC, Remedial Action Grants and Loans (RAG rule).¹¹

Funds for remedial action grants and loans come from a tax on hazardous substances. The Legislature appropriates funds from the MTCA accounts for remedial action grants and loans.

What types of remedial action grants or loans are available?

Ecology's RAG Program provides multiple funding opportunities to local governments. Following the 2013 legislative amendments to MTCA, Extended Grant Agreements were added to this list:

• <u>Extended Grant Agreements.</u> These grants are given to local governments for sites where the cleanup project exceeds \$20 million and occurs over multiple budget cycles. These extended grant agreements enable local governments to commit to long-term cleanups without tying up large amounts of grant funds. Such projects

¹¹ On August 29, 2014, the Department of Ecology repealed Chapter 173-322 WAC and adopted Chapter 173-322A WAC, Remedial Action Grants and Loans. The modified rule became effective on September 29, 2014.

would receive priority for funds. No Extended Grant Agreements were awarded during the 2013-2015 Biennium.

- <u>Oversight Remedial Action Grants.</u> (See Appendix C.) These grants provide funding to local governments that investigate and clean up hazardous waste sites under the supervision of Ecology or the U.S. Environmental Protection Agency under an order or decree.
- <u>Remedial Action Loans</u>. (See Appendix C.) Ecology can offer loans to local governments, primarily to help fulfill grant match requirements. Loans are considered by Ecology on a case-by-case basis depending on the financial need of the local government and its ability to pay over a period of time.
- <u>Independent Remedial Action Grants</u>. (See Appendix C.) These grants provide funding to local governments that investigate and clean up contaminated sites independently under the Voluntary Cleanup Program. The grants are primarily intended to encourage and expedite independent remedial actions by reimbursing local governments for voluntarily conducting these cleanups.
- <u>Integrated Planning Grants</u>. (See Appendix D). These grants encourage and expedite the cleanup and redevelopment of brownfield properties. They provide funding to local governments to conduct assessments of brownfield sites, and develop integrated plans that address not only the cleanup of these sites, but also their adaptive reuse.
- <u>Site Hazard Assessment Grants.</u> (See Appendix G.) These grants provide funding to local health departments and districts to conduct initial investigations and hazard assessments at sites on behalf of Ecology. The assessments confirm the type and level of contamination at sites identified on Ecology's Hazardous Sites List. Effective September 2014, this also includes work to assess and cleanup methamphetamine lab sites where hazardous substances have been released into the environment. *Methamphetamine Lab Site Assessment and Cleanup Grants* were eliminated as separate grants by the Legislature in 2013.¹²
- <u>Area-wide Groundwater Remedial Action Grants</u>. These grants provide funding to local governments that investigate known or suspected areas of area-wide

¹² Derelict Vessel Remedial Action Grants were also eliminated by the Legislature in 2013. The grants had provided funding to local governments that clean up and dispose of hazardous substances from abandoned or derelict vessels. This work is now funded primarily through the Department of Natural Resources' Derelict Vessel Removal Program.

groundwater contamination. No Area-wide Groundwater Remedial Action Grants were awarded during the 2013-2015 Biennium.

• <u>Safe Drinking Water Action Grants</u>. (See Chapter 5.) These grants help local governments, or local governments applying on behalf of a purveyor, provide safe drinking water to areas contaminated by or threatened by contamination from hazardous waste sites.

Ecology Conducted and/or Contracted Site Work Expenditures (Appendix E)

Appendix E describes the state-led work on both cleanups and programs that focus on Puget Sound and Eastern Washington, where sites are abandoned, have non-compliant owners, or where funds are needed to advance emerging cleanups.

Public Participation Grants (Appendix F)

Public Participation Grants (PPG) fund not-for-profit public interest groups to involve and educate Washington residents and business about environmental issues. There are two types of PPG projects:

- <u>Contaminated Site Projects</u>. These encourage people to become involved in the investigation and cleanup of contaminated sites. Examples include community involvement at the Hanford Site cleanup, Spokane River PCB contamination, and numerous Puget Sound cleanup sites.
- <u>Waste Management Projects</u>. These encourage citizen and business involvement in eliminating and reducing waste and toxics. Examples include providing low-income communities with information about home toxics reduction, and developing statewide sustainability curriculum for education professionals.

Public Participation Grants help Washington residents:

- Identify the causes, sources, and effects of pollution.
- Provide informed feedback during public comment periods on site cleanup plans.
- Become aware of how their activities affect the environment.
- Adopt responsible practices in their homes, schools, and businesses to prevent, reduce, or clean up pollution.
- Encourage the practical alternatives for reuse of materials currently going to disposal sites as waste.

This page left intentionally blank.

Appendix B: MTCA Biennial Reporting Requirements (RCW 70.105D.030(6))

(6) By December 1st of each odd-numbered year, the department must provide the legislature and the public a report of the department's activities supported by appropriations from the state and local toxics control accounts and the environmental legacy stewardship account. The report must be prepared and displayed in a manner that allows the legislature and the public to easily determine the statewide and local progress made in cleaning up hazardous waste sites under this chapter. The report must include, at a minimum:

(a) The name, location, hazardous waste ranking, and a short description of each site on the hazardous sites list, and the date the site was placed on the hazardous waste sites list; and

(b) For sites where there are state contracts, grants, loans, or direct investments by the state:

(i) The amount of money from the state and local toxics control accounts and the environmental legacy stewardship account used to conduct remedial actions at the site and the amount of that money recovered from potentially liable persons;

(ii) The actual or estimated start and end dates and the actual or estimated expenditures of funds authorized under this chapter for the following project phases:

(A) Emergency or interim actions, if needed;

(B) Remedial investigation;

(C) Feasibility study and selection of a remedy;

(D) Engineering design and construction of the selected remedy;

(E) Operation and maintenance or monitoring of the constructed remedy; and

(F) The final completion date.

This page left intentionally blank.

Appendix C: Remedial Action Grants (RAG) Financial Table

- See Chapter 5 for discussions about this table.
- Refer to Acronyms list at beginning of this report for acronyms found in this appendix.

County	Leg Dist	CSID	2013-15 Biennium Project Title	Grant Recipient	WARM Ranking	Remedial Action Grant Number	Grant Status	State Building Control Account	Local Toxics Control Account	Total	Brief Description of Work
Clallam	24	28	K-PLY Site	Port of Port Angeles	5	G1300086	Active	0	932,000	932,000	Grant for interim action to removed former plywood mill structures and stabilize site.
Clark	18	3020	Pacific Wood Treating Facility	Port of Ridgefield	1	G1200158	Active	0	2,209,000	2,209,000	Grant for groundwater recharge evaluation at former wood treater.
Clark	18	2482	Hambleton Mill	Port of Camas- Washougal	not ranked	G1400032	Active	0	517,000	517,000	Grant for RI/FS, engineering and operations and maintenance at former lumber mill.
Clark	18	3020	Pacific Wood Treating	Port of Ridgefield	1	G1400413	Active	0	8,889,000	8,889,000	Grant for RI/FS, engineering design, construction, operations and maintenance.
Clark	18	3020	Pacific Wood Treating	Port of Ridgefield	1	L1200004	Active	0	245,000	245,000	Loan covers costs for site assessment and investigations, feasibility study, cleanup actions and monitoring of former wood treating site.
Clark	18	3020	Pacific Wood Treating	Port of Ridgefield	1	L1400017	Active	0	275,000	275,000	Loan to provide match for RI/FS, engineering design, construction and operations and maintenance of former wood treating site.
Cowlitz	19	3111	Terry's Salvage	City of Kelso	2	G1400027	Active	0	324,000	324,000	Grant for engineering and design at a former salvage yard.
Franklin	16	1985	Bulk Fuel Terminal	Port of Pasco	1	G1400352	Active	15,000	62,000	77,000	Grant for engineering design and construction from historic bulk fuel storage.
Franklin	16	1985	Bulk Fuel Terminal	Port of Pasco	1	G1400354	Active	0	66,000	66,000	Grant for engineering design and construction from historic bulk fuel storage.
Grant	12, 13	1692	Ephrata Landfill	Grant County Public Works	5	G1200123	Active	0	417,000	417,000	Grant to fund RI/FS, interim actions including pumping groundwater at former hazardous waste landfill.
King	1	7906, 3013, 3051, 6240	Bothell Crossroads	City of Bothell	1	G1100263	Inactive	0	45,000	45,000	Grant for investigation and alternatives analysis of former sandblasting and leaking underground storage tank site; interim actions.
King	1	7906, 3013, 3051, 6240	Multisite agreement Bothell: Landing, Paint & Decorating, Riverside, Hertz, and Ultra Custom Cleaners	City of Bothell	1	G1400464	Active	0	1,266,000	1,266,000	Grant provides for RI/FS, design, construction and O & M on four Bothell sites from historic UST facilities and commercial operations.

County	Leg Dist	CSID	2013-15 Biennium Project Title	Grant Recipient	WARM Ranking	Remedial Action Grant Number	Grant Status	State Building Control Account	Local Toxics Control Account	Total	Brief Description of Work
King	11	1643	Lower Duwamish Waterway	Seattle Public Utilities	0	G0800558	Inactive	0	281,000	281,000	Grant to implement a two phase RI/FI and early action sediment cleanup. Contamination from multiple sites.
King	11	1643	Lower Duwamish Waterway	Seattle City Light	0	G0800584	Inactive	378,000	701,000	1,079,000	Grant to provide technical assistance in the oversight of RI/FS and administer the grant for the sediment cleanup. Contamination from multiple sites.
King	11	4765	North Boeing Field/Georgetown Steam Plant	King County International Airport	5	G0900086	Active	38,000	1,000	39,000	Grant to provide RI, project management, source control, interim actions and FS for the prevention of contamination of stormwater from industrial practices at these sites.
King	11	4765	North Boeing Field/Georgetown Steam Plant	Seattle City Light	5	G0900087	Inactive	0	9,000	9,000	Grant to provide RI, project management, source control, interim actions and FS for the prevention of contamination of stormwater from industrial practices at these sites.
King	11	4765	North Boeing Field/ Georgetown Steam Plant	Seattle Public Utilities	5	G0900088	Active	7,000	2,000	9,000	Grant to provide RI, project management, source control, interim actions and FS for the prevention of contamination of stormwater from industrial practices at these sites.
King	11	1324	South Park Landfill	Seattle Public Utilities	2	G0900217	Active	514,000	0	514,000	Grant for technical assistance work to plan the RI/FS and to develop a Cleanup Action Plan for this former municipal landfill. This includes the Construction QA and Health & Safety Plan. Also, includes development of project construction schedules and the engineering design analyses.
King	33	2008	Lora Lake Apartments	Port of Seattle	1	G1400395	Active	0	618,000	618,000	Grant for RI/FS, engineering design and cleanup construction at former drum recycling operation.
King	36	2674	Terminal 91	Port of Seattle	1	G1200174	Active	0	1,597,000	1,597,000	Grant to complete RI/FS and for interim actions and design of cleanup action at former bulk fuel storage facility

County	Leg Dist	CSID	2013-15 Biennium Project Title	Grant Recipient	WARM Ranking	Remedial Action Grant Number	Grant Status	State Building Control Account	Local Toxics Control Account	Total	Brief Description of Work
King	36	1385	Terminal 117	Port of Seattle	0	G1400397	Active	0	6,852,000	6,852,000	Grant for cleanup construction, operational and maintenance & monitoring.
King	43	2876	Gas Works Park	Seattle Public Utilities	1	G0900054	Active	192,000	437,000	629,000	Grant for design of capping project in northeast corner of park and source investigations at former coal gasification plant site.
King	11 34	1385	Terminal 117 of Lower Duwamish Waterway Superfund site	Port of Seattle	0	G1100254	Inactive	0	1,300,000	1,300,000	Grant for source control study and cleanups of contamination from former asphalt plant at Slip 4 & T- 117 plus RI/FS.
King	11,34 36,37	1643, 4765, 1385	LDW, T117, NBF/GTSP, Slip 4	Seattle City Light	5	G1400442	Active	0	1,676,000	1,676,000	Grant for FS, engineering design and construction and monitoring of contamination from former asphalt plant.
King	11,34 36,37	2732, 1643, 1385	Multisite agreement: Slip 4, Lower Duwamish, Terminal 117	Seattle Public Utilities	0	G1400516	Inactive	0	328,000	328,000	Grant provides for RI/FS, source control and cleanup at various sites in lower Duwamish Waterway.
King	11,34 36,37	2732, 1643, 1385	LDW, T117, Slip 4 old grant #G1400516	City of Seattle	0	EG150074	Active	0	5,000	5,000	Grant for multiple tasks in the Lower Duwamish Waterway site which include interim actions, a RI/FS, cleanup design and construction, and source control.
King	11,34 36,37	2732, 1643, 1385	LDW, T117, Slip 4 old grant #G1400516	City of Seattle	0	EG150079	Active	0	139,000	139,000	Grant for multiple tasks in the Lower Duwamish Waterway site which include interim actions, a RI/FS, cleanup design and construction, and source control.
King	11,34 36,37	2732, 1643, 1385	LDW, T117, Slip 4 old grant #G1400516	City of Seattle	0	EG150081	Active	0	99,000	99,000	Grant for multiple tasks in the Lower Duwamish Waterway site which include interim actions, a RI/FS, cleanup design and construction, and source control.
Kitsap	23, 26, 35	285	Former Chevron Port Washington Narrows	City of Bremerton, DCD	2	G0900223	Active	28,000	0	28,000	Grant for soil removal, treatment and sampling at former bulk fuel storage site.
Kitsap	26, 35	4487	Crownhill Elem School	Bremerton School District	not ranked	G1100201	Active	0	193,000	193,000	Grant for investigation, alternatives analysis and interim action to cleanup former dump site.
Lincoln	7	1949	South Wilbur	Lincoln County Public Works	1	G1400029	Active	0	141,000	141,000	Grant for pilot test monitoring of remediation technology at former UST facility.

County	Leg Dist	CSID	2013-15 Biennium Project Title	Grant Recipient	WARM Ranking	Remedial Action Grant Number	Grant Status	State Building Control Account	Local Toxics Control Account	Total	Brief Description of Work
Pierce	27	3405	Arkema Dunlap Mound	Port of Tacoma	1	G0900251	Active	209,000	1,302,000	1,511,000	Grant for removal of containment cell, RI/FS, soil sampling and analysis and installation of three monitoring wells at former chemical dump site.
Pierce	27	5897	Parcel 88	Port of Tacoma	3	G1200196	Active	0	13,000	13,000	Grant reimbursing Port for cleanup and Natural Resource Damage Restoration work and follow-up RI/FS at former waste handling facility.
Pierce	27	3405	Arkema Chemical Plant / Wypenn Parcel Site	Port of Tacoma	1	G1200434	Active	0	538,000	538,000	Grant to complete RI/FS and cleanup action plan and former chemical plant.
Pierce	27	2215	Kaiser Aluminum	Port of Tacoma	4	G1200484	Active	0	2,634,000	2,634,000	Grant work includes RI/FS work plan and report, draft cleanup action plan, interim action work plan and monitoring at former aluminum smelter.
Pierce	27	2395	Earley Business Center	Port of Tacoma	5	G1400043	Active	0	300,000	300,000	Grant for RI/FS and interim action for former shipyard.
Pierce	29	3310	Sauros Site	City of Tacoma	1	G1000104	Active	61,000	0	61,000	Grant for environmental investigation of former dry cleaner site.
Skagit	10	1671	Taxiway F	Port of Skagit County	not ranked	G0900246	Active	0	74,000	74,000	Grant to fund cleanup for former pesticide applicator operation.
Skagit	40	5174, 4846	Puget Sound Fidalgo Bay. Former: Scott Paper Mill, Shell Tank Farm, Log Haul Out, and Dakota Creek Industries.	Port of Anacortes	1	G1200297	Active	0	988,000	988,000	Grant for environmental investigation of former shipyard and to conduct an RI/FS at former bulk fuel storage facility.
Skagit	40	4846	Former Shell Tank Farm	Port of Anacortes	3	EG150176	Active	0	12,000	12,000	Grant to conduct RI/FS, draft CAP and cleanup construction have been conducted at this former bulk fuel storage facility. The Site will undergo post-construction monitoring which will involve sampling and analysis of groundwater from wells located in and down-gradient of the excavation area.
Snohomish	38	3862	Landfill Tire Fire	City of Everett	1	G0900083	Active	138,000	187,000	325,000	Grant for final cleanup of former landfill and tire fire site.

County	Leg Dist	CSID	2013-15 Biennium Project Title	Grant Recipient	WARM Ranking	Remedial Action Grant Number	Grant Status	State Building Control Account	Local Toxics Control Account	Total	Brief Description of Work
Snohomish	38, 44	2581, 3655, 3546, 934, 2146	Port Gardner Bay	Port of Everett	1	G1000347	Active	0	4,910,000	4,910,000	Grant for Phase II RI and design of interim action at former lumber mill.
Thurston	22	407	East Bay Redevelopment	Port of Olympia	2	G0900182	Active	30,000	93,000	123,000	Grant for RI/FS, cleanup and interim action plans including well installation and disposal of contaminated soils. Contamination from former timber industrial facilities
Thurston	22	4228	Solid Wood Incorporated at West Bay Park	City of Olympia	2	G0900218	Active	68,000	0	68,000	Grant for RI/FS and interim action plan for contaminated soil at former bulk fuel storage facility. Scope of work expanded to include finalizing the cleanup action plan.
Thurston	22	407	Hands on Museum	City of Olympia	2	G1100182	Inactive	0	60,000	60,000	Grant RI/FS draft cleanup action plans and to cover costs associated with construction plans and contaminated materials removal from former industrial facilities.
Thurston	22	723	Cascade Pole	Port of Olympia	1	G1300030	Active	0	110,000	110,000	Grant for construction of new ground water treatment plant, demolition of old treatment plan and completion of the final cleanup action plan for the upland port of this former wood treating site.
Thurston	22	2245	Budd Inlet Sediment Remediation	Port of Olympia	not ranked	G1300053	Active	1,105,000	0	1,105,000	Grant for source control investigation and investigation of sediment contamination around the Port Peninsula in Budd Inlet.
Walla Walla	16	2485	Sudbury Landfill	City of Walla Walla	not ranked	G1200173	Active	0	239,000	239,000	Grant to complete RI/FS and interim cleanup actions at older parts of an active municipal landfill.
Walla Walla	16	2485	Sudbury Landfill Area 5	Walla Walla	not ranked	EG150026	Active	0	29,000	29,000	Grant to conduct a remedial investigation and feasibility study for addressing contaminants in groundwater and sampling on-site and in down-gradient wells on adjacent property at older parts of an active municipal landfill.

County	Leg Dist	CSID	2013-15 Biennium Project Title	Grant Recipient	WARM Ranking	Remedial Action Grant Number	Grant Status	State Building Control Account	Local Toxics Control Account	Total	Brief Description of Work
Whatcom	42	1785	Weldcraft Steel and Marine	Port of Bellingham	1	G0400049	Active	7,000	49,000	56,000	Grant for environmental investigation and analysis of cleanup alternatives. Contamination from historic boatyard operations.
Whatcom	42	2012	I&J Waterway	Port of Bellingham	not ranked	G0500141	Active	0	120,000	120,000	Grant for environmental investigation and analysis of cleanup alternatives. Contamination from historic industrial operations.
Whatcom	42	219, 2373	Whatcom Waterway Site Remediation	Port of Bellingham	1	G0700287	Inactive	31,000	0	31,000	Grant for design and permitting of cleanup for Phase 1 areas of the site. Contamination from historic pulp bleaching operations.
Whatcom	42	193	Harris Ave Shipyard Site	Port of Bellingham	2	G0900104	Active	0	269,000	269,000	Grant for environmental investigation and analysis of cleanup alternatives. Contamination from historic shipyard operations.
Whatcom	42	63	Blaine Marina	Port of Bellingham	3	G1300048	Active	64,000	104,000	168,000	Grant for RI/FS and interim action at former bulk fuel storage and boat fueling facility.
Whatcom	42	2205	Westman Marine	Port of Bellingham	1	G1400034	Active	182,000	102,000	284,000	Grant for RI/FS, engineering design and cleanup construction and interim actions caused by historic marina operations.
Whatcom	42	219, 2373	Whatcom Waterway	Port of Bellingham	1	G1400368	Active	369,000	0	369,000	Grant for design and permitting of cleanup for Phase 1 areas of the site. Contamination from historic pulp bleaching operations.
Whatcom	42	3928	RG Haley	City of Bellingham	3	EG150075	Active	0	204,000	204,000	Grant for environmental investigation and analysis of cleanup alternatives, and interim action to stop petroleum seep. Contamination from historic wood treatment operations.
Whatcom	40, 42	3418	Central Waterfront	Port of Bellingham	2	G0900177	Active	526,000	0	526,000	Grant for environmental investigation and analysis of cleanup alternatives, and interim action to remove contaminated soil. Contamination from historic industrial operations.

County	Leg Dist	CSID	2013-15 Biennium Project Title	Grant Recipient	WARM Ranking	Remedial Action Grant Number	Grant Status	State Building Control Account	Local Toxics Control Account	Total	Brief Description of Work
Whatcom	40, 42	2279, 7330	Georgia Pacific Mill	Port of Bellingham	5	G0900178	Active	476,000	1,825,000	2,301,000	Grant for environmental investigation and analysis of cleanup alternatives, and interim actions to remove contaminated soil from two areas of the site. Contamination from historic industrial operations.
Whatcom	40, 42	220	Cornwall Avenue Landfill	Port of Bellingham	2	G0900180	Active	0	131,000	131,000	Grant for environmental investigation and analysis of cleanup alternatives, and design and permitting of cleanup. Contamination from historic municipal landfill.
Whatcom	40, 42	4606	Boulevard Park - South State Street Manufactured Gas Plant	City of Bellingham	1	G0900207	Active	39,000	0	39,000	Grant for environmental investigation and analysis of cleanup alternatives. Contamination from historic coal gasification plant.
Whatcom	40, 42	3928	R.G. Haley	City of Bellingham	3	G1100188	Active	0	603,000	603,000	Grant for environmental investigation and analysis of cleanup alternatives, and interim action to stop petroleum seep. Contamination from historic wood treatment operations.
Whatcom	40, 42	1897	Eldridge Municipal Landfill	City of Bellingham	not ranked	G1100200	Active	27,000	0	27,000	Grant for environmental investigation and analysis of cleanup alternatives, and cleanup to address small areas of buried contaminated soil and debris that remain following interim action. Contamination from historic municipal landfill.
Whitman	9	4973	Palouse Producers Site	City of Palouse	1	G1200435	Active	0	39,000	39,000	Grant to assist in groundwater monitoring of cleanup at former industrial and fuel storage facility.
Yakima	14	4919	Tiger Oil Nob Hill	City of Yakima	1	EG150046	Active	0	448,000	448,000	Grant for ongoing groundwater remediation and monitoring for this vacant, dilapidated and contaminated former gas station and commercial property.
Yakima	15	4863	Cream Wine Site	Port of Sunnyside	2	G1300116	Active	0	180,000	180,000	Grant for cleanup actions of soil groundwater and confirmational monitoring at former UST facility and industrial operations.

County	Leg Dist	CSID	2013-15 Biennium Project Title	Grant Recipient	WARM Ranking	Remedial Action Grant Number	Grant Status	State Building Control Account	Local Toxics Control Account	Total	Brief Description of Work
Yakima	15	11423	Sunnyside Municipal Airport	City of Sunnyside	not ranked	G1400351	Active	0	66,000	66,000	Grant for RI/FS, engineering design and cleanup construction at former pesticide mixing and storage site.
			Oversight Subtotals					4,504,000	45,255,000	49,759,000	

Indepen	dent Re	emedial	Action Grants								
Pierce	2, 28	5616	VCP Pierce County Fire District 21 VCP#SW0806 Graham Fire Rescue	Pierce County Fire District 21	not ranked	G1400333	Active	0	200,000	200,000	Cleanup of former UST facility.
Snohomish	21	6966	VCP Snohomish County Paine Field VCP # NW2235	Snohomish County Public Works	not ranked	G1300113	Inactive	0	200,000	200,000	Study and cleanup of former UST facility and maintenance shop
			Independent Remedial Action	n Subtotals				0	400,000	400,000	

Oversight and Independent Remedial Action Grants Grand Total	\$4,504,000	\$45,655,000	\$50,159,000	
--	-------------	--------------	--------------	--

Note: Totals may not add due to rounding.

This page left intentionally blank.

Appendix D: Integrated Planning Grants (IPG) Financial Table

- See Chapter 5 for discussions about this table.
- Refer to Acronyms list at beginning of this report for acronyms found in this appendix.

Integrated Planning Grants (IPG) Financial Table

County	Leg Dist	WARM Ranking (1 -5)	FSID	CSID	Project Title during 2013-15 Biennium	Grant Recipient	Remedial Action Grant No.	Start Date	End Date	State Share Amount (Grant Amount Awarded)	Local Toxics Control Account (LTCA) (174)	State Building Const. Account (SBCA) (057)	Expenditures during 2013-15 Biennium **	IPG Description
Chelan	12	not ranked	22496	11610	Saddle Rock	City of Wenatchee	G1300046	8/2/2012	12/30/2013	\$200,000	\$106,000	\$0	\$106,000	Integrated planning. RI/FS.
Clark	18	2	3612707	988	Weeks Property	City of Ridgefield	G1400559	01/01/2014	06/30/2015	\$72,000	\$71,000	\$0	\$71,000	Former Shell Gas Station. Environmental Assessment (Phase I & II / RI/FS). Redevelopment Planning (Implementation Strategy, Market Study, Financial Analysis, Developer/Stakeholder Outreach, Public Involvement, Strength/Weaknesses/Opportuniti es/Threats Analysis, Cost-benefit Analysis). Soil & GW COC: BTEX.
Clark	18	not ranked	N/A	N/A	Bus Barn	City of Ridgefield	G1400560	01/01/2014	06/30/2015	\$72,000	\$71,000	\$0	\$71,000	Environmental Assessment (RI/FS work). Redevelopment Planning (Market Study). COC: lead, fuels, solvents.
Clark	18	3	8100630	4099	Park Laundry, Weeks/ Wertz properties	City of Ridgefield	G1400561	01/01/2014	06/30/2015	\$57,000	\$43,000	\$0	\$43,000	Environmental Assessment (RI/FS work). Redevelopment Planning (Market Study). Soil & GW COC: VOCs and PCE.
Clark	17	not ranked	20708	2827	Fleischer Property	Clark County Environ- mental Services	G1400585	02/01/2014	06/30/2015	\$200,000	\$146,000	\$0	\$146,000	Environmental Assessment (RI/FS work). Redevelopment Planning (Market Study, Reuse Analysis Planning).
Cowlitz	19	2	74599527	3111	Terry's Salvage	City of Kelso	G1100285	3/1/2011	6/30/2013	\$200,000	\$54,000	\$0	\$54,000	Environmental Assessment (RI/FS work). Redevelopment Planning (Market Study, Reuse Analysis Planning).

•			-	•	•									
County	Leg Dist	WARM Ranking (1 -5)	FSID	CSID	Project Title during 2013-15 Biennium	Grant Recipient	Remedial Action Grant No.	Start Date	End Date	State Share Amount (Grant Amount Awarded)	Local Toxics Control Account (LTCA) (174)	State Building Const. Account (SBCA) (057)	Expenditures during 2013-15 Biennium **	IPG Description
Franklin	16	1	579	1985	Port of Pasco Marine Terminal	Port of Pasco	G1300100	10/01/2012	6/30/2015	\$189,000	\$142,000	\$0	\$142,000	Cleanup Alternatives Analysis & Redevelopment Assessment (Financing Options Analysis, Risk Management, Property Conditions Studies, Redevelopment Strategy). GW COC- TPH, BTEX, VOCs, CPAHs, Arsenic, Lead, Naphthalene. Soil- TPH BTEX, Aliphayics, Aromatic, PCE, Naphthalene. (RA- Integrated Planning Agreement - Signed 04/09/2013)
Grays Harbor	19	not ranked	1126	4987	Aberdeen Sawmill	Grays Harbor Historical Seaport Authority	G1400582	10/01/2013	5/31/2015	\$200,000	\$147,000	\$0	\$147,000	Work on sediments and upland portions of the site. Environmental Assessment (RI/FS work). Redevelopment Planning (Master Plan and Market Study). Soil & GW COC- PCP. Sediment COC- Butyl-benzyl phthalate, Dioxins.
Grays Harbor	19	1	2472930	2803	Pakonen Boatyard	Grays Harbor Historical Seaport Authority	G1400583	03/01/2014	5/31/2015	\$190,000	\$96,000	\$0	\$96,000	Environmental Assessment (RI/FS work). Redevelopment Planning (Market Study, Physical Conditions Assessment, Implementation and Funding Strategy, Community Involvement Plan). Metals in sediments.
King	30, 31, 47	3	2018	5049	Boeing Auburn Algona	City of Auburn	G1400334	05/01/2013	06/30/2015	\$186,000	\$122,000	\$0	\$122,000	Environmental Assessment (RI/FS work, Research Interviews). Redevelopment Planning (Market Study, Economic Impact Evaluation, GIS Analysis, Community Involvement).

Integrated Planning Grants (IPG) Financial Table

Integ	rated	Planni	ng Gran	ts (IPG	6) Finano	cial Table	•							
County	Leg Dist	WARM Ranking (1 -5)	FSID	CSID	Project Title during 2013-15 Biennium	Grant Recipient	Remedial Action Grant No.	Start Date	End Date	State Share Amount (Grant Amount Awarded)	Local Toxics Control Account (LTCA) (174)	State Building Const. Account (SBCA) (057)	Expenditures during 2013-15 Biennium **	IPG Description
King	33	not ranked	65773341	12325	Betty Brite Cleaners (aka Pancake Chef Property)	City of Seatac	G1400486	11/01/2013	6/30/2015	\$200,000	\$135,000	\$0	\$135,000	Property is included in the City's South 154th St Station Area Action Plan area. Planning 40%. RI 50%. FS 10%. Environmental Assessment (Phase II/RI/FS work.) Redevelopment Planning (Market Assessment, Financial Analysis, Stakeholder Interviews, Urban Land Institute Technical Assistance Workshop, community outreach meeting, etc. Implementation strategy report incorporating cleanup remedy and redevelopment. Plan to develop transit oriented development. TOD. IPG help City explore options to remediate contamination while implementing TOD.
Lincoln	13	4	8112045	5451	Rearden Gas Station, East Broadway	Town of Reardan	G1400350	07/01/2013	12/31/2014	\$200,000	\$188,000	\$0	\$188,000	Environmental Assessment (RI/FS work). Redevelopment Planning (Cleanup and Redevelopment Implementation Strategy Report).
Mason	35	2	1185	2537	Goose Lake (1 of 2)	City of Shelton	G1400047	07/01/2013	06/30/2015	\$171,000	\$0	\$16,000	\$16,000	Address hazardous substances resulting from operations of calcium sulfite pulp mill owned by Rayonier, a variety of liquid and solid waste generated from the operations. Develop and implement RI/FS. Further investigate presence of potential COC such as heavy metals, PAHs, PCBs, and dioxins in both lake and disposal lagoons, and periodically in selected groundwater monitoring wells.

Integrated Planning Grants (IPG) Financial Table	
--	--

County	Leg Dist	WARM Ranking (1 -5)	FSID	CSID	Project Title during 2013-15 Biennium	Grant Recipient	Remedial Action Grant No.	Start Date	End Date	State Share Amount (Grant Amount Awarded)	Local Toxics Control Account (LTCA) (174)	State Building Const. Account (SBCA) (057)	Expenditures during 2013-15 Biennium **	IPG Description
Mason	35	2	1185	2537	Goose Lake (2 of 2)	City of Shelton	G0800504	7/1/2007	6/30/2013	\$200,000	\$0	\$2,000	\$2,000	Address hazardous substances resulting from operations of calcium sulfite pulp mill owned by Rayonier, a variety of liquid and solid waste generated from the operations. Develop and implement RI/FS. Further investigate presence of potential COC such as heavy metals, PAHs, PCBs, and dioxins in both lake and disposal lagoons, and periodically in selected groundwater monitoring wells.
Pend Oreille	7	not ranked	15428546	N/A	Pend Oreille Mine Site	Pend Oreille County	G1200329	12/01/2011	06/30/2013	\$196,000	\$39,000		\$39,000	Integrated planning. (RA - IP, signed 02/04/2012)
Skagit	40	not ranked	20859	12482	Quiet Cove	Port of Anacortes	G1400353	11/01/2013	06/30/2015	\$200,000	\$196,000	\$0	\$196,000	Environmental Assessment (RI/FS work). Redevelopment Planning (Market Study, Infrastructure Analysis, Regulatory Analysis, Redevelopment Workplan/Implementation Strategies, Geotechnical Considerations).
Skagit	39	not ranked	65415931	10048	Northern State Hospital	Port of Skagit County	G1400546	03/01/2014	06/30/2015	\$200,000	\$200,000	\$0	\$200,000	Northern State Hospital IPG: Tasks - Planning 64%, RI 28%, FS 8 %. Environmental Assessment and Redevelopment Planning (Market Study, Architectural Study). Former hospital site. About 226 acres. Many government stakeholders involved in assessing and planning redevelopment of this site. Significant public/community outreach conducted.

Integrated Planning Grants (IPG) Financial Table

County	Leg Dist	WARM Ranking (1 -5)	FSID	CSID	Project Title during 2013-15 Biennium	Grant Recipient	Remedial Action Grant No.	Start Date	End Date	State Share Amount (Grant Amount Awarded)	Local Toxics Control Account (LTCA) (174)	State Building Const. Account (SBCA) (057)	Expenditures during 2013-15 Biennium **	IPG Description
Snohomi sh	38	not ranked	22103	12515	Water- front Property, Geddes Marina	City of Marysville	G1400515	11/01/2013	6/30/2015	\$200,000	\$143,000	\$0	\$143,000	Environmental Assessment (RI/FS work). Redevelopment Planning (Community Involvement, Market Analysis, Physical Site Assessment, Developer engagement options, Implementation Strategy).
Snohomi sh	38	4	9	7329	Kimberly Clark World- wide	Port of Everett	G1400028	03/01/2013	12/31/2014	\$200,000	\$170,000	\$0	\$170,000	Complete site assessment & planning activities needed to coordinate cleanup activities. Earlier sampling ID'd petroleum & metals in soil & groundwater. Wood waste, metals, PAHs, PCBs, VOCs, and dioxin/furans.
Spokane	3	not ranked	19213533	N/A	University District	City of Spokane	G1400031	06/01/2013	06/30/2015	\$200,000	\$174,000	\$0	\$174,000	Former gas station. Phase I & II ESA. Redevelopment Planning (Cleanup and Redevelopment Implementation Strategy Report).
Thurston	22	not ranked	N/A	N/A	WA Dept. of Fish & Wildlife Property	Port of Olympia	G1300114	08/01/2012	01/01/2014	\$200,000	\$154,000	\$0	\$154,000	Conduct pre-purchase Phase II to ID areas of contamination on the properties in need of remediation and facilitate development.
Thurston	22	not ranked	N/A	N/A	Tumwater Brewery	City of Tumwater	G1400030	05/01/2013	6/30/2015	\$200,000	\$149,000	\$0	\$149,000	Phase I & II ESA. Redevelopment Planning (Market Feasibility Study, Redevelopment Analysis, Physical Site Conditions Assessment, Environmental Conditions Assessment, Historical Artifact Survey, SEPA EIS).
Walla Walla	16	not ranked	1747458	2238	Burdine- Tausick Landfill	City of Walla Walla	G1200172	10/01/2011	12/31/2014	\$200,000	\$72,000	\$0	\$72,000	Site characterization studies. Consolidate existing planning documents. Prepare several conceptual development scenarios including a site investigation plan, topographic survey update, landfill gas assessment and stormwater study.

County	Leg Dist	WARM Ranking (1 -5)	FSID	CSID	Project Title during 2013-15 Biennium	Grant Recipient	Remedial Action Grant No.	Start Date	End Date	State Share Amount (Grant Amount Awarded)	Local Toxics Control Account (LTCA) (174)	State Building Const. Account (SBCA) (057)	Expenditures during 2013-15 Biennium **	IPG Description
Yakima	15	not ranked	450	12095	Boise Cascade Mill	City of Yakima	G1400048	04/01/2013	06/30/2015	\$200,000	\$200,000	\$0	\$200,000	Site analysis to determine nature and extent of contamination and needed remediation. Includes review of all known related studies and information of the site. Pre-purchase due diligence Previous studies identified iron & manganese, diesel & motor oil, localized cadmium, chromium, benzene, naphthalene.

Note: Totals may not add due to rounding.

**Grant expenditures can cross biennia. Some grants had expenditures in the 2011-13 biennium which would not reflect on this table. Other grants may have expenditures in the 2015-17 biennium.

Integrated Planning Grants (IPG) Financial Table

This page intentionally left blank.

Appendix E: Ecology-Conducted and/or Contracted Site Work Financial Table

- Site status reflects information in Ecology's Integrated Site Information System (ISIS) database as of June 30, 2015.
- See Chapter 5 for discussions about this table.
- Refer to Acronyms list at beginning of this report for acronyms found in this appendix.

FSID: 7883579
Total I All Funds
236 \$178,23
FSID: 2016
Total All Funds
21 \$4,364,66
FSID: 4713169
Total I All Funds
942 \$133,94
FSID: 615
826 \$33,32
_
al ta 5,8

	SCHOOLDIST AL	letic Complex		Sta	tus: Awaiting	Cleanup	Rank:	LD: 12	CSID:	12103	FSID: 571
Activities / Ph	ase: Construc	tion, Other-Non	Cleanup, Reme	edial Investigatio	ns						
Operating GF - Pvt/Local	Operating GF - Federal	Operating Recovered LUST	Operating STCA	Operating ELSA	Operating Subtotal	Capital State Building	Capital CSA	Capital STCA	Capital ELSA	Capital Subtotal	Total All Funds
					\$C			\$466,266	\$0	\$466,266	\$466,20
Clallam Co	ounty										
Site: PORT A	NGELES CITY C)F		Sta	tus:		Rank:	LD:	CSID:	-99031	FSI
Activities / Ph	ase: Construc	tion									
Operating GF - Pvt/Local	Operating GF - Federal	Operating Recovered LUST	Operating STCA	Operating ELSA	Operating Subtotal	Capital State Building	Capital CSA	Capital STCA	Capital ELSA	Capital Subtotal	Total All Funds
					\$0				\$3,999,100	\$3,999,100	\$3,999,1
Site: PORT A	NGELES RAYO	NIER MILL SITE		Sta	tus: Cleanup	Started	Rank: 2	LD: 24	CSID	: 2270	FSID:
Activities / Ph	ase: Feasibilit	y Study & Reme	dy Selection, C	ther-Non Cleanu	up, Remedial In	vestigations					
Operating GF - Pvt/Local	Operating GF - Federal	Operating Recovered LUST	Operating STCA	Operating ELSA	Operating Subtotal	Capital State Building	Capital CSA	Capital STCA	Capital ELSA	Capital Subtotal	Total All Funds
					\$0	D		\$73,013	\$0	\$73,013	\$73,01
Site: PSI Port	Angeles (Areav	vide)		Sta	tus:		Rank:	LD:	CSID:	-99001	FSI
	Angeles (Areav ase: Other-No		jram Support	Sta	tus:		Rank:	LD:	CSID:	-99001	FSI
Activities / Ph			gram Support Operating STCA	Sta Operating ELSA	tus: Operating Subtotal	Capital State Building	Rank: Capital CSA	LD: Capital STCA	CSID: Capital ELSA	-99001 Capital Subtotal	FSI Total All Funds

Site. WESTER	N PORT ANGE	LES HARBOR		Stat	us: Cleanup S	Started	Rank:	LD: 24	CSID:	11907	FSID: 1889
Activities / Pha	ase: Other-No	n Cleanup, Prog	gram Support, Re	emedial Investig	ations						
Operating GF - Pvt/Local	Operating GF - Federal	Operating Recovered LUST	Operating STCA	Operating ELSA	Operating Subtotal	Capital State Building	Capital CSA	Capital STCA	Capital ELSA	Capital Subtotal	Total All Funds
					\$0			\$130,311	\$0	\$130,311	\$130,31
Clark Cour	nty										
Site: Burlingto	on Environment	al LLC Washou	ugal	Stat	us: Cleanup S	Started	Rank: 1	LD: 18	CSID:	2796	FSID: 107
Activities / Pha	ase: Feasibility	y Study & Reme	edy Selection								
Operating GF - Pvt/Local	Operating GF - Federal	Operating Recovered LUST	Operating STCA	Operating ELSA	Operating Subtotal	Capital State Building	Capital CSA	Capital STCA	Capital ELSA	Capital Subtotal	Total All Funds
			\$2,914		\$2,914	ł			\$0	\$0	\$2,91
Site: Frontier	Hardchrome			Stat	us: Cleanup S	Started	Rank: 0	LD: 49	CSID): 535	FSID: 19
Activities / Pha	ase: Other-No	n Cleanup, Post	t-Construction O	peration & Main	t/Monitoring						
Operating GF - Pvt/Local	Operating GF - Federal	Operating Recovered LUST	Operating STCA	Operating ELSA	Operating Subtotal	Capital State Building	Capital CSA	Capital STCA	Capital ELSA	Capital Subtotal	Total All Funds
					• · · · · ·				¢o		\$47,48
			\$47,482		\$47,482				\$0	\$0	φ47,4C
Site: Vancouv	er Port of NuSta	ar Cadet Swan		Stat	\$47,482		Rank: 1	LD: 49		\$0 3450	
	er Port of NuStanse: Other-No			Sta			Rank: 1	LD: 49			FSID: 102
Activities / Pha				Star Operating ELSA			Rank: 1 Capital CSA	LD: 49 Capital STCA			

Sito: Dagas I	andfill NPL Site			Cto.	us: Cleanup S	Started	Rank: 0	LD: 9	000	: 1910	FSID: 57
					· · ·	started	Rank: U	LD: 9	CSID	: 1910	FSID: 57
Activities / Ph	ase: Feasibility	/ Study & Reme	edy Selection, Ot	her-Non Cleanu	р						
Operating GF - Pvt/Local	Operating GF - Federal	Operating Recovered LUST	Operating STCA	Operating ELSA	Operating Subtotal	Capital State Building	Capital CSA	Capital STCA	Capital ELSA	Capital Subtotal	Total All Funds
			\$58,255		\$58,255				\$0	\$0	\$58,25
Grant Cou	nty										
Site: Frontier	Corner			Sta	us: Cleanup S	Started	Rank:	LD:	CSID:	12736 F	SID: 544457
Activities / Ph	ase: Construct	ion, Other-Non	Cleanup								
Operating GF - Pvt/Local	Operating GF - Federal	Operating Recovered LUST	Operating STCA	Operating ELSA	Operating Subtotal	Capital State Building	Capital CSA	Capital STCA	Capital ELSA	Capital Subtotal	Total All Funds
					\$0				\$28,923	\$28,923	\$28,92
	N CITY WATER S		S4&5	Sta	us: Cleanup S	Started	Rank: 3	LD: 13	CSID	: 1618 F	SID: 280240
Activities / Ph			vestments, Other						0015		0101 2002 10
	-						0 1 1	0 11 1	• • • • •	• * • •	
- Pvt/Local	Operating GF - Federal	Operating Recovered LUST	Operating STCA	Operating ELSA	Operating Subtotal	Capital State Building	Capital CSA	Capital STCA	Capital ELSA	Capital Subtotal	Total All Funds
					\$0				\$1,232,746	\$1,232,746	\$1,232,74
Grave Har	bor County			1							
•	bor County	ig and Wishka	Ih site assessm	ent Sta	1		Rank:		CSID	-99022	ESID
Site: City of A	berdeen - Whiti	-			tus:		Rank:	LD:	CSID:	-99022	FSIE
Site: City of A	berdeen - Whitin ase: Site Haza	ard Assessment/	/Initial Investigati	ion							
Site: City of A	berdeen - Whiti	-			tus: Operating Subtotal	Capital State Building	Rank: Capital CSA	LD: Capital STCA	CSID: Capital ELSA	-99022 Capital Subtotal	FSIE Total All Funds

Site: GRATS	HARBOR COUN	TY PUD 1 MAII	NT YARD	Sta	atus: Cleanup S	Started	Rank: 1	LD: 19	CSID:	6389 FS	ID: 6215419
Activities / Pha	ase: Construct	tion									
Operating GF - Pvt/Local	Operating GF - Federal	Operating Recovered LUST	Operating STCA	Operating ELSA	Operating Subtotal	Capital State Building	Capital CSA	Capital STCA	Capital ELSA	Capital Subtotal	Total All Funds
			\$50,000		\$50,000				\$0	\$0	\$50,00
Island Cou	inty										
Site: CORNET	BAY MARINA			Sta	atus: Cleanup S	Started	Rank: 5	LD: 10	CSID:	5048	FSID: 20
Activities / Pha	ase: Construct Maint/Mo		g Design, Feasil dial Investigation		emedy Selection	, Other-Non Cle	anup, Post-Co	onstruction Oper	ation &		
	Operating GF	Operating	Operating	Operating ELSA	Operating Subtotal	Capital State Building	Capital CSA	Capital STCA	Capital ELSA	Capital Subtotal	Total All Funds
- Pvt/Local	- Federal	Recovered LUST	STCA	ELSA	Subtotal	Danang					
Jefferson (Site: IRONDA	\$878 County LE IRON & STEI	LUST EL PLANT FOR	\$98 RMER	Sta	\$975 atus: Cleanup \$	Started	Rank: 1	\$162,109 LD: 24	\$4,162,274 CSID:	\$4,324,383	
Jefferson Site: IRONDA Activities / Pha	\$878 County	LUST EL PLANT FOR tion, Other-Non Operating Recovered	\$98 RMER	Sta	\$975 atus: Cleanup \$	Started	Rank: 1 Capital CSA	· · /			\$4,325,35 ID: 9527551 Total All Funds
Jefferson Site: IRONDA Activities / Pha Operating GF	\$878 County LE IRON & STEI ase: Construct Operating GF	LUST EL PLANT FOR tion, Other-Non Operating	\$98 RMER Cleanup, Post-C Operating	Sta Construction Op Operating	\$975 atus: Cleanup \$ peration & Maint/ Operating	Started Monitoring Capital State Building	Capital	LD: 24 Capital	CSID	4484 FS	ID: 952755 [,] Total All Funds
Jefferson Site: IRONDA Activities / Pha Operating GF - Pvt/Local	\$878 County LE IRON & STEI ase: Construct Operating GF - Federal	LUST EL PLANT FOR tion, Other-Non Operating Recovered	\$98 RMER Cleanup, Post-C Operating	Sta Construction Op Operating	\$975 atus: Cleanup S peration & Maint/ Operating Subtotal	Started Monitoring Capital State Building	Capital	LD: 24 Capital STCA	CSID: Capital ELSA	Capital Subtotal	ID: 952755 [,] Total All Funds
Jefferson Site: IRONDA Activities / Pha Operating GF - Pvt/Local King Coun	\$878 County LE IRON & STEI ase: Construct Operating GF - Federal	LUST EL PLANT FOR tion, Other-Non Operating Recovered LUST	\$98 RMER Cleanup, Post-C Operating	Sta Construction Op Operating ELSA	\$975 atus: Cleanup S peration & Maint/ Operating Subtotal	Started Monitoring Capital State Building	Capital	LD: 24 Capital STCA	CSID: Capital ELSA \$0	Capital Subtotal	ID: 9527551 Total All Funds \$161,52
Jefferson Site: IRONDA Activities / Ph: Operating GF - Pvt/Local King Coun Site: 8801 E M	\$878 County LE IRON & STE ase: Construct Operating GF - Federal	LUST EL PLANT FOR tion, Other-Non Operating Recovered LUST	\$98 RMER Cleanup, Post-C Operating	Sta Construction Op Operating ELSA	\$975 atus: Cleanup S peration & Maint/ Operating Subtotal \$0	Started Monitoring Capital State Building	Capital CSA	LD: 24 Capital STCA \$161,522	CSID: Capital ELSA \$0	4484 FS Capital Subtotal \$161,522	ID: 952755 Total All Funds \$161,52
Jefferson Site: IRONDA Activities / Phi Operating GF - Pvt/Local King Coun Site: 8801 E M Activities / Phi	\$878 County LE IRON & STEI ase: Construct Operating GF - Federal	LUST EL PLANT FOR tion, Other-Non Operating Recovered LUST	\$98 RMER Cleanup, Post-C Operating	Sta Construction Op Operating ELSA	\$975 atus: Cleanup S peration & Maint/ Operating Subtotal \$0	Started Monitoring Capital State Building	Capital CSA Rank: 1	LD: 24 Capital STCA \$161,522	CSID: Capital ELSA \$0	4484 FS Capital Subtotal \$161,522	ID: 9527551 Total

Washington State Department of Ecology

Site: Art Bras	s Plating Inc Se	attle		Sta	tus: Cleanup S	tarted	Rank:	LD: 11	CSID:	3548 FS	D: 8853193
Activities / Ph	ase: Feasibility	y Study & Reme	edy Selection								
Operating GF - Pvt/Local	Operating GF - Federal	Operating Recovered LUST	Operating STCA	Operating ELSA	Operating Subtotal	Capital State Building	Capital CSA	Capital STCA	Capital ELSA	Capital Subtotal	Total All Funds
			\$828		\$828				\$0	\$0	\$82
Site: Blaser D	ie Casting Co			Sta	tus: Cleanup S	tarted	Rank:	LD: 11	CSID:	1588 FS	SID: 711874
Activities / Ph	ase: Feasibility	y Study & Reme	edy Selection								
Operating GF - Pvt/Local	Operating GF - Federal	Operating Recovered LUST	Operating STCA	Operating ELSA	Operating Subtotal	Capital State Building	Capital CSA	Capital STCA	Capital ELSA	Capital Subtotal	Total All Funds
			\$530		\$530				\$0	\$0	\$53
Site: BNSF R	AILWAY SKYKO		ſ	Sta	tus: Cleanup S	tarted	Rank: 1	LD: 39	CSI	D: 34	FSID: 210
Activities / Ph	ase: Construct	tion, Legislativel	y Directed Invest	tments							
Operating GF - Pvt/Local	Operating GF - Federal	Operating Recovered LUST	Operating STCA	Operating ELSA	Operating Subtotal	Capital State Building	Capital CSA	Capital STCA	Capital ELSA	Capital Subtotal	Total All Funds
					\$0		\$101,122		\$0	\$101,122	\$101,12
Site: Boeing	Auburn			Sta	tus: Cleanup S	tarted	Rank: 3	LD: 30	CSID:	5049	FSID: 201
Activities / Ph	ase: Remedia	Investigations									
Operating GF - Pvt/Local	Operating GF - Federal	Operating Recovered LUST	Operating STCA	Operating ELSA	Operating Subtotal	Capital State Building	Capital CSA	Capital STCA	Capital ELSA	Capital Subtotal	Total All Funds
			\$2,415		\$2,415				\$0	\$0	\$2,41
Site: Boeing F	Field Chevron			Sta	tus: Cleanup S	tarted	Rank: 3	LD: 11	CSID:	7030	FSID: 255
	ase: Other-No	n Cleanup, Rem	nedial Investigation	ons							
Activities / Ph		Operating	Operating	Operating	Operating	Capital State	Capital	Capital	Capital	Capital	Total
	Operating GF - Federal	Operating Recovered LUST	STCA	ELSA	Subtotal	Building	CSA	STCA	ELSA	Subtotal	All Funds

Site: Burlingt	on Environment	al LLC George	town	Sta	tus: Cleanup S	tarted	Rank:	LD: 11	CSID:	2622 FSI	D: 4777967
Activities / Ph	ase: Feasibility	y Study & Reme	dy Selection								
Operating GF - Pvt/Local	Operating GF - Federal	Operating Recovered LUST	Operating STCA	Operating ELSA	Operating Subtotal	Capital State Building	Capital CSA	Capital STCA	Capital ELSA	Capital Subtotal	Total All Funds
			\$26,356		\$26,356				\$0	\$0	\$26,35
Site: Capital I	ndustries Inc			Sta	tus: Awaiting (Cleanup	Rank:	LD: 11	CSID:	4527 FSI	D: 115987
Activities / Ph	ase: Feasibility	y Study & Reme	dy Selection								
Operating GF - Pvt/Local	Operating GF - Federal	Operating Recovered LUST	Operating STCA	Operating ELSA	Operating Subtotal	Capital State Building	Capital CSA	Capital STCA	Capital ELSA	Capital Subtotal	Total All Funds
			\$681		\$681				\$0	\$0	\$68
Site: CROWL	EY MARINE SER	VICES INC 8TI	HAVE S	Sta	tus: Cleanup S	itarted	Rank: 2	LD: 11	CSID:	2520 FS	SID: 194018
Activities / Ph	ase: Other-No	n Cleanup, Rem	nedial Investigation	ons							
Operating GF - Pvt/Local	Operating GF - Federal	Operating Recovered LUST	Operating STCA	Operating ELSA	Operating Subtotal	Capital State Building	Capital CSA	Capital STCA	Capital ELSA	Capital Subtotal	Total All Funds
			\$545		\$545			\$52,872	\$0	\$52,872	\$53,41
Site: Duwami	sh Marine Cente	r		Sta	tus: Cleanup S	tarted	Rank: 1	LD: 11	CSID:	4146 FSI	D: 2194559
Activities / Ph	ase: Remedial	Investigations									
Operating GF - Pvt/Local	Operating GF - Federal	Operating Recovered LUST	Operating STCA	Operating ELSA	Operating Subtotal	Capital State Building	Capital CSA	Capital STCA	Capital ELSA	Capital Subtotal	Total All Funds
					\$0			\$1,980	\$0	\$1,980	\$1,98
	ISH SHIPYARD	INC		Sta	tus: Cleanup S	tarted	Rank: 2	LD: 34	CSI	D: 54	FSID: 207
Site: DUWAM		Investigations									
	ase: Remedial								-		
Activities / Ph	ase: Remedial Operating GF - Federal	Operating Recovered LUST	Operating STCA	Operating ELSA	Operating Subtotal	Capital State Building	Capital CSA	Capital STCA	Capital ELSA	Capital Subtotal	Total All Funds

Site: Elliott Ba	ay DMMP Monito	oring (Multi/Are	awide)	Sta	tus:		Rank:	LD:	CSID: -	99002	FSID
Activities / Pha	ase: Construct	ion									
Operating GF - Pvt/Local	Operating GF - Federal	Operating Recovered LUST	Operating STCA	Operating ELSA	Operating Subtotal	Capital State Building	Capital CSA	Capital STCA	Capital ELSA	Capital Subtotal	Total All Funds
					\$0			\$85,000	\$0	\$85,000	\$85,00
Site: GAS WO	RKS PARK WA	NATURAL GAS	6	Sta	tus: Cleanup S	Started	Rank: 1	LD: 43	CSID:	2876	FSID: 13
Activities / Pha	ase: Remedial	Investigations									
Operating GF - Pvt/Local	Operating GF - Federal	Operating Recovered LUST	Operating STCA	Operating ELSA	Operating Subtotal	Capital State Building	Capital CSA	Capital STCA	Capital ELSA	Capital Subtotal	Total All Funds
					\$0			\$64,112	\$0	\$64,112	\$64,11
Site: General	Electric Aviatior	n Div		Sta	tus: Cleanup S	Started	Rank: 2	LD: 11	CSID:	2446	FSID: 252
Activities / Pha	ase: Feasibility	/ Study & Reme	dy Selection								
Operating GF - Pvt/Local	Operating GF - Federal	Operating Recovered LUST	Operating STCA	Operating ELSA	Operating Subtotal	Capital State Building	Capital CSA	Capital STCA	Capital ELSA	Capital Subtotal	Total All Funds
			\$30,072		\$30,072				\$0	\$0	\$30,07
Site: Glacier N	lorthwest Inc			Sta	tus: Cleanup \$	Started	Rank: 1	LD: 34	CSIE	D: 599 FS	ID: 2388188
Activities / Pha	ase: Other-Nor	n Cleanup, Rem	nedial Investigation	ons							
Operating GF - Pvt/Local	Operating GF - Federal	Operating Recovered LUST	Operating STCA	Operating ELSA	Operating Subtotal	Capital State Building	Capital CSA	Capital STCA	Capital ELSA	Capital Subtotal	Total All Funds
					\$0			\$80,305	\$0	\$80,305	\$80,30
Site: Industria	I Container Serv	vices WA LLC		Sta	tus: Cleanup S	Started	Rank: 4	LD: 11	CSI	ID: 62	FSID: 215
Activities / Pha	ase: Remedial	Investigations									
Operating GF - Pvt/Local	Operating GF - Federal	Operating Recovered	Operating STCA	Operating ELSA	Operating Subtotal	Capital State Building	Capital CSA	Capital STCA	Capital ELSA	Capital Subtotal	Total All Funds
		LUST									

	n Terminals			Star	tus: Cleanup S	tarted	Rank:	LD: 36	CSID:	4860 FS	ID: 3317789
Activities / Pha	ase: Engineeri	ng Design, Fea	sibility Study & R	Remedy Selectic	on, Other-Non Cl	eanup, Remedia	al Investigation	IS			
Operating GF - Pvt/Local	Operating GF - Federal	Operating Recovered LUST	Operating STCA	Operating ELSA	Operating Subtotal	Capital State Building	Capital CSA	Capital STCA	Capital ELSA	Capital Subtotal	Total All Funds
					\$0				\$552,692	\$552,692	\$552,692
Site: Jorgense	en Forge Corp			Star	tus: Cleanup S	tarted	Rank: 1	LD: 11	CSID:	3689	FSID: 2382
Activities / Pha	ase: Other-No	n Cleanup									
Operating GF - Pvt/Local	Operating GF - Federal	Operating Recovered LUST	Operating STCA	Operating ELSA	Operating Subtotal	Capital State Building	Capital CSA	Capital STCA	Capital ELSA	Capital Subtotal	Total All Funds
			\$2		\$2				\$0	\$0	\$2
Site: LANDSB	URG MINE			Stat	tus: Cleanup S	tarted	Rank: 1	LD: 5	CSI	D: 60	FSID: 2139
		n Cleanup		Sta	tus: Cleanup S	tarted	Rank: 1	LD: 5	CSI	D: 60	FSID: 2139
Activities / Pha		n Cleanup Operating Recovered LUST	Operating STCA	Star Operating ELSA	tus: Cleanup S Operating Subtotal	tarted Capital State Building	Rank: 1 Capital CSA	LD: 5 Capital STCA	CSI Capital ELSA	D: 60 Capital Subtotal	FSID: 2139 Total All Funds
	ase: Other-No Operating GF	Operating Recovered		Operating	Operating	Capital State Building	Capital	Capital	Capital	Capital	
Activities / Pha	ase: Other-No Operating GF - Federal	Operating Recovered	STCA	Operating ELSA	Operating Subtotal	Capital State Building	Capital	Capital	Capital ELSA \$0	Capital Subtotal \$0	Total All Funds
Activities / Pha Operating GF - Pvt/Local	ase: Other-No Operating GF - Federal e Apartments	Operating Recovered	STCA	Operating ELSA	Operating Subtotal \$489	Capital State Building	Capital CSA	Capital STCA	Capital ELSA \$0	Capital Subtotal \$0	Total All Funds \$489
Activities / Pha Operating GF - Pvt/Local Site: Lora Lak Activities / Pha	ase: Other-No Operating GF - Federal e Apartments	Operating Recovered LUST	STCA	Operating ELSA	Operating Subtotal \$489	Capital State Building	Capital CSA	Capital STCA	Capital ELSA \$0	Capital Subtotal \$0	Total All Funds \$489

	DUWAMISH WA				•	Started	Rank: 0): 1643 FS	
Activities / Ph	ase: Construc Investiga	tion, Engineerin tions, Site Haza	ig Design, Other- ard Assessment/I	-Non Cleanup, I Initial Investigati	Post-Construction	on Operation & N	laint/Monitorir	ng, Program Sup	port, Remedia	l	
Operating GF - Pvt/Local	Operating GF - Federal	Operating Recovered LUST	Operating STCA	Operating ELSA	Operating Subtotal	Capital State Building	Capital CSA	Capital STCA	Capital ELSA	Capital Subtotal	Total All Funds
					\$0			\$2,430,729	\$3,587,335	\$6,018,065	\$6,018,06
Site: Metro La	ake Union			Sta	tus: Cleanup	Started	Rank: 1	LD: 43	CSID): 1275	FSID: 221
Activities / Ph	ase: Other-No	n Cleanup									
Operating GF - Pvt/Local	Operating GF - Federal	Operating Recovered LUST	Operating STCA	Operating ELSA	Operating Subtotal	Capital State Building	Capital CSA	Capital STCA	Capital ELSA	Capital Subtotal	Total All Funds
			\$244		\$24	4			\$0	\$0	\$24
							Daula C				
Site: North B	peing Field Geo	rgetown Steam	n Plant	Sta	tus: Cleanup	Started	Rank: 5	LD: 11	CSID): 4765	FSID: 205
	ase: Other-No	-			itus: Cleanup	Started	Kank: 5	LD: 11	CSID	0: 4765	FSID: 205
Activities / Ph	-	-			Operating Subtotal	Started	Capital CSA	LD: 11 Capital STCA	Capital ELSA	Capital Subtotal	FSID: 205 Total All Funds
Activities / Ph Operating GF	ase: Other-No Operating GF - Federal	n Cleanup, Rer Operating Recovered	nedial Investigat Operating	ions Operating	Operating	Capital State Building	Capital	Capital	Capital	Capital	Total All Funds
Activities / Ph Operating GF - Pvt/Local \$515,653	ase: Other-No Operating GF - Federal	n Cleanup, Rer Operating Recovered	nedial Investigat Operating	ons Operating ELSA	Operating Subtotal	Capital State Building	Capital	Capital	Capital ELSA \$0	Capital Subtotal \$0	
Activities / Ph Operating GF - Pvt/Local \$515,653 Site: North Lo	ase: Other-No Operating GF - Federal	n Cleanup, Rer Operating Recovered LUST	nedial Investigat Operating	ons Operating ELSA	Operating Subtotal \$515,653	Capital State Building	Capital CSA	Capital STCA	Capital ELSA \$0	Capital Subtotal \$0	Total All Funds \$515,65
Activities / Ph Operating GF - Pvt/Local \$515,653 Site: North Lo Activities / Ph	ase: Other-No Operating GF - Federal	n Cleanup, Rer Operating Recovered LUST	nedial Investigat Operating	ons Operating ELSA	Operating Subtotal \$515,653	Capital State Building	Capital CSA	Capital STCA	Capital ELSA \$0	Capital Subtotal \$0	Total All Funds \$515,65

Site: NORTHL	AKE SHIPYARD	INC		Sta	tus: Cleanup S	tarted	Rank: 4	LD: 43	CSID	: 853 FSI	D: 2384962
Activities / Pha	ase: Engineeri	ng Design, Othe	er-Non Cleanup								
Operating GF - Pvt/Local	Operating GF - Federal	Operating Recovered LUST	Operating STCA	Operating ELSA	Operating Subtotal	Capital State Building	Capital CSA	Capital STCA	Capital ELSA	Capital Subtotal	Total All Funds
			\$3,543		\$3,543				\$0	\$0	\$3,54
Site: Port of S	eattle Terminal	30		Sta	tus: Cleanup S	tarted	Rank:	LD: 11	CSID:	4394	FSID: 205
Activities / Pha	ase: Other-No	n Cleanup									
Operating GF - Pvt/Local	Operating GF - Federal	Operating Recovered LUST	Operating STCA	Operating ELSA	Operating Subtotal	Capital State Building	Capital CSA	Capital STCA	Capital ELSA	Capital Subtotal	Total All Funds
			\$244		\$244				\$0	\$0	\$24
Site: SEATTL	E PORT OF N TE	ERMINAL 115		Sta	tus: Cleanup S	tarted	Rank: 5	LD: 34	CSID:	1229	FSID: 217
Activities / Pha	ase: Remedial	Investigations									
Operating GF - Pvt/Local	Operating GF - Federal	Operating Recovered LUST	Operating STCA	Operating ELSA	Operating Subtotal	Capital State Building	Capital CSA	Capital STCA	Capital ELSA	Capital Subtotal	Total All Funds
					\$0				\$8,128	\$8,128	\$8,12
Site: SOUTH I	PARK LANDFILL	-		Sta	tus: Cleanup S	tarted	Rank: 2	LD: 11	CSID:	1324	FSID: 218
Activities / Pha	ase: Other-No	n Cleanup									
Operating GF - Pvt/Local	Operating GF - Federal	Operating Recovered LUST	Operating STCA	Operating ELSA	Operating Subtotal	Capital State Building	Capital CSA	Capital STCA	Capital ELSA	Capital Subtotal	Total All Funds
			\$2		\$2				\$0	\$0	\$
Site: TROY LA	UNDRY SEATT	LE		Sta	tus: Cleanup S	tarted	Rank:	LD: 43	CSID:	1690 FSI	D: 1913549
Activities / Pha	ase: Other-No	n Cleanup									
Operating GF - Pvt/Local	Operating GF - Federal	Operating Recovered LUST	Operating STCA	Operating ELSA	Operating Subtotal	Capital State Building	Capital CSA	Capital STCA	Capital ELSA	Capital Subtotal	Total All Funds

Site: US Navy	Station Sand P	oint		Stat	us: NFA		Rank:	LD: 46	CSID): 1359	FSID: 2214
Activities / Pha	ase: Other-No	n Cleanup, Ren	nedial Investigati	ons							
Operating GF - Pvt/Local	Operating GF - Federal	Operating Recovered LUST	Operating STCA	Operating ELSA	Operating Subtotal	Capital State Building	Capital CSA	Capital STCA	Capital ELSA	Capital Subtotal	Total All Funds
	\$177,641		\$0	\$803	\$178,444				\$0	\$0	\$178,44
Kitsap Cou	unty										
Site: Crownhi	II Elementary So	chool Bremerto	on SD	Stat	us: Cleanup \$	Started	Rank:	LD: 35	CSID	: 4487 FS	ID: 9972245
Activities / Pha	ase: Other-No	n Cleanup									
Operating GF - Pvt/Local	Operating GF - Federal	Operating Recovered LUST	Operating STCA	Operating ELSA	Operating Subtotal	Capital State Building	Capital CSA	Capital STCA	Capital ELSA	Capital Subtotal	Total All Funds
			\$246		\$246	5			\$0	\$0	\$24
										I	
Site: EAGLE I	HARBOR WYCK	OFF		Stat	us: Cleanup	Started	Rank: 0	LD: 23	CSID	: 2683	FSID: 15
	HARBOR WYCK ase: Construct		Cleanup, Post-C		-				CSID	2683	FSID: 15
Activities / Pha			Cleanup, Post-C Operating STCA		eration & Maint/				CSID Capital ELSA	2683 Capital Subtotal	FSID: 15 Total All Funds
Activities / Pha	ase: Construct	ion, Other-Non Operating Recovered	Operating	Construction Ope	eration & Maint/	Monitoring, Rem Capital State	edial Investiga	ations Capital	Capital	Capital	
Activities / Pha	ase: Construct Operating GF - Federal	ion, Other-Non Operating Recovered	Operating STCA	Operating ELSA	operating Subtotal	Monitoring, Rem Capital State Building	edial Investiga	Capital STCA	Capital ELSA \$1,086,139	Capital Subtotal	Total All Funds
Activities / Pha Operating GF - Pvt/Local Site: Fred Me	ase: Construct Operating GF - Federal	ion, Other-Non Operating Recovered LUST	Operating STCA	Operating ELSA	Operating Subtotal (\$22,908)	Monitoring, Rem Capital State Building	edial Investiga Capital CSA	Capital STCA \$428,944	Capital ELSA \$1,086,139	Capital Subtotal \$1,515,082	Total All Funds \$1,492,175
Activities / Pha Operating GF - Pvt/Local Site: Fred Me Activities / Pha	ase: Construct Operating GF - Federal yer Stores Inc	ion, Other-Non Operating Recovered LUST	Operating STCA	Operating ELSA	Operating Subtotal (\$22,908)	Monitoring, Rem Capital State Building	edial Investiga Capital CSA	Capital STCA \$428,944	Capital ELSA \$1,086,139	Capital Subtotal \$1,515,082	Total All Funds \$1,492,17

Site: Port Gan	nble Bay and Mi	ill Site		Sta	tus: Cleanup	Started	Rank: 2	LD: 23	CSID	: 3444 FS	D: 9393777
Activities / Pha				latively Directed nedial Investigat		ther-Non Cleanu	ip, Post-Const	ruction Operatio	n &		
Operating GF - Pvt/Local	Operating GF - Federal	Operating Recovered LUST	Operating STCA	Operating ELSA	Operating Subtotal	Capital State Building	Capital CSA	Capital STCA	Capital ELSA	Capital Subtotal	Total All Funds
					\$0			\$4,302,627	\$0	\$4,302,627	\$4,302,627
Kittitas Co	unty										
Site: B & G Se	ervice			Sta	tus: Cleanup	Started	Rank: 3	LD: 13	CSID	5444 F	SID: 767894
Activities / Pha	ase: Other-No	n Cleanup, Pos	t-Construction C	Operation & Mair	nt/Monitoring, R	emedial Investiga	ations				
Operating GF - Pvt/Local	Operating GF - Federal	Operating Recovered LUST	Operating STCA	Operating ELSA	Operating Subtotal	Capital State Building	Capital CSA	Capital STCA	Capital ELSA	Capital Subtotal	Total All Funds
					\$	ס		\$2,043	\$49,799	\$51,842	\$51,842
Site: Bonjorni	Site			Sta	tus: Awaiting	Cleanup	Rank:	LD: 13	CSID	: 6775 FS	ID: 8589455
Activities / Pha	ase: Construct	tion, Engineerin	g Design, Feasi	bility Study & Re	emedy Selection	n, Other-Non Cle	anup, Remedi	al Investigations			
Operating GF - Pvt/Local	Operating GF - Federal	Operating Recovered LUST	Operating STCA	Operating ELSA	Operating Subtotal	Capital State Building	Capital CSA	Capital STCA	Capital ELSA	Capital Subtotal	Total All Funds
					\$(D		\$0	\$84,207	\$84,207	\$84,207
Site: CWU Jor	ngeward Service	es Building		Sta	tus: Cleanup	Started	Rank: 2	LD: 13	CSID	: 2609 FS	D: 21589197
Activities / Pha	ase: Construct	tion, Other-Non	Cleanup, Reme	edial Investigatio	ns						
Operating GF - Pvt/Local	Operating GF - Federal	Operating Recovered LUST	Operating STCA	Operating ELSA	Operating Subtotal	Capital State Building	Capital CSA	Capital STCA	Capital ELSA	Capital Subtotal	Total All Funds
					\$0			\$163,635	\$203,955	\$367,590	\$367,590
	h					I	h				

Site: COLUMI	BUS SQUARE			Sta	tus: Awaiting	Cleanup	Rank: 5	LD: 14	CSID	6704 FS	ID: 8159349
Activities / Ph	ase: Other-Nor	n Cleanup, Rem	edial Investigation	ons							
Operating GF - Pvt/Local	Operating GF - Federal	Operating Recovered LUST	Operating STCA	Operating ELSA	Operating Subtotal	Capital State Building	Capital CSA	Capital STCA	Capital ELSA	Capital Subtotal	Total All Funds
			\$4,300		\$4,300			\$552	\$135,094	\$135,646	\$139,94
Lincoln Co	ounty										
Site: Priceles	s Gas			Sta	tus: Perf. Mon	itoring	Rank:	LD: 13	CSID	5945 FS	ID: 3631875
Activities / Ph	ase: Other-Nor	n Cleanup, Post	-Construction Op	peration & Main	t/Monitoring						
Operating GF - Pvt/Local	Operating GF - Federal	Operating Recovered LUST	Operating STCA	Operating ELSA	Operating Subtotal	Capital State Building	Capital CSA	Capital STCA	Capital ELSA	Capital Subtotal	Total All Funds
					\$0			\$38,008	\$0	\$38,008	\$38,00
Site: South W	ilbur Petroleum	Site		Sta	tus: Perf. Mon	itoring	Rank: 1	LD: 13	CSID	1949	FSID: 709
Activities / Ph	ase: Remedial	Investigations									
Operating GF - Pvt/Local	Operating GF - Federal	Operating Recovered LUST	Operating STCA	Operating ELSA	Operating Subtotal	Capital State Building	Capital CSA	Capital STCA	Capital ELSA	Capital Subtotal	Total All Funds
					\$0				\$42,897	\$42,897	\$42,89
	olumbia River/La	ake Roosevelt	Site	Sta	tus: Cleanup S	Started	Rank:	LD: 13	CSID:	12125	FSID: 1701
Site: Upper C				200							
	ase: Other-Nor	n Cleanup, Rem	edial Investigation	5115							
Activities / Ph	ase: Other-Nor Operating GF - Federal	n Cleanup, Rem Operating Recovered LUST	Operating STCA	Operating ELSA	Operating Subtotal	Capital State Building	Capital CSA	Capital STCA	Capital ELSA	Capital Subtotal	Total All Funds

Site: MASON	COUNTY FIRE D	DISTRICT 5 STA	TION 5	Stat	tus: Cleanup S	tarted	Rank:	LD: 35	CSID:	3072	FSID: 1193
Activities / Ph	ase: Other-No	n Cleanup, Rem	edial Investigatio	ons							
Operating GF - Pvt/Local	Operating GF - Federal	Operating Recovered LUST	Operating STCA	Operating ELSA	Operating Subtotal	Capital State Building	Capital CSA	Capital STCA	Capital ELSA	Capital Subtotal	Total All Funds
		\$58,922			\$58,922				\$0	\$0	\$58,922
Site: PSI Oakl	and Bay (Areaw	vide)		Stat	tus:		Rank:	LD:	CSID: -	99003	FSID
Activities / Pha	ase: Remedial	Investigations									
Operating GF - Pvt/Local	Operating GF - Federal	Operating Recovered LUST	Operating STCA	Operating ELSA	Operating Subtotal	Capital State Building	Capital CSA	Capital STCA	Capital ELSA	Capital Subtotal	Total All Funds
					\$0			\$80,353	\$0	\$80,353	\$80,353
Site: SHELTO	N LAUNDRY & (CLEANERS		Stat	tus: Cleanup S	tarted	Rank: 2	LD: 35	CSID:	4679 FS	ID: 65663568
Activities / Pha	ase: Other-No	n Cleanup									
Operating GF - Pvt/Local	Operating GF - Federal	Operating Recovered LUST	Operating STCA	Operating ELSA	Operating Subtotal	Capital State Building	Capital CSA	Capital STCA	Capital ELSA	Capital Subtotal	Total All Funds
			\$143		\$143				\$0	\$0	\$143
Okanogan	County										
Site: Kings Pa	acific Pride			Stat	tus: Awaiting	Cleanup	Rank: 3	LD: 12	CSID:	3004 F	SID: 8506296
Activities / Pha	ase: Feasibility	y Study & Remed	dy Selection, Oth	ner-Non Cleanu	p, Remedial Inv	estigations					
Operating GF - Pvt/Local	Operating GF - Federal	Operating Recovered LUST	Operating STCA	Operating ELSA	Operating Subtotal	Capital State Building	Capital CSA	Capital STCA	Capital ELSA	Capital Subtotal	Total All Funds
					\$0			\$116,469	\$64,282	\$180,751	\$180,751
					I						

one. Onanog	an County Mines	s (Multiple Sites	S)	Sta	us:		Rank:	LD:	CSID: -	99004	FSID
Activities / Ph	ase: Other-No	n Cleanup, Rem	nedial Investigati	ons							
Operating GF - Pvt/Local	Operating GF - Federal	Operating Recovered LUST	Operating STCA	Operating ELSA	Operating Subtotal	Capital State Building	Capital CSA	Capital STCA	Capital ELSA	Capital Subtotal	Total All Funds
					\$0			\$6,516	\$0	\$6,516	\$6,51
Pend Orei	lle County										
Site: AIRPOR	T KWIK STOP			Stat	tus: Cleanup St	tarted	Rank:	LD: 7	CSID:	4203 FS	ID: 3258441
Activities / Ph	ase: Construct Investigat		Actions/Interim	Actions, Other-	Non Cleanup, Po	ost-Construction	Operation & N	/laint/Monitoring,	Remedial		
Operating GF - Pvt/Local	Operating GF - Federal	Operating Recovered LUST	Operating STCA	Operating ELSA	Operating Subtotal	Capital State Building	Capital CSA	Capital STCA	Capital ELSA	Capital Subtotal	Total All Funds
					\$0			\$179,309	\$0	\$179,309	\$179,30
						-		-			
Site: Lehigh (Cement Co			Stat	us: Perf. Monit	toring	Rank:	LD: 7	CSID:	2783 FS	ID: 5879455
		n Cleanup		Star	tus: Perf. Monit	toring	Rank:	LD: 7	CSID:	2783 FS	ID: 5879455
Site: Lehigh (Activities / Ph Operating GF - Pvt/Local		n Cleanup Operating Recovered LUST	Operating STCA	Stat Operating ELSA	tus: Perf. Monit Operating Subtotal	toring Capital State Building	Rank: Capital CSA	LD: 7 Capital STCA	CSID: Capital ELSA	2783 FS Capital Subtotal	ID: 5879455 Total All Funds
Activities / Ph Operating GF	ase: Other-No Operating GF	Operating Recovered		Operating	Operating	Capital State	Capital	Capital	Capital	Capital	Total All Funds
Activities / Ph Operating GF - Pvt/Local	ase: Other-No Operating GF - Federal	Operating Recovered	STCA	Operating	Operating Subtotal	Capital State	Capital	Capital	Capital ELSA	Capital Subtotal	All Funds
Activities / Ph Operating GF	ase: Other-No Operating GF - Federal	Operating Recovered	STCA	Operating ELSA	Operating Subtotal	Capital State Building	Capital	Capital	Capital ELSA \$0	Capital Subtotal	Total All Funds
Activities / Ph Operating GF - Pvt/Local Pierce Cor Site: ASARCO	ase: Other-No Operating GF - Federal unty SMELTER	Operating Recovered LUST	STCA \$87	Operating ELSA Stat	Operating Subtotal \$87	Capital State Building tarted	Capital CSA	Capital STCA	Capital ELSA \$0	Capital Subtotal \$0	Total All Funds \$8
Activities / Ph Operating GF - Pvt/Local Pierce Cou Site: ASARCO Activities / Ph	ase: Other-No Operating GF - Federal unty SMELTER	Operating Recovered LUST	STCA \$87	Operating ELSA Stat	Operating Subtotal \$87 tus: Cleanup St	Capital State Building tarted	Capital CSA	Capital STCA	Capital ELSA \$0	Capital Subtotal \$0	Total All Funds \$8

	tion. Engineerin									
	nitoring, Progra		bility Study & Re	emedy Selectior	n, Other-Non Cle	anup, Post-Con	struction Oper	ration &		
erating GF - Federal	Operating Recovered LUST	Operating STCA	Operating ELSA	Operating Subtotal	Capital State Building	Capital CSA	Capital STCA	Capital ELSA	Capital Subtotal	Total All Funds
			\$100,000	\$387,881		\$12,004,708		\$0	\$12,004,708	\$12,392,589
MENT BAY	NEARSHORE	TIDEFLATS	Sta	tus: Cleanup	Started	Rank: 0	LD: 27	CSIE): 3032	FSID: 42
: Construct	tion									
erating GF - Federal	Operating Recovered LUST	Operating STCA	Operating ELSA	Operating Subtotal	Capital State Building	Capital CSA	Capital STCA	Capital ELSA	Capital Subtotal	Total All Funds
				\$0		\$305,982		\$0	\$305,982	\$305,982
	TRIAL PARK		Sta	tus: Cleanup	Started	Rank: 1	LD: 29	CSIE): 3557	FSID: 1301
: Other-No	n Cleanup									
perating GF - Federal	Operating Recovered LUST	Operating STCA	Operating ELSA	Operating Subtotal	Capital State Building	Capital CSA	Capital STCA	Capital ELSA	Capital Subtotal	Total All Funds
		\$100		\$100	ס			\$0	\$0	\$100
PONDERS	CORNER		Sta	tus: Perf. Mon	itoring	Rank: 0	LD: 29	CS	D: 735	FSID: 22
: Other-No	n Cleanup									
perating GF - Federal	Operating Recovered LUST	Operating STCA	Operating ELSA	Operating Subtotal	Capital State Building	Capital CSA	Capital STCA	Capital ELSA	Capital Subtotal	Total All Funds
		\$531		\$53 ⁻	1			\$C	\$0	\$53 ⁻
	EMENT BAY : Construct Derating GF - Federal (SON INDUS : Other-Not Derating GF - Federal D PONDERS : Other-Not D PONDERS : Other-Not	EMENT BAY NEARSHORE EMENT BAY NEARSHORE Construction Perating GF - Federal COther-Non Cleanup Perating GF - Federal Operating Recovered LUST Operating Recovered LUST Operating Recovered LUST Operating Recovered LUST	LUST EMENT BAY NEARSHORE TIDEFLATS EMENT BAY NEARSHORE TIDEFLATS : Construction berating GF - Federal Operating Recovered LUST Operating STCA i: Other-Non Cleanup berating GF - Federal Operating Recovered LUST Operating STCA i: Other-Non Cleanup STCA \$100 OPONDERS CORNER ii Other-Non Cleanup STCA : Other-Non Cleanup STCA \$100 OPONDERS CORNER STCA \$100	LUST \$100,000 EMENT BAY NEARSHORE TIDEFLATS State : Construction Operating STCA Operating ELSA rerating GF - Federal Operating Recovered LUST Operating STCA Operating ELSA SSON INDUSTRIAL PARK State : Other-Non Cleanup Operating STCA Operating ELSA perating GF - Federal Operating Recovered LUST Operating STCA Operating ELSA OPONDERS CORNER State State State : Other-Non Cleanup State State State OPONDERS CORNER State State State : Other-Non Cleanup Sta	LUST\$100,000\$387,881EMENT BAY NEARSHORE TIDEFLATSStatus: Cleanup SEMENT BAY NEARSHORE TIDEFLATSStatus: Cleanup Serating GF - FederalOperating Recovered LUSTOperating STCAOperating ELSAOperating Subtotalerating GF - FederalOperating Recovered LUSTOperating STCAOperating SUbtotalOperating Status: Cleanup ScOther-Non CleanupOperating STCAOperating ELSAOperating Subtotalberating GF - FederalOperating Recovered LUSTOperating STCAOperating Status: Perf. MonOPONDERS CORNERStatusStatus: Perf. Mon STCAStatus: Perf. Mon Status: Perf. MoncOther-Non CleanupOperating STCAOperating Status: Perf. MoncOther-Non CleanupStatus: Perf. Mon Status: Perf. MoncOperating GF Recovered LUSTOperating STCAOperating Status: Perf. Mon	LUST\$100,000\$387,881EMENT BAY NEARSHORE TIDEFLATSStatus: Cleanup StartedEMENT BAY NEARSHORE TIDEFLATSStatus: Cleanup Startederating GF - FederalOperating Recovered LUSTOperating STCAOperating ELSAOperating SubtotalCapital State BuildingSON INDUSTRIAL PARKStatus: Cleanup Started\$0\$0SON INDUSTRIAL PARKStatus: Cleanup StartedCoher-Non Cleanup\$100\$100Perating GF - FederalOperating Recovered LUSTOperating STCAOperating ELSAOperating SubtotalCapital State BuildingPONDERS CORNER\$100\$100\$100\$100\$100Perating GF - FederalOperating LUSTOperating STCAOperating ELSAOperating SubtotalCapital State BuildingPONDERS CORNERStatusStatus: Perf. Monitoring\$100\$100Perating GF - FederalOperating Recovered LUSTOperating STCAOperating ELSAOperating SubtotalCapital State Building	LUST\$100,000\$387,881\$12,004,708EMENT BAY NEARSHORE TIDEFLATSStatus: Cleanup StartedRank: 0EMENT BAY NEARSHORE TIDEFLATSStatus: Cleanup StartedRank: 0EMENT GF - FederalOperating Recovered LUSTOperating STCAOperating ELSAOperating SubtotalCapital State BuildingCapital CSASON INDUSTRIAL PARKStatus: Cleanup StartedRank: 1SSON INDUSTRIAL PARKStatus: Cleanup StartedRank: 1: Other-Non CleanupSTCAOperating ELSAOperating SubtotalCapital State BuildingCapital CSAo PONDERS CORNERStatus:Status: Perf. MonitoringRank: 0S: Other-Non CleanupStatus:Status: Perf. MonitoringRank: 0: Other-Non CleanupStatus:Status: Perf. MonitoringCapital State BuildingCapital State Capital: Other-Non CleanupSTCAOperating ELSAOperating SubtotalCapital State BuildingCapital Capital	LUSTStatus:ClanupEMENT BAY NEARSHORE TIDEFLATSStatus:Clanup StartedRank: 0LD: 27EMENT BAY NEARSHORE TIDEFLATSStatus:Clanup StartedRank: 0LD: 27EMENT GFOperating Recovered LUSTOperating STCAOperating ELSAOperating SubtotalCapital State BuildingCapital CSACapital STCASON INDUSTRIAL PARKStatus:Clenup StartedRank: 1LD: 29SON INDUSTRIAL PARKStatus:Poperating Status:Capital State BuildingCapital CSACapital StatePerating GF PONDERS CORNEROperating STCAStatus:Poperating Status:Capital State BuildingCapital CSAState Status:Perating GF FederalOperating Recovered LUSTOperating STCAOperating ELSACapital State SubtotalCapital State BuildingCapital CSACapital STCA	LUSTLUST\$100,000\$387,881\$12,004,708\$0EMENT BAY NEARSHORE TIDEFLATSStatus: Cleanup StartedRank: 0LD: 27CSICConstructionConstructionCapital StateCapital STCACapital ELSACapital State SubtotalCapital State BuildingCapital CSACapital STCACapital ELSACapital Capital SubtotalCapital Status: Cleanup StartedCapital CSACapital STCACapital ELSACapital Status: Cleanup StartedCapital CSACapital STCACapital ELSACapital Status: Cleanup StartedCapital CSACapital STCACapital ELSACapital Status: Cleanup StartedCapital CSACapital STCACapital ELSACapital Status: Cleanup StartedCapital Status: Cleanup StartedCapital CAPITALCapital Status: Cleanup StartedCapital CAPITALCapital STCACapital ELSACapital ELSACapital Status: Cleanup StartedCapital Status: Cleanup StartedCapital Status: Capital CAPITALCapital CAPITALCapital STCACapital ELSACapital Status: Capital Status:	LUSTStoreS

Site: OCCIDE	NTAL CHEMICA	L CORP		Sta	tus: Cleanup S	started	Rank:	LD: 27	CSID:	4326	FSID: 121
Activities / Pha	ase: Remedial	Investigations									
Operating GF - Pvt/Local	Operating GF - Federal	Operating Recovered LUST	Operating STCA	Operating ELSA	Operating Subtotal	Capital State Building	Capital CSA	Capital STCA	Capital ELSA	Capital Subtotal	Total All Funds
			\$125		\$125				\$0	\$0	\$12
Site: Pacific F	unctional Fluids	s LLC Tacoma		Sta	tus: Cleanup S	started	Rank: 1	LD: 27	CSID:	4329	FSID: 123
Activities / Pha	ase: Post-Con	struction Operat	ion & Maint/Mor	nitoring							
Operating GF - Pvt/Local	Operating GF - Federal	Operating Recovered LUST	Operating STCA	Operating ELSA	Operating Subtotal	Capital State Building	Capital CSA	Capital STCA	Capital ELSA	Capital Subtotal	Total All Funds
					\$0				\$472,829	\$472,829	\$472,82
Site: PSI-DNR	North Dock Ch	ambers Creek		Sta	tus:		Rank:	LD:	CSID: -	99021	FSI
Activities / Pha	ase: Other-No	n Cleanup									
Operating GF - Pvt/Local	Operating GF - Federal	Operating Recovered LUST	Operating STCA	Operating ELSA	Operating Subtotal	Capital State Building	Capital CSA	Capital STCA	Capital ELSA	Capital Subtotal	Total All Funds
					\$0				\$1,237,034	\$1,237,034	\$1,237,03
Site: TACOM	METALS SITE			Sta	tus: Cleanup S	started	Rank: 2	LD: 27	CSID:	3910	FSID: 12
Activities / Pha	ase: Other-No	n Cleanup									
Operating GF - Pvt/Local	Operating GF - Federal	Operating Recovered LUST	Operating STCA	Operating ELSA	Operating Subtotal	Capital State Building	Capital CSA	Capital STCA	Capital ELSA	Capital Subtotal	Total All Funds
			\$219		\$219				\$0	\$0	\$2 ²
Site: WELL 12	A.			Sta	tus: Perf. Mon	itoring	Rank: 0	LD: 29	CSIE): 135	FSID: 22
Activities / Pha	ase: Construct	ion, Other-Non	Cleanup								
Operating GF - Pvt/Local	Operating GF - Federal	Operating Recovered LUST	Operating STCA	Operating ELSA	Operating Subtotal	Capital State Building	Capital CSA	Capital STCA	Capital ELSA	Capital Subtotal	Total All Funds

Maint/I Operating GF - Pvt/Local Site: NORTHERN STATE M Activities / Phase: Site Ha Operating GF - Pvt/Local Site: TRUCK CITY TRUCK S	Recovered LUST JLTI-SERVICE C zard Assessment = Operating Recovered LUST STOP	Operating STCA	Operating ELSA Stat ion Operating ELSA \$135,000	Operating Subtotal \$0 tus: Cleanup S Operating Subtotal	Capital State Building Started Capital State Building	Capital CSA Rank: Capital CSA	Capital STCA \$9,724,945 LD: 39 Capital STCA	Capital ELSA \$784,329	Capital Subtotal \$10,509,274 10048 FS Capital Subtotal \$0	Total All Funds \$10,509,274 ID: 65415931 Total All Funds \$135,000
Pvt/Local - Federal Site: NORTHERN STATE M Activities / Phase: Site Ha Operating GF Operating G Pvt/Local - Federal Site: TRUCK CITY TRUCK S Activities / Phase: Other- Operating GF Operating G	Recovered LUST JLTI-SERVICE C zard Assessment = Operating Recovered LUST STOP	STCA ENTER /Initial Investigati	ELSA Stat	Subtotal \$0 tus: Cleanup S Operating Subtotal \$135,000	Building Started Capital State Building	CSA Rank: Capital	STCA \$9,724,945 LD: 39 Capital	ELSA \$784,329 CSID: Capital ELSA	Subtotal \$10,509,274 10048 FS Capital Subtotal	All Funds \$10,509,274 SID: 65415937 Total All Funds
Activities / Phase: Site Ha Operating GF - Pvt/Local Operating G - Federal Site: TRUCK CITY TRUCK S Activities / Phase: Other- Operating GF Operating G	zard Assessment - Operating Recovered LUST 	t/Initial Investigati	ion Operating ELSA \$135,000	tus: Cleanup S Operating Subtotal \$135,000	Capital State Building	Capital	LD: 39 Capital	CSID: Capital ELSA	10048 FS Capital Subtotal	ID: 6541593 Total All Funds
Activities / Phase: Site Ha Operating GF Operating G - Pvt/Local - Federal Site: TRUCK CITY TRUCK S Activities / Phase: Other- Operating GF Operating G	zard Assessment - Operating Recovered LUST 	t/Initial Investigati	ion Operating ELSA \$135,000	Operating Subtotal \$135,000	Capital State Building	Capital	Capital	Capital ELSA	Capital Subtotal	Total All Funds
Operating GF - Pvt/Local Site: TRUCK CITY TRUCK S Activities / Phase: Other- Operating GF Operating G	Operating Recovered LUST STOP Non Cleanup	Operating	Operating ELSA \$135,000	Subtotal \$135,000	Building			ELSA	Subtotal	All Funds
- Pvt/Local - Federal Site: TRUCK CITY TRUCK S Activities / Phase: Other- Operating GF Operating G	Recovered LUST		ELSA \$135,000	Subtotal \$135,000	Building			ELSA	Subtotal	All Funds
Operating GF Operating G	Ion Cleanup							\$0	\$0	\$135,000
Activities / Phase: Other-	Ion Cleanup		Stat	tus: Cleanup S	Started					
Operating GF Operating G	•					Rank: 3	LD: 10	CSID): 5176	FSID: 2673
	Operating									
	 Operating Recovered LUST 	Operating STCA	Operating ELSA	Operating Subtotal	Capital State Building	Capital CSA	Capital STCA	Capital ELSA	Capital Subtotal	Total All Funds
		\$244		\$244	1			\$0	\$0	\$244
Snohomish County										
Site: AMERICAN LEGION P	ROPERTY		Stat	tus: Cleanup S	Started	Rank:	LD: 44	CSID:	10597 FS	ID: 81358479
Activities / Phase: Feasib	lity Study & Reme	edy Selection								
Operating GF Operating G - Pvt/Local - Federal	 Operating Recovered LUST 	Operating STCA	Operating ELSA	Operating Subtotal	Capital State Building	Capital CSA	Capital STCA	Capital ELSA	Capital Subtotal	Total All Funds
				\$0				\$289,940	\$289,940	\$289,940

One. Doento	EVERETT			Sta	atus: Cleanup S	Started	Rank: 2	LD: 38	COID	: 4534	FSID: 270
Activities / Ph	ase: Feasibilit	y Study & Reme	edy Selection								
Operating GF - Pvt/Local	Operating GF - Federal	Operating Recovered LUST	Operating STCA	Operating ELSA	Operating Subtotal	Capital State Building	Capital CSA	Capital STCA	Capital ELSA	Capital Subtotal	Total All Funds
			\$47,396		\$47,396	5			\$0	\$0	\$47,39
Site: EVERET	T SMELTER CL	EANUP SITE		Sta	atus: Cleanup S	Started	Rank: 1	LD: 38	CSID	: 4298	FSID: 274
Activities / Ph		tion, Emergency	y Actions/Interim	Actions, Engine	eering Design, F	easibility Study	& Remedy Sele	ection, Other-No	on Cleanup,		
Operating GF - Pvt/Local	Operating GF - Federal	Operating Recovered LUST	Operating STCA	Operating ELSA	Operating Subtotal	Capital State Building	Capital CSA	Capital STCA	Capital ELSA	Capital Subtotal	Total All Funds
					\$0		\$7,122,351		\$0	\$7,122,351	\$7,122,35
Site: Monte C	risto Mining Are	a		Sta	atus: Cleanup S	Started	Rank: 1	LD: 39	CSID	: 4550 F	SID: 225139
	risto Mining Are ase: Construc		Cleanup, Reme		-	Started	Rank: 1	LD: 39	CSID	: 4550 F	SID: 225139
Activities / Ph			Cleanup, Reme Operating STCA		ons	Started Capital State Building	Rank: 1 Capital CSA	LD: 39 Capital STCA	CSID Capital ELSA	: 4550 F Capital Subtotal	SID: 225139 Total All Funds
Activities / Ph Operating GF	ase: Construc Operating GF	tion, Other-Non Operating Recovered	Operating	dial Investigatio	ons Operating	Capital State	Capital	Capital	Capital	Capital	Total All Funds
Activities / Ph Operating GF - Pvt/Local	ase: Construc Operating GF	tion, Other-Non Operating Recovered LUST	Operating	dial Investigatio	Operating Subtotal	Capital State	Capital CSA	Capital	Capital ELSA	Capital Subtotal \$3,145,294	Total
Activities / Ph Operating GF - Pvt/Local Site: Port Gar	ase: Construc Operating GF - Federal	tion, Other-Non Operating Recovered LUST Areawide)	Operating	dial Investigatio	Operating Subtotal \$0	Capital State	Capital CSA \$3,145,294	Capital STCA	Capital ELSA \$0	Capital Subtotal \$3,145,294	Total All Funds \$3,145,29
Activities / Ph Operating GF - Pvt/Local Site: Port Gar Activities / Ph	ase: Construc Operating GF - Federal	tion, Other-Non Operating Recovered LUST Areawide)	Operating	dial Investigatio	Operating Subtotal \$0	Capital State	Capital CSA \$3,145,294	Capital STCA	Capital ELSA \$0	Capital Subtotal \$3,145,294	Total All Funds \$3,145,29

· Pvt/Local · Federal Recovered STCA · ELSA Subtotal Building CSA STCA ELSA Subtotal All Spokane County S244 S244 S244 S244 S0	Operating GF Operating Operating Operating Operating Capital C	Total
Pvt/Local · Federal Recovered LUST STCA ELSA Subtotal Building CSA STCA ELSA Subtotal All Spokane County S244 S244 S244 S244 S244 S0	- Pvt/Local - Federal Recovered STCA ELSA Subtotal Building CSA STCA ELSA Subtotal	Total
Spokane County Site: City Parcel Status: Cleanup Started Rank: 2 LD: 3 CSID: 1023 F4 Site: City Parcel Construction, Other-Non Cleanup, Remedial Investigations Operating GF Operating Recovered LUST Operating STCA Operating ELSA Capital State Building Capital State Capital State STCA Capital Subtotal States: Cleanup Started Rank: LD: Capital State STCA Status: NFA Rank: LD: 6 CSID: 2680 F4 Site: FUDS FAIRCHILD NIKE 45		All Funds
Site: City Parcel Status: Cleanup Started Rank: 2 LD: 3 CSID: 1023 F3 Activities / Phase: Construction, Other-Non Cleanup, Remedial Investigations Operating 9 Operating - Pvt/Local Operating - Federal Operating Recovered LUST Operating STCA Operating ELSA Capital State Building Capital CSA Capital STCA Capital ELSA Tal Subtotal Tal Subtotal Capital Status: Cleanup Started Capital Status: Cleanup Started Capital Status: Cleanup Started Capital Status: Cleanup Started Rank: LD: Capital Capital Status Capital Status Status: Cleanup Started Rank: LD: Capital Status Cap	\$244 \$244 \$0 \$0	\$24
Activities / Phase: Construction, Other-Non Cleanup, Remedial Investigations Operating GF Operating r-Pvt/Local Operating r-Federal Operating Recovered LUST Operating STCA Operating ELSA Operating Subtotal Capital State Building Capital CSA Capital STCA Capital Subtotal Capital Subtotal Site: Fitzgerald Motors Status: Cleanup Started Rank: LD: CSID: 12737 FSID: Activities / Phase: Construction, Other-Non Cleanup Operating STCA Operating ELSA Operating Subtotal Capital Building Capital CSA Capital STCA Capital Subtotal Capital Subtotal Capital Status: Capital Status	Spokane County	
Operating GF Capital LUST Capital State Building Capital State Building Capital Capital Capital Capital State Building Capital Cup Capital Capit	Site: City Parcel Status: Cleanup Started Rank: 2 LD: 3 CSID: 1023	FSID: 65
· Pvt/Local· FederalRecovered LUSTSTCAELSASubtotalBuildingCSASTCAELSASubtotalAllSite:Fitzgerald MotorsStatus:Status:Status:Cleanup StartedRank:LD:Stats:Stats:Stats:Stats:Stats:Stats:CapitalStats:Stats:Stats:Stats:CapitalStats:Stats:Stats:CapitalCapitalCapitalCapitalCapitalCapitalCapitalCapitalCapitalSubtotalAllOperating GF - Pvt/LocalOperating - FederalOperating LUSTOperating STCAOperating ELSAOperating SubtotalOperating SubtotalCapital SubtotalStats Stats:Capital Stats:Capital STCACapital ELSACapital SubtotalCapital Stats:Capital Stats:Capital STCACapital Stats:Capital SubtotalCapital Stats:<	Activities / Phase: Construction, Other-Non Cleanup, Remedial Investigations	
Site: Fitzgerald Motors Status: Cleanup Started Rank: LD: CSID: 12737 FSID: Activities / Phase: Construction, Other-Non Cleanup Operating GF -Pvt/Local Operating -Federal Operating Recovered LUST Operating STCA Operating ELSA Capital Subtotal Capital Building Capital CSA Capital STCA Capital Subtotal Capital Subtotal Capital STCA Capital Subtotal Capital STCA Capital Subtotal Capital STCA Capital STCA Capital STCA Capital STCA Capital STCA Capital STCA Capital Subtotal Capital STCA Capital STCA Capital Subtotal Capital STCA Capital STCA Capital Subtotal Capital STCA Capital SUBTOL Capital STCA Capital SUBTOL Capital STCA Capital SUBTOL Capital STCA Capital SUBTOL Capital STCA Capital STCA	- Pvt/Local - Federal Recovered STCA ELSA Subtotal Building CSA STCA ELSA Subtotal A	Total All Funds
Activities / Phase: Construction, Other-Non Cleanup Operating GF - Pvt/Local Operating - Federal Operating Recovered LUST Operating STCA Operating ELSA Operating Subtotal Capital State Building Capital CSA Capital STCA Capital Subtotal Capital Subtotal Site: FUDS FAIRCHILD NIKE 45 Status: NFA Rank: LD: 6 CSID: 2680 F Activities / Phase: Engineering Design, Other-Non Cleanup, Remedial Investigations Operating Subtotal Operating Subtotal Capital State Building Capital State CSA Capital STCA Capital Subtotal F Operating GF - Pvt/Local Operating - Federal Operating Recovered LUST Operating STCA Operating ELSA Operating Subtotal Capital State Building Capital CSA Capital STCA Capital Subtotal Capital Subtotal	\$0 \$165,596 \$165,596	\$165,59
Operating GF - Pvt/Local Operating GF - Federal Operating Recovered LUST Operating STCA Operating ELSA Operating Subtotal Capital Building Capital CSA Capital STCA Capital ELSA Capital Subtotal Site: FUDS FAIRCHILD NIKE 45 Status: NFA Rank: LD: 6 CSID: 2680 FS Activities / Phase: Engineering Design, Other-Non Cleanup, Remedial Investigations Operating STCA Operating STCA Operating ELSA Operating Subtotal Capital Building Capital CSA Capital STCA Capital Subtotal Capital Subtotal T	Site: Fitzgerald Motors Status: Cleanup Started Rank: LD: CSID: 12737 FSI	D: 437507
- Pvt/Local - Federal Recovered LUST STCA ELSA Subtotal Building CSA STCA ELSA Subtotal All Site: FUDS FAIRCHILD NIKE 45 Status: NFA Rank: LD: 6 CSID: 2680 FS Site: FUDS FAIRCHILD NIKE 45 Status: NFA Rank: LD: 6 CSID: 2680 FS Activities / Phase: Engineering Design, Other-Non Cleanup, Remedial Investigations Operating Operating Gperating Capital State Capital State T Operating GF Operating Operating Operating Subtotal Subtotal Building CSA STCA ELSA Subtotal All	Activities / Phase: Construction, Other-Non Cleanup	
Site: FUDS FAIRCHILD NIKE 45 Status: NFA Rank: LD: 6 CSID: 2680 FS Activities / Phase: Engineering Design, Other-Non Cleanup, Remedial Investigations Operating GF Operating GF Operating GF Operating GF Operating GF Operating STCA Operating BLSA Capital State Capital State Capital State Capital State STCA Capital State Subtotal All	- Pvt/Local - Federal Recovered STCA ELSA Subtotal Building CSA STCA ELSA Subtotal	Total All Funds
Activities / Phase: Engineering Design, Other-Non Cleanup, Remedial Investigations Operating GF - Pvt/Local Operating - Federal Operating Recovered LUST Operating STCA Operating ELSA Operating Subtotal Capital Building Capital CSA Capital STCA Capital Subtotal Capital All	\$0 \$7,267 \$7,267	\$7,26
Operating GF - Pvt/LocalOperating Recovered LUSTOperating STCAOperating ELSAOperating SubtotalCapital SubtotalCapital Capital SubtotalCapital State SubtotalCapital State SubtotalCapital State SubtotalCapital SubtotalCapital State SubtotalCapital Subto	Site: FUDS FAIRCHILD NIKE 45 Status: NFA Rank: LD: 6 CSID: 2680	FSID: 12
- Pvt/Local - Federal Recovered STCA ELSA Subtotal Building CSA STCA ELSA Subtotal All	Activities / Phase: Engineering Design, Other-Non Cleanup, Remedial Investigations	
	- Pvt/Local - Federal Recovered STCA ELSA Subtotal Building CSA STCA ELSA Subtotal A	Total All Funds
\$626 \$626 \$158,478 \$158,478 \$	\$626 \$626 \$626 \$158,478 \$158,478	\$159,10

	Indling Facility a	at Freeman		Sta	tus: Awaiting	Cleanup	Rank:	LD: 9	CSID:	12540 FS	ID: 7731937
Activities / Pha	ase: Other-No	n Cleanup									
Operating GF - Pvt/Local	Operating GF - Federal	Operating Recovered LUST	Operating STCA	Operating ELSA	Operating Subtotal	Capital State Building	Capital CSA	Capital STCA	Capital ELSA	Capital Subtotal	Total All Funds
			\$199		\$199)			\$0	\$0	\$19
Site: MARSH/	ALL LANDFILL			Sta	tus: Awaiting	Cleanup	Rank: 4	LD: 6	CSID	1022	FSID: 64
Activities / Pha	ase: Remedial	Investigations									
Operating GF - Pvt/Local	Operating GF - Federal	Operating Recovered LUST	Operating STCA	Operating ELSA	Operating Subtotal	Capital State Building	Capital CSA	Capital STCA	Capital ELSA	Capital Subtotal	Total All Funds
					\$0				\$148,156	\$148,156	\$148,15
Site: SPOKAN	IE RIVER META	LS		Sta	tus: CC-O&M/I	Monitoring	Rank:	LD: 4	CSI	D: 442	FSID: 61519
Activities / Pha	ase: Construct	ion, Other-Non	Cleanup, Progra	am Support							
Operating GF - Pvt/Local	Operating GF - Federal	Operating Recovered LUST	Operating STCA	Operating ELSA	Operating Subtotal	Capital State Building	Capital CSA	Capital STCA	Capital ELSA	Capital Subtotal	Total All Funds
					\$0			\$18,239	\$0	\$18,239	\$18,23
Stevens C	ounty										
	E POST & POL	ES		Sta	tus: Cleanup S	Started	Rank: 3	LD: 7	CS	ID: 46	FSID: 76
Activities / Pha	ase: Other-No	n Cleanup, Rem	nedial Investigati	ons							
Operating GF - Pvt/Local	Operating GF - Federal	Operating Recovered LUST	Operating STCA	Operating ELSA	Operating Subtotal	Capital State Building	Capital CSA	Capital STCA	Capital ELSA	Capital Subtotal	Total All Funds
					\$0			\$136,205	\$0	\$136,205	\$136,20

Activities / Phas Operating GF - Pvt/Local				Sta	tus: Awaiting	Cleanup	Rank: 1	LD: 7	CSI	D: 461 F	SID: 155485
	Operating GF	ion, Feasibility	Study & Remedy	Selection, Othe	er-Non Cleanup	, Remedial Inves	tigations				
	- Federal	Operating Recovered LUST	Operating STCA	Operating ELSA	Operating Subtotal	Capital State Building	Capital CSA	Capital STCA	Capital ELSA	Capital Subtotal	Total All Funds
					\$0		\$201,759		\$0	\$201,759	\$201,75
Thurston C	ounty										
Site: BLACK LA	AKE GROCER	(Sta	tus: Cleanup S	Started	Rank: 2	LD: 35	CSID	5037	FSID: 142
Activities / Phas	se: Other-No	n Cleanup									
Operating GF(- Pvt/Local	Operating GF - Federal	Operating Recovered LUST	Operating STCA	Operating ELSA	Operating Subtotal	Capital State Building	Capital CSA	Capital STCA	Capital ELSA	Capital Subtotal	Total All Funds
	\$332		\$37		\$369)			\$0	\$C	\$36
Site: BMT NOR	THWEST AKA	RELIABLE ST	EEL	Sta	tus: Cleanup S	Started	Rank: 1	LD: 22	CSID	: 4076 FS	SID: 6992324
Activities / Phas	se: Feasibility	/ Study & Reme	dy Selection, Ot	her-Non Cleanu	ıp, Remedial Inv	vestigations					
Operating GF - Pvt/Local	Operating GF - Federal	Operating Recovered LUST	Operating STCA	Operating ELSA	Operating Subtotal	Capital State Building	Capital CSA	Capital STCA	Capital ELSA	Capital Subtotal	Total All Funds
			\$707		\$707			\$68,342	\$0	\$68,342	\$69,04
Site: BUDD INL	ET SEDIMENT			Sta	tus: Cleanup S	Started	Rank:	LD: 22	CSID	: 2245 F	SID: 309710
	Demedia	Investigations									
Activities / Phas	se: Remedia			Operating	Operating	Capital State	Capital	Capital	Capital	Capital	Tatal
Activities / Phas Operating GF - Pvt/Local		Operating Recovered LUST	Operating STCA	ELSA	Subtotal	Building	CSA	STCA	ELSA	Subtotal	Total All Funds

	y Marina			Stat	tus: Cleanup S	Started	Rank:	LD: 22	CSID:	6873 FS	ID: 92753273
Activities / Ph	ase: Feasibility	/ Study & Reme	edy Selection, Ot	her-Non Cleanu	р						
Operating GF - Pvt/Local	Operating GF - Federal	Operating Recovered LUST	Operating STCA	Operating ELSA	Operating Subtotal	Capital State Building	Capital CSA	Capital STCA	Capital ELSA	Capital Subtotal	Total All Funds
			\$326		\$326			\$58,377	\$0	\$58,377	\$58,703
Walla Wall	a County										
Site: Schwerin Concaves Walla Walla				Status: Cleanup Started			Rank: 2	LD: 16	CSID:	3956 FS	ID: 1129382
Activities / Ph	ase: Construct	tion, Engineering	g Design, Feasib	ility Study & Re	medy Selection	, Other-Non Clea	anup				
Operating GF - Pvt/Local	Operating GF - Federal	Operating Recovered LUST	Operating STCA	Operating ELSA	Operating Subtotal	Capital State Building	Capital CSA	Capital STCA	Capital ELSA	Capital Subtotal	Total All Funds
					\$0			\$241,754	\$0	\$241,754	\$241,75
Site: WA DOC	WASHINGTON	STATE PENITI	ENTIARY	Stat	tus: Cleanup S	Started	Rank: 3	LD: 16	CSID:	4971	FSID: 77
Activities / Ph	ase: Other-No	n Cleanup									
Operating GF - Pvt/Local	Operating GF - Federal	Operating Recovered LUST	Operating STCA	Operating ELSA	Operating Subtotal	Capital State Building	Capital CSA	Capital STCA	Capital ELSA	Capital Subtotal	Total All Funds
			\$87		\$87			\$0	\$0	\$0	\$87
Whatcom	County										
Site: BLAINE				Stat	us: CC-O&M/I	Monitoring	Rank:	LD: 42	CSID:	6044 FS	ID: 4212829 [,]
	ase: Other-No	n Cleanup, Post	t-Construction O	peration & Main	t/Monitoring						
Activities / Ph			Operating	Operating	Operating Subtotal	Capital State Building	Capital CSA	Capital STCA	Capital ELSA	Capital Subtotal	Total All Funds
	Operating GF - Federal	Operating Recovered LUST	STCA	ELSA	Subtotal						

	tation			Sta	tus: Cleanup S	Started	Rank: 1	LD: 42	CSI	D: 102	FSID: 289
Activities / Pha	ase: Other-No	n Cleanup									
Operating GF - Pvt/Local	Operating GF - Federal	Operating Recovered LUST	Operating STCA	Operating ELSA	Operating Subtotal	Capital State Building	Capital CSA	Capital STCA	Capital ELSA	Capital Subtotal	Total All Funds
			\$244		\$244	1			\$0	\$0	\$24
Site: PSI Belli	ngham Bay (Mu	Itiple / Areawid	le)	Sta	tus:		Rank:	LD:	CSID:	-99006	FSI
Activities / Pha	ase: Construct Maint/Mo	tion, Engineering	g Design, Feasik m Support, Rem	oility Study & Re edial Investigat	emedy Selection	, Other-Non Cle	anup, Post-Co	onstruction Oper	ration &		
Operating GF - Pvt/Local	Operating GF - Federal	Operating Recovered LUST	Operating STCA	Operating ELSA		Capital State Building	Capital CSA	Capital STCA	Capital ELSA	Capital Subtotal	Total All Funds
					\$0			\$430,762	\$1,068,668	\$1,499,430	\$1,499,43
Site: RG HALI	EY INTL CORP			Sta	tus: Cleanup \$	Started	Rank: 3	LD: 40	CSID	: 3928	FSID: 287
	Other No.										
Activities / Pha	ase: Other-No	n Cleanup									
Activities / Pha Operating GF - Pvt/Local	Operating GF - Federal	Operating Recovered LUST	Operating STCA	Operating ELSA	Operating Subtotal	Capital State Building	Capital CSA	Capital STCA	Capital ELSA	Capital Subtotal	Total All Funds
Operating GF	Operating GF	Operating Recovered		ELSA		Building				Subtotal	All Funds
Operating GF	Operating GF - Federal	Operating Recovered	STCA	ELSA	Subtotal	Building			ELSA	Subtotal	All Funds
Operating GF - Pvt/Local	Operating GF - Federal	Operating Recovered	STCA	ELSA	Subtotal	Building			ELSA \$0	Subtotal \$0	All Funds
Operating GF - Pvt/Local Yakima Cc Site: Bobs Au	Operating GF - Federal	Operating Recovered LUST	STCA \$282	ELSA	Subtotal \$282 tus: Cleanup \$	Building 2 Started	CSA Rank:	SŤCA	ELSA \$0	Subtotal \$0	All Funds
Operating GF - Pvt/Local Yakima Cc Site: Bobs Au Activities / Pha	Operating GF - Federal	Operating Recovered LUST	STCA \$282	ELSA	Subtotal \$282 tus: Cleanup \$	Building 2 Started	CSA Rank:	SŤCA	ELSA \$0	Subtotal \$0	All Funds

Site. Duella L	USTs (Multiple S	Sites)		Sta	tus:		Rank:	LD:	CSID: -	99010	FSID:	
Activities / Ph	ase: Other-Nor	n Cleanup										
Operating GF - Pvt/Local	Operating GF - Federal	Operating Recovered LUST	Operating STCA	Operating ELSA	Operating Subtotal	Capital State Building	Capital CSA	Capital STCA	Capital ELSA	Capital Subtotal	Total All Funds	
	\$900		\$100		\$1,000				\$0	\$0	\$1,00	
Site: COZY C	ORNERS GROCI	ERY		Sta	tus: Awaiting	Cleanup	Rank:	LD: 15	CSID:	11660 FS	D: 3791485	
Activities / Ph	ase: Other-Nor	n Cleanup, Rem	nedial Investigati	ons								
Operating GF - Pvt/Local	Operating GF - Federal	Operating Recovered LUST	Operating STCA	Operating ELSA	Operating Subtotal	Capital State Building	Capital CSA	Capital STCA	Capital ELSA	Capital Subtotal	Total All Funds	
					\$0			\$19,413	\$0	\$19,413	\$19,41	
Site: Frenchie	s Fill N Food			Status: Cleanup Started			Rank:	LD: 15	CSID:	6570 FS	D: 7249331	
Activities / Ph	ase: Feasibility	Study & Reme	edy Selection, Ot	her-Non Cleanu	p, Remedial Inv	restigations						
Operating GF - Pvt/Local	Operating GF - Federal	Operating Recovered LUST	Operating STCA	Operating ELSA	Operating Subtotal	Capital State Building	Capital CSA	Capital STCA	Capital ELSA	Capital Subtotal	Total All Funds	
					\$0			\$100,796	\$70,080	\$170,875	\$170,87	
Site: Gold Nu	gget Market			Status: Cleanup Started			Rank: 5	LD: 15	CSID:	5818 FS	D: 2857567	
Activities / Ph	ase: Construct	ion, Other-Non	Cleanup, Reme	dial Investigation	าร							
Operating GF - Pvt/Local	Operating GF - Federal	Operating Recovered LUST	Operating STCA	Operating ELSA	Operating Subtotal	Capital State Building	Capital CSA	Capital STCA	Capital ELSA	Capital Subtotal	Total All Funds	
		Recovered				Building						
	- Federal	Recovered		ELSA	Subtotal	Building		STCA	ELSA \$10,518	Subtotal \$236,168	All Funds	
- Pvt/Local Site: Meza Ma	- Federal	Recovered LUST	STCA	ELSA	Subtotal \$0	Building	ĊŚA	STCA \$225,650	ELSA \$10,518	Subtotal \$236,168	All Funds \$236,16	
- Pvt/Local Site: Meza Ma Activities / Ph	- Federal	Recovered LUST	STCA	ELSA	Subtotal \$0	Building	ĊŚA	STCA \$225,650	ELSA \$10,518	Subtotal \$236,168	All Funds \$236,16	

	РОТЖ			Sta	tus: Cleanup S	started	Rank: 3	LD: 15	CSID:	6057 FS	ID: 42788675
Activities / Pha			y Actions/Interim oring, Remedial		ility Study & Rer	medy Selection,	Other-Non Cle	anup, Post-Con	struction		
Operating GF Operating - Pvt/Local - Federa		Operating Recovered STCA LUST		Operating Operating Capital State ELSA Subtotal Building			Capital CSA	STCA	Capital ELSA	Capital Subtotal	Total All Funds
					\$0			\$22,392	\$184,786	\$207,178	\$207,178
Site: PET HEA				Status: Cleanup Started			Rank:	LD: 15	CSID:	6137 FS	ID: 46612158
Activities / Pha	ase: Feasibility	/ Study & Reme	edy Selection, R	emedial Investig	ations						
Operating GF - Pvt/Local	Operating GF - Federal	Operating Recovered LUST	Operating STCA	Operating ELSA	Operating Subtotal	Capital State Building	Capital CSA	Capital STCA	Capital ELSA	Capital Subtotal	Total All Funds
					\$0			\$812	\$134,361	\$135,173	\$135,173
Site: Pik A Po	p 11			Sta	tus: Cleanup S	started	Rank: 3	LD: 15	CSID:	4933	FSID: 520
Site: Pik A Po Activities / Pha	-	n Cleanup, Ren	nedial Investigat		tus: Cleanup S	started	Rank: 3	LD: 15	CSID	4933	FSID: 52
Activities / Pha	-	n Cleanup, Ren Operating Recovered LUST	nedial Investigat Operating STCA		tus: Cleanup S Operating Subtotal	itarted Capital State Building	Rank: 3 Capital CSA	LD: 15 Capital STCA	CSID: Capital ELSA	4933 Capital Subtotal	FSID: 520 Total All Funds
Activities / Phate of the other	ase: Other-No Operating GF	Operating Recovered	Operating	ions Operating	Operating	Capital State Building	Capital	Capital	Capital	Capital	Total All Funds
Activities / Phate of the other	ase: Other-No Operating GF - Federal	Operating Recovered	Operating	ons Operating ELSA	Operating Subtotal	Capital State Building	Capital	Capital STCA	Capital ELSA \$0	Capital Subtotal \$34,842	Total
Activities / Pha Operating GF - Pvt/Local	ase: Other-No Operating GF - Federal ervices	Operating Recovered LUST	Operating STCA	ons Operating ELSA	Operating Subtotal \$0 tus: Cleanup S	Capital State Building	Capital CSA	Capital STCA \$34,842	Capital ELSA \$0	Capital Subtotal \$34,842	Total All Funds \$34,842
Activities / Pha Operating GF - Pvt/Local Site: Robys S Activities / Pha	ase: Other-No Operating GF - Federal ervices	Operating Recovered LUST	Operating STCA	ions Operating ELSA Sta	Operating Subtotal \$0 tus: Cleanup S	Capital State Building	Capital CSA	Capital STCA \$34,842	Capital ELSA \$0	Capital Subtotal \$34,842	Total All Funds \$34,842

	Heights Elemen			Sta	tus: Cleanup	Starteu	Rank: 5	LD: 15	0012	: 3874	FSID: 22120
Activities / Ph	ase: Construc	tion, Other-Non	Cleanup, Reme	dial Investigatior	าร						
Operating GF - Pvt/Local	Operating GF - Federal	Operating Recovered LUST	Operating STCA	Operating ELSA	Operating Subtotal	Capital State Building	Capital CSA	Capital STCA	Capital ELSA	Capital Subtotal	Total All Funds
					\$0			\$1,496,861	\$0	\$1,496,861	\$1,496,86
Site: Tiger Oi	I (Multiple Sites)	•		Sta	tus:		Rank:	LD:	CSID:	-99007	FSI
Activities / Ph	ase: Construc	tion, Other-Non	Cleanup, Reme	dial Investigatior	าร						
Operating GF - Pvt/Local	Operating GF - Federal	Operating Recovered LUST	Operating STCA	Operating ELSA	Operating Subtotal	Capital State Building	Capital CSA	Capital STCA	Capital ELSA	Capital Subtotal	Total All Funds
			\$175	\$374,129	\$374,304				\$154,030	\$154,030	\$528,33
							Denk		CCID		FOI
Site: Yakima	School District	(Multiple Sites)		Stat	tus:		Rank:	LD:	CSID:	-99008	F31
		(Multiple Sites)		Sta	ius:		Kalik:	LD:	CSID:	-99008	FSI
Activities / Ph		,	Operating STCA	Operating ELSA	Operating Subtotal	Capital State Building	Capital CSA	Capital STCA	Capital ELSA	Capital Subtotal	Total
Activities / Ph Operating GF	ase: Other-No	on Cleanup Operating Recovered	Operating	Operating	Operating	Building	Capital	Capital	Capital	Capital Subtotal	Total All Funds
Activities / Ph Operating GF - Pvt/Local	ase: Other-No	Operating Recovered LUST	Operating STCA	Operating ELSA	Operating Subtotal	Building	Capital	Capital STCA	Capital ELSA \$0	Capital Subtotal \$116	Total All Funds \$11
Activities / Ph Operating GF - Pvt/Local Site: Yakima	ase: Other-No Operating GF - Federal	Operating Recovered LUST	Operating STCA ey Barn	Operating ELSA Stat	Operating Subtotal \$(tus: Awaiting	Building	Capital CSA	Capital STCA \$116	Capital ELSA \$0	Capital Subtotal \$116	All Funds
Activities / Ph Operating GF - Pvt/Local Site: Yakima Activities / Ph	ase: Other-No Operating GF - Federal Valley Transpor	Operating Recovered LUST	Operating STCA ey Barn	Operating ELSA Stat	Operating Subtotal \$(tus: Awaiting	Building	Capital CSA	Capital STCA \$116	Capital ELSA \$0	Capital Subtotal \$116	Total All Funds \$11

nie. Central R	agion Safa Sa	ile (Multi/Aree)	wide)	Sto	tus:		Rank:	LD:	CSID: -	00014	FSID
Site: Central Region - Safe Soils (Multi/Areawide)				314	lus.		Ralik.	LD.	C3ID	99014	FOIL
Activities / Pha	se: Other-No	n Cleanup									
Operating GF - Pvt/Local	Operating GF - Federal	Operating Recovered LUST	Operating STCA	Operating ELSA	Operating Subtotal	Capital State Building	Capital CSA	Capital STCA	Capital ELSA	Capital Subtotal	Total All Funds
			\$225		\$225	5			\$0	\$0	\$22
Site: LUST-Related (Multiple Sites)				Status:			Rank:	LD:	CSID: -	99015	FSID
Activities / Pha	se: Other-Nor	n Cleanup, Post	t-Construction O	peration & Main	t/Monitoring						
Operating GF - Pvt/Local	Operating GF - Federal	Operating Recovered LUST	Operating STCA	Operating ELSA	Operating Subtotal	Capital State Building	Capital CSA	Capital STCA	Capital ELSA	Capital Subtotal	Total All Funds
	\$26,344		\$2,927		\$29,271				\$0	\$0	\$29,27
ite: Port Gard	Iner & Fidalgo I	Bay (Areawide))	Sta	tus:		Rank:	LD:	CSID: -	99011	FSI
Activities / Pha	se: Other-No	n Cleanup, Prog	gram Support								
Operating GF	Operating GF	Operating	Operating	Operating	Operating	Capital State	Capital	Capital	Capital	Conital	
- Pvt/Local	- Federal	Recovered LUST	STCA	ELSA	Subtotal	Building	CSA	STCA	ELSA	Capital Subtotal	Total All Funds
- PVVLOCAI	- Federal	Recovered	STCA	ELSA		Building					All Funds
	- Federal Regional Back	Recovered LUST	STCA		Subtotal	Building		STCA	ELSA	Subtotal \$14,961	
	Regional Back	Recovered LUST	STCA		Subtotal \$0	Building	ĊSA	STCA \$14,961	ELSA \$0	Subtotal \$14,961	All Funds \$14,96
Site: PSI NOP I	Regional Backs	Recovered LUST	STCA		Subtotal \$0	Building	ĊSA	STCA \$14,961	ELSA \$0	Subtotal \$14,961	All Funds \$14,96

Activities / Phase: Feasibility Study & Remedy Selection, Other-Non Cleanup, Site Hazard Assessment/Initial Investigation Operating GF - Pvt/Local Operating GF - Federal Operating Recovered LUST Operating STCA Operating ELSA Operating Subtotal Capital State Building Capital CSA Capital STCA Capital Subtotal Capital Subtotal Site: Voluntary Cleanup Program (Multiple Sites) Status: Rank: LD: CSID: -99016 Activities / Phase: Other-Non Cleanup Operating Operating Operating Operating Operating Operating Operating Operating Operating Capital State Capital Status: Rank: LD: CSID: -99016	Total All Funds \$116,23 FSII
- Pvt/Local - Federal Recovered LUST STCA ELSA Subtotal Building CSA STCA ELSA Subtotal \$34,644 \$823 \$35,467 \$80,764 \$80,764 \$0 \$0 \$80,764 \$0	All Funds \$116,23
Site: Voluntary Cleanup Program (Multiple Sites) Status: Rank: LD: CSID: -99016 Activities / Phase: Other-Non Cleanup Volume Volume Volume Volume	
Activities / Phase: Other-Non Cleanup	FSII
Operating GF - Pvt/LocalOperating - FederalOperating RecoveredOperating STCAOperating ELSAOperating SubtotalCapital BuildingCapital CSACapital CapitalCapital Capital SUCACapital Subtotal	Total All Funds
\$1,821 \$1,821 \$1,821	0 \$1,82
Deperating GF Operating GF Operating Operating Operating Operating Capital Capital	Total All Funds
LUST	All Funds
\$0 \$472,241 \$0 \$472,24	\$472,24

Z-Other											
Site: Info & P	Policy Section C	Seneral		Sta	atus:		Rank:	LD:	CSID	: -77001	FSID
Activities / Ph	ase: Other-N	on Cleanup, Pro	gram Support								
Operating GF - Pvt/Local	Operating GF - Federal	Operating Recovered LUST	Operating STCA	Operating ELSA	Operating Subtotal	Capital Sta Building		Capital STCA	Capital ELSA	Capital Subtotal	Total All Funds
	\$325,330		\$91,112	\$19,164	\$435,606	6		\$102,91	7 \$49,24	\$152,161	\$587,76
Site: Contract	ts / Work Supp	ortive of Clean	qu	Sta	atus:		Rank:	LD:	CSID	: -77002	FSID
Activities / Ph				ly Selection, Leg emedial Investig				Cleanup, Post-C	construction Ope	eration	
Operating GF - Pvt/Local	Operating GF - Federal	Operating Recovered LUST	Operating STCA	Operating ELSA	Operating Subtotal	Capital Stat Building		Capital STCA	Capital ELSA	Capital Subtotal	Total All Funds
	\$198,623	\$71,448	\$33,714	\$250	\$304,035	\$3,004,20	67	\$232,920	0\$0	\$3,237,187	\$3,541,22
Site: Other - N	Not Site-Specifi	c		Sta	atus:		Rank:	LD:	CSID	-77777	FSID
Activities / Ph								estments, Other- Assessment/Init			
Operating GF - Pvt/Local	Operating GF - Federal	Operating Recovered LUST	Operating STCA	Operating ELSA	Operating Subtotal	Capital Sta Building	te Capital CSA	Capital STCA	Capital ELSA	Capital Subtotal	Total All Funds
	\$83,944	\$0	\$39,432	\$51,656	\$175,032	2 \$761,2	50	(\$12,266	6) \$26,27	2 \$775,256	\$950,28
					-	-				-	
Grand Tot	als:										
Operating GF - Pvt/Local	Operating GF - Federal	Operating Recovered LUST	Operating (STCA			pital State Building	Capital CSA	Capital STCA	Capital ELSA	Capital Subtotal	Total All Funds
1 14 20001											

Appendix F: Public Participation Grants (PPG) Financial Table

> See Chapter 5 for discussions about this table.

Public Participation Grants (PPG) Financial Table

2013-15 Biennium Recipient Name	Public Participation Grant Number	Environmental Legacy Stewardship Account	2013-15 Biennium Expenditures	Brief Description of Work
Brackett's Landing Foundation	G1400336	\$20,000	\$20,000	Inform and involve the community in the UNOCAL / Chevron cleanup site.
Citizens for a Healthy Bay	G1400364	\$78,000	\$78,000	Engage citizens in protecting the health of Commencement Bay.
Columbia Riverkeeper	G1400358	\$120,000	\$120,000	Inform and involve the community in the Hanford site cleanup.
Duwamish River Cleanup Coalition	G1400366	\$120,000	\$120,000	Inform and engage citizens, organizations, and agencies on the cleanup of the Duwamish River.
Environmental Coalition of South Seattle	G1400477	\$63,000	\$63,000	Oil spill prevention education and outreach to small businesses in Snohomish County.
Facing the Future	G1400438	\$90,000	\$90,000	Begin development of a comprehensive environmental textbook for high school students statewide.
Friends of Skagit Beaches	G1400337	\$113,000	\$113,000	Inform and engage the community near the Anacortes baywide cleanup project.
Futurewise	G1400341	\$100,000	\$100,000	Citizen engagement at Port Gardner Bay Cleanup
Futurewise	G1400518	\$113,000	\$113,000	Citizen engagement at Algona/Boeing Fabrication Plant
Georgetown Crime Prevention and Community	G1400357	\$50,000	\$50,000	Inform and engage the community near the Philip Services Corporation Georgetown cleanup site.
Habitat for Humanity Seattle S. King CO	G1400471	\$110,000	\$110,000	Education and outreach to the community to increase construction waste diversion from landfills in King County.
Hanford Challenge	G1400339	\$120,000	\$120,000	Inform and involve the community in the Hanford site cleanup.
Hanford Learning	G1400470	\$61,000	\$61,000	Public Participation in Hanford Cleanup Process
Heart of America	G1400478	\$80,000	\$80,000	Inform and involve the community in the Hanford site cleanup.
Heart of America Northwest	G1400445	\$115,000	\$115,000	Inform and involve the community in the Hanford site cleanup.
Heart of America Northwest	G1400446	\$110,000	\$110,000	Inform and involve the community in the Hanford site cleanup.
Heart of America Northwest	G1400447	\$75,000	\$75,000	Inform and involve the community in the Hanford site cleanup.
Institute of Neurotoxicology and Neurological Disorders	G1400340	\$30,000	\$30,000	Community outreach related to the Cedar Grove Compost Facilities in Snohomish and King Counties.

Washington State Department of Ecology

Public Participation Grants (PPG) Financial Table

2013-15 Biennium Recipient Name	Public Participation Grant Number	Environmental Legacy Stewardship Account	2013-15 Biennium Expenditures	Brief Description of Work
Institute of Neurotoxicology and Neurological Disorders	G1400403	\$60,000	\$60,000	Community outreach related to the Cedar Grove Compost Facilities in Snohomish and King Counties.
Just Health Action	G1400474	\$39,000	\$39,000	Develop an Environmental Justice curriculum that addresses Beyond Waste principles and strategies.
Lake Roosevelt Forum	G1400365	\$46,000	\$46,000	Citizen information and involvement for the Lake Roosevelt remedial investigation and feasibility study in Lincoln, Stevens, Ferry, and Grant Counties.
Network for Business Innovation and Sustainability	G1400467	\$120,000	\$120,000	Engage businesses to overcome barriers to effective waste diversion and materials exchange.
Nisqually River Foundation	G1400441	\$83,000	\$83,000	Engaging students and teachers in watershed based education and environmental action projects.
Olympic Environmental Council	G1400359	\$65,000	\$65,000	Inform and engage the public about the Rayonier Mill cleanup.
Pacific NW Pollution Prevention Resource	G1400472	\$54,000	\$54,000	Safer alternatives outreach to the automotive service sector.
Port Townsend Marine Science Center	G1400469	\$104,000	\$104,000	Public education about marine toxins in Puget Sound.
Puget Creek Restoration Society	G1400473	\$33,000	\$33,000	Puget Sound Stormwater Pollution Education
Puget Soundkeeper Alliance	G1400439	\$60,000	\$60,000	Provide technical assistance to improve environmental practices at marinas, and provide environmental information and supplies to boaters around the state.
Re Sources for Sustainable Communities	G1400380	\$79,000	\$79,000	Public information and outreach about stormwater impacts on Bellingham and Fidalgo Bay in Skagit County.
Salish Sea Expeditions	G1400444	\$118,000	\$118,000	Science and environmental education program for youth in grades 5 – 12 in the Puget Sound area (Island, Jefferson, King, Kitsap, Mason, Pierce, Skagit, Snohomish, Thurston, and Whatcom Counties).
Seattle Tilth Association	G1400440	\$100,000	\$100,000	Education and outreach on organics recycling.
Spokane Neighborhood Action Partner	G1400426	\$80,000	\$80,000	Begin work on a program for residents in Spokane, Stevens, and Pend Oreille Counties, and in the Spokane Indian Reservation on ways to reduce waste and toxic chemical use in and around their homes.

Public Participation Grants (PPG) Financial Table

2013-15 Biennium Recipient Name	Public Participation Grant Number	Environmental Legacy Stewardship Account	2013-15 Biennium Expenditures	Brief Description of Work
Spokane River Forum	G1400379	\$77,000	\$77,000	Increase community awareness and prevention about toxics and waste entering the Spokane River and associated aquifer system in Spokane, Stevens, and Lincoln Counties.
Sustainable Obtainable Solutions	G1400425	\$109,000	\$109,000	Introducing biochar technology (converting biomass to charcoal for soil amendment) to rural communities in Northeast Washington.
Sustainable Resources Inland Northwest	G1400479	\$30,000	\$30,000	Engage businesses to overcome barriers to effective waste diversion and materials exchange.
Lands Council, The	G1400356	\$55,000	\$55,000	Community outreach related to keeping toxic materials out of the Spokane River, with emphasis on economically- disadvantaged and migrant/immigrant communities, and disadvantaged youth.
Washington Physicians for Social Responsibility	G1400338	\$120,000	\$120,000	Provide statewide public education and outreach about Hanford to promote public participation in the Hanford cleanup.
Yakima Valley Partners Habitat for Humanity	G1400468	\$79,000	\$79,000	Increasing the repurposing of building materials through broad community and targeted contractor outreach.
YMCA OF Greater Seattle	G1400402	\$60,000	\$60,000	Reducing the amount of waste produced by schools through education and outreach.
YMCA of Pierce and Kitsap Counties	G1400378	\$120,000	\$120,000	Providing low-income students with the opportunity to attend the Puget Sound Outdoor Environmental Education program.
Zero Waste Washington	G1400463	\$84,000	\$84,000	Developing "lending libraries" for items in low-income communities for tools as a model of "zero waste".
Zero Waste Washington	G1400466	\$53,000	\$53,000	Expanding the opportunities for recycling and reusing children's car seats in King County.
	Total	\$3,396,000	\$3,396,000	

Note: Totals may not add due to rounding.

Appendix G: Site Hazard Assessment (SHA) Grants Financial Table

> See Chapter 5 for discussions about this table.

Site Hazard Assessment (SHA) Grants Financial Table

Recipient Name for the 2013-15 Biennium	Remedial Action Grant Number	Local Toxics Control Account	2013-15 Biennium Expenditures
Benton-Franklin Health District	G1400035	\$15,000	\$15,000
Chelan-Douglas Health District	G1400044	\$18,000	\$18,000
Clallam County	G1400041	\$38,000	\$38,000
Clark County	G1400040	\$277,000	\$277,000
Grant County Health District	G1400042	\$14,000	\$14,000
Island County Public Health	G1400039	\$31,000	\$31,000
Jefferson County Environmental Health	G1400038	\$14,000	\$14,000
Kitsap County Health District	G1400037	\$189,000	\$189,000
Lewis County Health & Social Services	G1400036	\$29,000	\$29,000
Northeast Tri-County Health District	G1400049	\$23,000	\$23,000
Northeast Tri-County Health District*	G1000145	\$3,000	\$3,000
Skagit County Health Department	G1400046	\$78,000	\$78,000
Snohomish Health District	G1400050	\$143,000	\$143,000
Spokane Regional Health District	G1400051	\$62,000	\$62,000
Tacoma-Pierce County Health Department	G1400033	\$734,000	\$734,000
Tacoma-Pierce County Health Department*	G1200201	\$124,000	\$124,000
Thurston County Public Health	G1400052	\$118,000	\$118,000
Whatcom County Health Department	G1400045	\$156,000	\$156,000
	Total	\$2,066,000	\$2,066,000

Notes: These grants were used to conduct initial investigations and site hazard assessments of contaminated sites reported to Ecology. Some recipient final reimbursements from the 2011-13 biennium were paid in the 2013-15 biennium. Some final reimbursements for the 2013-15 biennium will be paid in the 2017-15 biennium.

Appendix H: Hazardous Sites List (HSL) Information as of June 30, 2015

- This is a list of contaminated sites that have been assessed and ranked as required under RCW 70.105D.030(2).
- The HSL includes some EPA-Lead cleanup sites that are being tracked by EPA (highlighted gray in Appendix H). Although Ecology does not track the status or ranking of these sites, they remain on the HSL. These sites are excluded from the HSL counts reported in Chapters 3 and 4.
- See Chapters 3 and 4 for discussions about the HSL.

County	Leg Dist	FSID	CSID	Cleanup Site Name	City	Rank	Site Status	Date Added to HSL	Site Description / Source of Contamination / Category
Adams	9	559	1688	CMC REAL ESTATE OTHELLO	OTHELLO	5	Cleanup Started	2/15/1991	Bulk Fuel Storage and Handling
Adams	9	564	1731	Crop Production Services Inc Othello	OTHELLO	5	Awaiting Cleanup	8/27/1991	Pesticide Handling
Adams	9	565	1599	PUREGRO RITZVILLE	RITZVILLE	5	Awaiting Cleanup	8/27/1991	Pesticide Handling
Adams	9	557	1908	SOIL & CROP	OTHELLO	2	Cleanup Started	8/31/1990	Pesticide Handling
Adams	9	563	1855	T 16 Ranch	LIND	5	Awaiting Cleanup	2/25/1992	Agricultural & Forestry Operations
Adams	9	570	1856	WASHTUCNA GRANGE SUPPLY	BENGE	3	Awaiting Cleanup	2/3/2004	Bulk Fuel Storage and Handling
Adams	9	568	1869	WASHTUCNA RAILROAD LEASE SITE	WASHTUCNA	4	Awaiting Cleanup	2/3/2004	Bulk Fuel Storage and Handling
Adams	9	560	1730	WWT BATUM FACILITY	BATUM	5	Awaiting Cleanup	2/15/1991	Military Facilities; Munitions Related
Asotin	9	572	1942	ASOTIN COUNTY LANDFILL	CLARKSTON	5	Cleanup Started	8/27/1991	Landfills and Hazardous Waste Facilities
Benton	8	77113577	6650	7 Eleven 25821	RICHLAND	3	Cleanup Started	2/21/2013	Leaking Underground Storage Tanks
Benton	8	6411794	7700	BEAR MART AUTO SALES	KENNEWICK	2	Cleanup Started	6/12/2014	Leaking Underground Storage Tanks
Benton	8	319	7012	Ben Franklin Transit Co	RICHLAND	3	Cleanup Started	8/27/1991	Leaking Underground Storage Tanks
Benton	8	999978	1373	CBC WSU Nurse Training Facility	RICHLAND	3	Awaiting Cleanup	7/22/2007	Leaking Underground Storage Tanks
Benton	8	27223439	5798	CHEVRON STATION 98944	RICHLAND	3	Cleanup Started	1/6/2015	Leaking Underground Storage Tanks
Benton	8	84244226	6750	COLUMBIA PARK MARINA	RICHLAND	2	Cleanup Started	8/18/2010	Leaking Underground Storage Tanks
Benton	8	312	4709	HANFORD 100 AREA DOE	RICHLAND	0	Cleanup Started	2/20/1996	Landfills and Hazardous Waste Facilities
Benton	8	313	4412	HANFORD 1100 AREA DOE	RICHLAND	0	Cleanup Complete- Active O&M/Monitoring	2/20/1996	Landfills and Hazardous Waste Facilities
Benton	8	314	4055	HANFORD 200 AREA DOE	RICHLAND	0	Cleanup Started	2/20/1996	Landfills and Hazardous Waste Facilities
Benton	8	315	4231	HANFORD 300 AREA DOE	RICHLAND	0	Cleanup Started	2/20/1996	Misc Industrial & Commercial Activities
Benton	8	38214358	5992	Jackpot Food Mart 056	RICHLAND	2	Cleanup Started	2/15/2012	Leaking Underground Storage Tanks
Benton	8	85292259	4282	Jerrys Custom Mechanics	WEST RICHLAND	3	Awaiting Cleanup	7/27/2007	Vehicle & Equipment Maintenance
Benton	8	333	4898	KENNEWICK U HAUL	KENNEWICK	3	Cleanup Started	8/27/2002	Leaking Underground Storage Tanks
Benton	8	78835792	7128	L & L Exxon	RICHLAND	2	Cleanup Started	8/18/2010	Leaking Underground Storage Tanks
Benton	8	327	4894	New City Cleaners	RICHLAND	1	Cleanup Started	3/9/1993	Dry Cleaners
Benton	8	79167777	3746	Twin City Metals	KENNEWICK	1	Cleanup Started	2/26/2002	Salvage Yards
Benton	8	13386651	5553	UPTOWN SHOPPING CENTER PCE PLUME	RICHLAND	3	Cleanup Started	8/8/2005	Dry Cleaners, Leaking Underground Storage Tanks
Benton	8	44976422	6105	US BANK FACILITY	RICHLAND	3	Cleanup Started	12/5/2005	Leaking Underground Storage Tanks

County	Leg Dist	FSID	CSID	Cleanup Site Name	City	Rank	Site Status	Date Added to HSL	Site Description / Source of Contamination / Category
Benton	8	2378818	2703	US DOE 100-BC-1	RICHLAND	0	Cleanup Started	7/5/2007	Landfills and Hazardous Waste Facilities
Benton	8	9700762	2724	US DOE 100-BC-2	RICHLAND	0	Cleanup Started	6/6/2007	Landfills and Hazardous Waste Facilities
Benton	8	1927670	2155	US DOE 100-BC-5	RICHLAND	0	Cleanup Started	6/6/2007	Landfills and Hazardous Waste Facilities
Benton	8	393245	3877	US DOE 100-DR-1	RICHLAND	0	Cleanup Started	7/5/2007	Landfills and Hazardous Waste Facilities
Benton	8	1268683	4610	US DOE 100-DR-2	RICHLAND	0	Cleanup Started	7/5/2007	Landfills and Hazardous Waste Facilities
Benton	8	6412945	3887	US DOE 100-FR-1	RICHLAND	0	Cleanup Started	7/5/2007	Landfills and Hazardous Waste Facilities
Benton	8	154273	3455	US DOE 100-FR-2	RICHLAND	0	Cleanup Started	7/5/2007	Landfills and Hazardous Waste Facilities
Benton	8	7261793	2166	US DOE 100-FR-3	RICHLAND	0	Cleanup Started	6/6/2007	Landfills and Hazardous Waste Facilities
Benton	8	5266750	1774	US DOE 100-HR-1	RICHLAND	0	Cleanup Started	7/5/2007	Landfills and Hazardous Waste Facilities
Benton	8	4509019	2989	US DOE 100-HR-2	RICHLAND	0	Cleanup Started	7/5/2007	Landfills and Hazardous Waste Facilities
Benton	8	6588489	4035	US DOE 100-HR-3	RICHLAND	0	Cleanup Started	6/6/2007	Landfills and Hazardous Waste Facilities
Benton	8	4096480	4014	US DOE 100-IU-2	RICHLAND	0	Cleanup Started	7/5/2007	Misc Industrial & Commercial Activities
Benton	8	8158748	3574	US DOE 100-IU-6	RICHLAND	0	Cleanup Started	7/5/2007	Misc Industrial & Commercial Activities
Benton	8	227899	3975	US DOE 100-KR-1	RICHLAND	0	Cleanup Started	7/5/2007	Landfills and Hazardous Waste Facilities
Benton	8	1777551	2046	US DOE 100-KR-2	RICHLAND	0	Cleanup Started	7/5/2007	Landfills and Hazardous Waste Facilities
Benton	8	6272765	2634	US DOE 100-KR-4	RICHLAND	0	Cleanup Started	6/6/2007	Landfills and Hazardous Waste Facilities
Benton	8	8528558	2815	US DOE 100-NR-1	RICHLAND	0	Cleanup Started	7/5/2007	Landfills and Hazardous Waste Facilities
Benton	8	6495974	2924	US DOE 100-NR-2	RICHLAND	0	Cleanup Started	6/6/2007	Landfills and Hazardous Waste Facilities
Benton	8	7392964	2167	US DOE 200-CW-1	RICHLAND	0	Cleanup Started	6/22/2007	Landfills and Hazardous Waste Facilities
Benton	8	9613161	384	US DOE 200-CW-3	RICHLAND	0	Cleanup Started	6/22/2007	Landfills and Hazardous Waste Facilities
Benton	8	8848136	4251	US DOE 200-CW-5	RICHLAND	0	Cleanup Started	6/22/2007	Landfills and Hazardous Waste Facilities
Benton	8	1503490	182	US DOE 200-IS-1	RICHLAND	0	Cleanup Started	6/22/2007	Landfills and Hazardous Waste Facilities
Benton	8	6600397	4641	US DOE 200-MG-1	RICHLAND	0	Cleanup Started	3/2/2009	Landfills and Hazardous Waste Facilities
Benton	8	4302799	3989	US DOE 200-MG-2	RICHLAND	0	Cleanup Started	3/2/2009	Landfills and Hazardous Waste Facilities
Benton	8	7919861	1108	US DOE 200-PW-1	RICHLAND	0	Cleanup Started	6/22/2007	Landfills and Hazardous Waste Facilities
Benton	8	1703585	241	US DOE 200-PW-3	RICHLAND	0	Cleanup Started	6/27/2007	Landfills and Hazardous Waste Facilities
Benton	8	974879	1572	US DOE 200-PW-6	RICHLAND	0	Cleanup Started	6/27/2007	Landfills and Hazardous Waste Facilities
Benton	8	1711445	987	US DOE 200-SW-2	RICHLAND	0	Cleanup Started	6/27/2007	Landfills and Hazardous Waste Facilities
Benton	8	2504962	2706	US DOE 300-FF-1	RICHLAND	0	Cleanup Started	6/22/2007	Landfills and Hazardous Waste Facilities
Benton	8	498835	292	US DOE 300-FF-2	RICHLAND	0	Cleanup Started	6/22/2007	Landfills and Hazardous Waste Facilities
Benton	8	7395522	2435	US DOE 300-FF-5	RICHLAND	0	Cleanup Started	6/6/2007	Landfills and Hazardous Waste Facilities

County	Leg Dist	FSID	CSID	Cleanup Site Name	City	Rank	Site Status	Date Added to HSL	Site Description / Source of Contamination / Category
Benton	8	600078	801	US DOE 384 Powerhouse Bunker	RICHLAND	0	Cleanup Started	4/14/2008	Leaking Underground Storage Tanks
Benton	8	311	160	US Ecology Washington	RICHLAND	5	Cleanup Started	2/14/2001	Landfills and Hazardous Waste Facilities
Benton	8	89931898	3710	Welchs Kennewick / J Lieb Foods Inc	KENNEWICK	5	Cleanup Started	7/29/2013	Leaking Underground Storage Tanks
Benton	8	329	4083	WELLSIAN WAY WELL FIELD	RICHLAND	2	Cleanup Started	9/7/1993	Other (Contaminated municipal well field)
Benton	16	302	4890	B & B Equipment Co Inc	PROSSER	3	Awaiting Cleanup	2/9/2004	Leaking Underground Storage Tanks
Benton	16	9799625	5503	Consolidated Freightways Kennewick	KENNEWICK	5	Cleanup Started	2/26/2002	Leaking Underground Storage Tanks
Benton	16	7474148	2188	Prosser Airport Aircraft Applicators	PROSSER	3	Cleanup Started	2/7/2013	Pesticide Handling
Benton	16	18589819	7342	UNOCAL CHEMICALS & MINERALS DIVISION	KENNEWICK	5	Cleanup Started	2/13/2007	Leaking Underground Storage Tanks
Benton	16	88241112	1681	USFW Whitcomb Island Farm	PATERSON	3	Cleanup Started	2/14/2007	Bulk Fuel Storage and Handling
Chelan	12	16422326	4144	AG SUPPLY COMPANY OF WENATCHEE	WENATCHEE	5	Cleanup Started	8/22/2006	Bulk Fuel Storage and Handling
Chelan	12	34617938	5914	BLUE CHELAN PLANT 1	CHELAN	5	Cleanup Started	2/20/2008	Leaking Underground Storage Tanks
Chelan	12	28673212	5820	BNSF WENATCHEE RAILYARD	WENATCHEE	5	Awaiting Cleanup	4/27/2007	Bulk Fuel Storage and Handling, Leaking Underground Storage Tanks
Chelan	12	71787374	6552	BUDGET RENT A CAR Performance Auto Sound	WENATCHEE	5	Cleanup Started	7/27/2007	Leaking Underground Storage Tanks
Chelan	12	335	4710	CASHMERE LANDFILL	CASHMERE	1	Cleanup Started	8/27/1991	Landfills and Hazardous Waste Facilities
Chelan	12	77751227	6660	CHELAN CHEVRON	CHELAN	3	Cleanup Started	8/27/2002	Leaking Underground Storage Tanks
Chelan	12	53265234	6233	Chelan County Fire District 1	WENATCHEE	5	Cleanup Started	7/27/2007	Leaking Underground Storage Tanks
Chelan	12	25558882	5772	CHELAN SEWER PUMP STATION NO 1	CHELAN	5	Cleanup Started	2/20/2008	Leaking Underground Storage Tanks
Chelan	12	15685336	5586	CHEVRON 97348	WENATCHEE	2	Cleanup Started	1/6/2015	Leaking Underground Storage Tanks
Chelan	12	52595421	434	COMMUNITY TECHNOLOGY CENTER	WENATCHEE	5	Cleanup Started	1/13/2010	Agricultural & Forestry Operations
Chelan	12	6241274	5399	Dels Triangle Texaco	WENATCHEE	5	Cleanup Started	11/2/2006	Leaking Underground Storage Tanks
Chelan	12	336	4084	DRYDEN LANDFILL	DRYDEN	4	Cleanup Complete- Active O&M/Monitoring	8/25/1992	Landfills and Hazardous Waste Facilities
Chelan	12	812	1297	GLACIER PARK	LEAVENWORTH	1	Cleanup Complete- Active O&M/Monitoring	8/20/1996	Bulk Fuel Storage and Handling
Chelan	12	349	4234	GLACIER PARK BUDGET FUEL EAST	LEAVENWORTH	1	Construction Complete-	2/25/1992	Bulk Fuel Storage and Handling

County	Leg Dist	FSID	CSID	Cleanup Site Name	City	Rank	Site Status	Date Added to HSL	Site Description / Source of Contamination / Category
							Performance Monitoring		
Chelan	12	47131692	6148	Headwaters Inn/Sportsmans Pub	Lake Wenatchee	3	Cleanup Started	1/8/2007	Leaking Underground Storage Tanks
Chelan	12	338	4414	Holden Mine	HOLDEN	1	Cleanup Started	8/28/1990	Mining & Drilling
Chelan	12	85479678	4875	Keyes Fibre Corporation	WENATCHEE	5	Cleanup Started	2/18/2010	Misc Industrial & Commercial Activities
Chelan	12	93262331	11738	Lake Chelan Boat Co Lady of the Lake II	CHELAN	5	Cleanup Started	1/10/2012	Leaking Underground Storage Tanks
Chelan	12	351	4455	MANSON LANDFILL	MANSON	2	Cleanup Started	8/25/1991	Landfills and Hazardous Waste Facilities
Chelan	12	357	4757	Pacific Pride Tanker Fire	MONITOR	3	Cleanup Started	2/2/2006	Spills
Chelan	12	39541111	6024	Pat & Mikes Corner	CHELAN	4	Cleanup Started	12/12/1998	Leaking Underground Storage Tanks
Chelan	12	42716969	1642	PEAR BLOSSOM LOT 22	WENATCHEE	4	Awaiting Cleanup	1/24/2003	Agricultural & Forestry Operations
Chelan	12	71399884	10237	RAY ROCK GROCERY	LEAVENWORTH	5	Cleanup Started	8/13/2013	Leaking Underground Storage Tanks
Chelan	12	345	4415	Unocal Bk Plt 0082	CHELAN	1	Cleanup Started	8/27/1991	Bulk Fuel Storage and Handling
Chelan	12	346	4713	Unocal Bulk Plant 0853	WENATCHEE	1	Cleanup Started	8/25/1991	Bulk Fuel Storage and Handling
Chelan	12	32896553	4802	Van Well Nursery	WENATCHEE	5	Cleanup Started	12/14/2009	Agricultural & Forestry Operations
Chelan	12	89324185	3529	WA WSU Research Pesticide Storage Bldg	WENATCHEE	5	Cleanup Started	2/2/2006	Pesticide Handling
Chelan	12	39838199	6028	Wenatchee Cemetery	WENATCHEE	5	Awaiting Cleanup	12/14/2009	Leaking Underground Storage Tanks
Chelan	12	22012	2831	Zimmerman Law Offices	WENATCHEE	3	Cleanup Started	2/12/2014	Leaking Underground Storage Tanks
Clallam	24	2995768	1506	301 BUSINESS PARK LOOP	CARLSBORG	5	Cleanup Started	2/4/2008	Wood Treatment
Clallam	24	391383	3209	ALPINE REALTY JIFFY CLEANERS SAFEWAY	PORT ANGELES	5	Cleanup Started	1/28/2008	Dry Cleaners
Clallam	24	38092449	5989	ALS MINI MART	CLALLAM BAY	1	Awaiting Cleanup	7/31/2013	Leaking Underground Storage Tanks
Clallam	24	1795042	2144	BURNT HILL GRAVEL PIT	SEQUIM	3	Awaiting Cleanup	7/25/2006	Landfills and Hazardous Waste Facilities
Clallam	24	4690075	4007	CAR CRUSHING HOKO RIVER HWY 112	SEKIU	1	Awaiting Cleanup	2/2/2010	Salvage Yards
Clallam	24	6904640	1475	FREDS AUTO WRECKING	PORT ANGELES	1	Awaiting Cleanup	2/11/2004	Salvage Yards
Clallam	24	9004605	4439	JONATHAN SHOTWELL CORPORATION	PORT ANGELES	4	Awaiting Cleanup	2/3/2006	Salvage Yards
Clallam	24	1002	28	K Ply	PORT ANGELES	5	Cleanup Started	9/10/1990	Wood Products Manufacturing
Clallam	24	1671323	958	MIDWAY METALS	PORT ANGELES	1	Cleanup Started	5/14/2008	Salvage Yards
Clallam	24	18	2496	NIPPON PAPER INDUSTRIES USA CO	PORT ANGELES	5	Awaiting Cleanup	9/10/1990	Wood Products Manufacturing

County	Leg Dist	FSID	CSID	Cleanup Site Name	City	Rank	Site Status	Date Added to HSL	Site Description / Source of Contamination / Category
Clallam	24	1673933	186	PETTIT OIL CO FORKS BULK PLANT	FORKS	5	Cleanup Started	2/2/2010	Bulk Fuel Storage and Handling
Clallam	24	1008	3447	PETTIT OIL COMPANY PORT ANGELES WHS	PORT ANGELES	1	Cleanup Started	8/25/1992	Bulk Fuel Storage and Handling
Clallam	24	8466059	2636	PHILS FREEDOM WELDING	PORT ANGELES	4	Awaiting Cleanup	2/3/2006	Vehicle & Equipment Maintenance
Clallam	24	5690762	249	PORT ANGELES CITY SENIOR CENTER	PORT ANGELES	5	Cleanup Started	2/6/2007	Leaking Underground Storage Tanks
Clallam	24	1005	1301	PORT ANGELES PORT OF MARINE TRADES AREA	PORT ANGELES	1	Cleanup Started	8/25/1992	Bulk Fuel Storage and Handling
Clallam	24	19	2270	PORT ANGELES RAYONIER MILL SITE	PORT ANGELES	2	Cleanup Started	2/1/1994	Wood Products Manufacturing
Clallam	24	1003	1300	QUALITY 4 X 4	PORT ANGELES	3	Awaiting Cleanup	1/24/2003	Vehicle & Equipment Maintenance
Clallam	24	56112752	6295	SEQUIM BAY GENERAL STORE	SEQUIM	3	Cleanup Started	7/27/2007	Leaking Underground Storage Tanks
Clallam	24	1283666	3572	SUNNYDELL DRYKE SHOOTING RANGE	SEQUIM	1	Cleanup Started	2/3/2006	Military Facilities; Munitions Related
Clallam	24	61984337	1649	TRUCK TOWN 1921 HWY 101	PORT ANGELES	2	Cleanup Started	8/27/1991	Vehicle & Equipment Maintenance
Clallam	24	1006	4976	UNOCAL BULK PLANT 0601	PORT ANGELES	1	Cleanup Started	8/25/1992	Bulk Fuel Storage and Handling
Clallam	24	11397236	3958	WA DNR CASSIDY ROAD	SEQUIM	5	Awaiting Cleanup	2/2/2004	Military Facilities; Munitions Related
Clallam	24	25143851	5763	WA DOC Clallam Bay Corrections Center CC	CLALLAM BAY	5	Cleanup Started	2/12/2009	Leaking Underground Storage Tanks
Clark	14	1024	2762	WA DOC DNR LARCH MOUNTAIN CORR	YACOLT	2	Cleanup Started	3/12/1991	Leaking Underground Storage Tanks, Salvage Yards
Clark	17	90752948	4876	AMERICAN RV STORAGE	VANCOUVER	3	Awaiting Cleanup	2/9/2011	Leaking Underground Storage Tanks
Clark	17	98665473	3622	COMMERCIAL RADIATOR SERVICE	VANCOUVER	4	Awaiting Cleanup	7/16/1998	Vehicle & Equipment Maintenance
Clark	17	74748387	4351	Electro Tech Metal Finishing LLP	VANCOUVER	2	Cleanup Started	2/19/2008	Metal Works
Clark	17	65134218	3970	Gary Brown Photography	VANCOUVER	2	Awaiting Cleanup	12/27/2013	Misc Industrial & Commercial Activities
Clark	17	3844822	3817	J & S Steel	VANCOUVER	2	Awaiting Cleanup	2/19/2008	Salvage Yards
Clark	17	1035	2798	L & C DELI VANCOUVER	VANCOUVER	4	Cleanup Started	3/1/1991	Leaking Underground Storage Tanks
Clark	17	1017	3019	LEICHNER BROTHERS LANDFILL	VANCOUVER	3	Construction Complete- Performance Monitoring	9/10/1990	Landfills and Hazardous Waste Facilities
Clark	17	11197	11458	SUN DRY CLEANERS VANCOUVER	VANCOUVER	2	Awaiting Cleanup	8/27/2013	Dry Cleaners
Clark	17	10775	11461	TODAYS FAMILY DENTISTRY	VANCOUVER	2	Awaiting Cleanup	5/28/2014	Misc Industrial & Commercial Activities

County	Leg Dist	FSID	CSID	Cleanup Site Name	City	Rank	Site Status	Date Added to HSL	Site Description / Source of Contamination / Category
Clark	18	1018	2796	Burlington Environmental LLC Washougal	WASHOUGAL	1	Cleanup Started	2/18/1997	Landfills and Hazardous Waste Facilities
Clark	18	30204	2909	CHELATCHIE TANK FARM	AMBOY	4	Awaiting Cleanup	8/19/1997	Bulk Fuel Storage and Handling
Clark	18	1043	3783	CHEVRON BULK PLANT CAMAS	CAMAS	2	Cleanup Started	8/22/1995	Bulk Fuel Storage and Handling
Clark	18	5016308	1548	COLUMBIA ROCK CONCRETE PRODUCTS INC	CAMAS	2	Awaiting Cleanup	1/4/2007	Misc Industrial & Commercial Activities
Clark	18	1019789	1612	HINRICHS PROPERTY	RIDGEFIELD	3	Awaiting Cleanup	2/5/2007	Dry Cleaners
Clark	18	1031	3264	IPC PLYWOOD MILL	AMBOY	5	Awaiting Cleanup	1/15/1997	Wood Products Manufacturing
Clark	18	1032	3021	IPC SOLID WASTE SITE	AMBOY	2	Awaiting Cleanup	8/20/1996	Wood Products Manufacturing
Clark	18	1051	4980	JIMS BP	BATTLE GROUND	2	Cleanup Started	3/8/1994	Leaking Underground Storage Tanks
Clark	18	1061	3785	KOCH TRACTOR	RIDGEFIELD	3	Awaiting Cleanup	8/22/1995	Vehicle & Equipment Maintenance
Clark	18	1019	3020	Pacific Wood Treating Corp	RIDGEFIELD	1	Cleanup Started	8/20/1996	Wood Treatment
Clark	18	8100630	4099	PARK LAUNDRY SITE	RIDGEFIELD	3	Cleanup Started	1/4/2007	Dry Cleaners
Clark	18	1062	2971	RJ FRANK PROPERTY	RIDGEFIELD	1	Cleanup Started	2/20/1996	Bulk Fuel Storage and Handling
Clark	18	95697798	6933	RONALD BROWN PROPERTY	CAMAS	5	Cleanup Started	1/15/2009	Leaking Underground Storage Tanks
Clark	18	1105153	1574	SCHAFFER PROPERTY	RIDGEFIELD	3	Awaiting Cleanup	5/30/2006	Dry Cleaners
Clark	18	9157494	1693	SPRAGUE & FJERMESTAD	RIDGEFIELD	3	Awaiting Cleanup	8/26/2002	Salvage Yards
Clark	18	69965472	11670	US ARMY CAMP BONNEVILLE	Vancouver	1	Cleanup Started	7/31/2003	Military Facilities; Munitions Related
Clark	18	5093080	1513	US ARMY Camp Bonneville RAU- 1	PROEBSTEL	2	Cleanup Started	7/31/2003	Landfills and Hazardous Waste Facilities
Clark	18	9420069	1560	US ARMY Camp Bonneville RAU- 2	PROEBSTEL	1	Cleanup Started	7/31/2003	Military Facilities; Munitions Related
Clark	18	47197	3867	US ARMY Camp Bonneville RAU- 2A	PROEBSTEL	1	Cleanup Started	7/31/2003	Military Facilities; Munitions Related
Clark	18	3184561	2522	US ARMY Camp Bonneville RAU- 2B	PROEBSTEL	1	Cleanup Started	7/31/2003	Military Facilities; Munitions Related
Clark	18	475000	861	US ARMY Camp Bonneville RAU- 2C	PROEBSTEL	1	Cleanup Started	12/30/2005	Military Facilities; Munitions Related
Clark	18	5125990	2216	US ARMY Camp Bonneville RAU- 3	PROEBSTEL	1	Cleanup Started	7/21/2003	Military Facilities; Munitions Related
Clark	18	77432389	1069	WA PARKS BATTLEGROUND STATE PARK	BATTLE GROUND	2	Awaiting Cleanup	6/22/2012	Spills
Clark	18	3612707	988	WERTZ PROPERTY	RIDGEFIELD	2	Awaiting Cleanup	1/30/2007	Leaking Underground Storage Tanks
Clark	20	1045	4979	FARGHER LAKE GROCERY	YACOLT	3	Awaiting Cleanup	3/8/1994	Leaking Underground Storage Tanks

County	Leg Dist	FSID	CSID	Cleanup Site Name	City	Rank	Site Status	Date Added to HSL	Site Description / Source of Contamination / Category
Clark	49	8223776	4699	400 E MILL PLAIN DRYWELLS	VANCOUVER	3	Cleanup Started	8/11/2010	Discharges & Outfalls
Clark	49	22283	2470	A & B RADIATOR	VANCOUVER	2	Awaiting Cleanup	12/23/2013	Vehicle & Equipment Maintenance
Clark	49	21	2867	ALCOA VANCOUVER	VANCOUVER	0	Cleanup Started	9/10/1990	Smelters & Foundries
Clark	49	1048	3682	BNSF Railway Company Vancouver	VANCOUVER	1	Cleanup Started	3/12/1991	Bulk Fuel Storage and Handling
Clark	49	198	586	Boomsnub Airco Superfund Site	VANCOUVER	0	Tracked by EPA	9/10/1990	Metal Works
Clark	49	34583642	1699	CARIBOU REALTY GROUP	VANCOUVER	2	Cleanup Started	12/9/2005	Dry Cleaners
Clark	49	1060	2767	CHEVRON BULK PLANT 61001854	VANCOUVER	1	Cleanup Started	3/9/1993	Bulk Fuel Storage and Handling
Clark	49	12962	11564	Creative Smiles PLLC	Vancouver	2	Awaiting Cleanup	6/26/2014	Misc Industrial & Commercial Activities
Clark	49	1049	3024	CUSTOM CARE CLEANERS	VANCOUVER	5	Awaiting Cleanup	9/10/1990	Dry Cleaners
Clark	49	29822132	2443	Fred Meyer Inc Hazell Dell	HAZEL DELL	3	Cleanup Started	7/16/1998	Dry Cleaners
Clark	49	197	535	Frontier Hardchrome	VANCOUVER	0	Cleanup Complete- Active O&M/Monitoring	2/22/1995	Metal Works
Clark	49	20814	11919	Gary Gilbert DDS	Vancouver	2	Awaiting Cleanup	10/27/2014	Other (Dental office mercury discharge to septic tank)
Clark	49	1011	3448	General Chemical Corp Vancouver Works	Vancouver	5	Awaiting Cleanup	8/27/1991	Chemical & Paint Manuf. & Distribution
Clark	49	81243434	4871	GRAMOR DEVELOPMENT	VANCOUVER	3	Awaiting Cleanup	1/27/2006	Vehicle & Equipment Maintenance
Clark	49	4754445	4495	KOPPE METALS SOUTH PROPERTY	VANCOUVER	2	Awaiting Cleanup	2/11/2010	Salvage Yards
Clark	49	75243248	4622	LARSONS DRY CLEANER	VANCOUVER	2	Cleanup Started	8/21/2001	Dry Cleaners
Clark	49	12436367	3601	Malcolm Montague	VANCOUVER	2	Cleanup Started	8/22/1995	Dry Cleaners
Clark	49	19779	1834	Miltons Dry Cleaners	VANCOUVER	2	Cleanup Started	1/16/1998	Dry Cleaners
Clark	49	20915	2469	NORTHWEST INVESTMENTS	VANCOUVER	2	Cleanup Started	1/16/1998	Leaking Underground Storage Tanks
Clark	49	30759	3802	PORTCO CORP PEDIGO PRODUCTS	VANCOUVER	3	Cleanup Started	10/19/2007	Leaking Underground Storage Tanks
Clark	49	61862781	568	ST Services Nustar Energy LP	VANCOUVER	2	Cleanup Started	6/23/2006	Bulk Fuel Storage and Handling
Clark	49	1063	4981	TIME OIL HANDY ANDY 8	VANCOUVER	1	Construction Complete- Performance Monitoring	9/7/1993	Leaking Underground Storage Tanks
Clark	49	11251483	7054	TOSCO CORPORATION SITE 257323-31299	VANCOUVER	3	Cleanup Started	8/10/2007	Leaking Underground Storage Tanks

County	Leg Dist	FSID	CSID	Cleanup Site Name	City	Rank	Site Status	Date Added to HSL	Site Description / Source of Contamination / Category
Clark	49	202	651	Vancouver City Blandford Station 4	VANCOUVER	0	Cleanup Started	2/22/1995	Discharges & Outfalls
Clark	49	5922991	4018	VANCOUVER PORT OF 058720- 000	VANCOUVER	5	Awaiting Cleanup	4/2/2012	Leaking Underground Storage Tanks
Clark	49	1026	3450	Vancouver Port of NuStar Cadet Swan	VANCOUVER	1	Cleanup Started	7/16/1998	Marine Services, Misc Industrial & Commercial Activities
Clark	49	1026	3450	Vancouver Port of NuStar Cadet Swan	VANCOUVER	1	Cleanup Started	8/27/1991	Marine Services, Misc Industrial & Commercial Activities
Clark	49	46933333	6145	WA DOT SHELL DENNIS MEADOWS	VANCOUVER	3	Cleanup Started	1/9/2008	Leaking Underground Storage Tanks
Clark	49	1050	2799	WA DOT Vancouver	VANCOUVER	5	Cleanup Started	9/10/1990	Vehicle & Equipment Maintenance
Columbia	16	41637325	3609	Skyline Fluid Power Inc	DAYTON	2	Awaiting Cleanup	8/3/2007	Vehicle & Equipment Maintenance
Cowlitz	19	1095	4984	ARATEX	LONGVIEW	2	Awaiting Cleanup	6/10/2013	Dry Cleaners, Leaking Underground Storage Tanks
Cowlitz	19	1101	2928	CHEVRON USA LONGVIEW	LONGVIEW	1	Cleanup Started	2/25/1992	Bulk Fuel Storage and Handling
Cowlitz	19	1102	3156	CLIFF KOPPE METALS	KELSO	2	Awaiting Cleanup	2/25/1992	Salvage Yards
Cowlitz	19	95369134	11199	DOT KELSO MAINTENANCE SITE	KELSO	3	Cleanup Started	4/1/2014	Leaking Underground Storage Tanks
Cowlitz	19	11589213	7902	E R KELLY ESTATE	LONGVIEW	2	Awaiting Cleanup	4/1/2014	Leaking Underground Storage Tanks
Cowlitz	19	1091	2770	GARDNER FOREST PRODUCTS	LONGVIEW	4	Awaiting Cleanup	8/27/1991	Wood Treatment
Cowlitz	19	29977842	8647	HALTON COMPANY	LONGVIEW	2	Cleanup Started	4/1/2014	Leaking Underground Storage Tanks
Cowlitz	19	87376683	6797	HOLTS QUIK CHEK MARKET	KELSO	2	Cleanup Started	7/14/2014	Leaking Underground Storage Tanks
Cowlitz	19	1080	3685	INTERNATIONAL PAPER LONGVIEW	LONGVIEW	1	Cleanup Started	12/31/1996	Wood Treatment
Cowlitz	19	5808650	3945	LONGVIEW AUTO WRECKING	LONGVIEW	1	Awaiting Cleanup	6/10/2013	Salvage Yards
Cowlitz	19	31	2281	Longview Fibre Paper & Packaging Longview	LONGVIEW	5	Construction Complete- Performance Monitoring	3/12/1991	Wood Products Manufacturing
Cowlitz	19	1105	3687	MCCORD BROS NISSAN DODGE	LONGVIEW	3	Awaiting Cleanup	2/25/2014	Vehicle & Equipment Maintenance
Cowlitz	19	91861675	11051	MILLER'S MARKET	LONGVIEW	1	Cleanup Started	6/24/2014	Leaking Underground Storage Tanks
Cowlitz	19	63671677	9976	MONTICELLO GARAGE	LONGVIEW	2	Awaiting Cleanup	4/7/2014	Leaking Underground Storage Tanks
Cowlitz	19	53662275	9604	NG PROPERTY	LONGVIEW	1	Awaiting Cleanup	6/11/2013	Leaking Underground Storage Tanks
Cowlitz	19	1084	2927	OSTRANDER PROPERTY	LONGVIEW	4	Awaiting Cleanup	3/12/1991	Landfills and Hazardous Waste Facilities

County	Leg Dist	FSID	CSID	Cleanup Site Name	City	Rank	Site Status	Date Added to HSL	Site Description / Source of Contamination / Category
Cowlitz	19	7491444	5436	PACIFIC PRIDE 3	KELSO	5	Cleanup Started	4/1/2014	Leaking Underground Storage Tanks
Cowlitz	19	99775267	11368	PARKS MAINTENANCE DEPARTMENT	LONGVIEW	3	Cleanup Started	6/25/2014	Leaking Underground Storage Tanks
Cowlitz	19	42978181	9152	PORT LONGVIEW	LONGVIEW	2	Awaiting Cleanup	10/22/2014	Leaking Underground Storage Tanks
Cowlitz	19	28773839	5821	QUALITY CARRIERS INC	KELSO	3	Cleanup Started	7/23/2014	Leaking Underground Storage Tanks
Cowlitz	19	5878482	7672	REPROGRAPHICS	LONGVIEW	3	Cleanup Started	4/2/2015	Leaking Underground Storage Tanks
Cowlitz	19	29	11796	Reynolds Metals Aluminum Smelter	LONGVIEW	5	Cleanup Started	2/5/1991	Smelters & Foundries
Cowlitz	19	99173413	11346	ROSE STIRLING HONDA	LONGVIEW	2	Cleanup Started	7/24/2014	Leaking Underground Storage Tanks
Cowlitz	19	1085	3028	Schill Brothers Asphalt & Paving	LONGVIEW	1	Awaiting Cleanup	6/10/2013	Landfills and Hazardous Waste Facilities
Cowlitz	19	4962876	5349	SHELL STATION OREGON WAY	LONGVIEW	2	Cleanup Started	1/29/2015	Leaking Underground Storage Tanks
Cowlitz	19	74214235	10358	SUBURBAN PROPANE	LONGVIEW	2	Cleanup Started	6/30/2014	Leaking Underground Storage Tanks
Cowlitz	19	9643998	2391	THE ARCHDIOCESE HOUSING AUTHORITY	KELSO	1	Cleanup Started	6/10/2013	Landfills and Hazardous Waste Facilities
Cowlitz	19	73925141	10345	THE CLEAN MACHINE	LONGVIEW	2	Cleanup Started	3/30/2015	Leaking Underground Storage Tanks
Cowlitz	19	46664878	6138	TIME SAVER MART	LONGVIEW	3	Awaiting Cleanup	11/21/2013	Leaking Underground Storage Tanks
Cowlitz	19	53212796	9579	TROY PROPERTY	KELSO	2	Awaiting Cleanup	4/7/2014	Leaking Underground Storage Tanks
Cowlitz	19	1094	3788	UNOCAL BULK PLANT 0321	KELSO	1	Cleanup Started	2/25/1992	Bulk Fuel Storage and Handling
Cowlitz	19	53424674	9587	UNOCAL KELSO	KELSO	2	Cleanup Started	11/12/2013	Leaking Underground Storage Tanks
Cowlitz	19	3964890	4693	WALLACE ROCK PRODUCTS	KELSO	1	Awaiting Cleanup	12/17/2013	Misc Industrial & Commercial Activities
Cowlitz	19	1083	3027	WEST COAST MOBIL OIL CO	LONGVIEW	1	Construction Complete- Performance Monitoring	2/25/1992	Bulk Fuel Storage and Handling
Cowlitz	19	54248966	9631	WEST COAST OIL (OREGON WAY)	LONGVIEW	2	Cleanup Started	6/12/2014	Leaking Underground Storage Tanks
Cowlitz	19	28	2272	WEYERHAEUSER CO HG CHLOR ALK	LONGVIEW	1	Cleanup Started	8/22/1995	Wood Products Manufacturing
Cowlitz	19	27	2675	Weyerhaeuser Co Longview	LONGVIEW	1	Cleanup Started	9/10/1990	Wood Products Manufacturing
Cowlitz	19	83572551	10689	WILCOX & FLEGEL OIL CO	KELSO	2	Cleanup Started	7/9/2014	Leaking Underground Storage Tanks
Cowlitz	19	57785258	9788	WILDWOOD CORP RYDERWOOD PROPERTY	RYDERWOOD	3	Cleanup Started	6/30/2014	Leaking Underground Storage Tanks
Cowlitz	20	16676141	8142	ASTRO 745 - Minit Mart	WOODLAND	3	Cleanup Started	1/20/2015	Leaking Underground Storage Tanks

County	Leg Dist	FSID	CSID	Cleanup Site Name	City	Rank	Site Status	Date Added to HSL	Site Description / Source of Contamination / Category
Cowlitz	20	430456	3878	BNSF RR 2003 TRAIN COLLISION	KELSO	1	Awaiting Cleanup	11/21/2013	Misc Industrial & Commercial Activities
Cowlitz	20	62794162	9944	CHEVRON 60098829	WOODLAND	2	Cleanup Started	6/30/2014	Leaking Underground Storage Tanks
Cowlitz	20	2070515	4840	DION CLARK PROPERTY	WOODLAND	1	Awaiting Cleanup	3/11/2014	Vehicle & Equipment Maintenance
Cowlitz	20	8358215	7783	DREWS GROCERY & SERVICE	TOUTLE	2	Cleanup Started	1/15/2014	Leaking Underground Storage Tanks
Cowlitz	20	1082	3686	EMERALD KALAMA CHEMICAL	KALAMA	1	Cleanup Started	1/5/1998	Chemical & Paint Manuf. & Distribution
Cowlitz	20	810	76	Fuel Processors Inc	WOODLAND	3	Cleanup Started	8/19/1997	Bulk Fuel Storage and Handling
Cowlitz	20	36354352	3586	Groat Bros Inc	WOODLAND	1	Cleanup Started	8/22/1995	Vehicle & Equipment Maintenance
Cowlitz	20	1597458	7432	KALAMA PORT OF FORMER COLUMBIA FIBRE	KALAMA	3	Awaiting Cleanup	6/30/2014	Leaking Underground Storage Tanks
Cowlitz	20	14672927	8052	KID VALLEY STORE	TOUTLE	5	Cleanup Started	6/26/2014	Leaking Underground Storage Tanks
Cowlitz	20	6799307	4851	OLD KALAMA LANDFILL	KALAMA	3	Awaiting Cleanup	1/3/2014	Landfills and Hazardous Waste Facilities
Cowlitz	20	1092	2771	OLYMPIC PIPELINE COMPANY	CASTLE ROCK	1	Awaiting Cleanup	2/25/1992	Bulk Fuel Storage and Handling
Cowlitz	20	1111	3790	UNOCAL BULK PLANT 0885	WOODLAND	3	Cleanup Started	8/22/1995	Bulk Fuel Storage and Handling
Cowlitz	20	1106	3269	WEYERHAEUSER HQ CAMP	CASTLE ROCK	3	Awaiting Cleanup	8/18/2008	Landfills and Hazardous Waste Facilities
Cowlitz	20	62431315	2203	WEYERHAEUSER TIMBERLANDS	Cougar	3	Awaiting Cleanup	11/25/2013	Agricultural & Forestry Operations
Douglas	12	813	11	American Silicon Technologies	ROCK ISLAND	4	Cleanup Started	2/25/1992	Misc Industrial & Commercial Activities, Smelters & Foundries
Douglas	12	23834782	5738	Auvil Fruit Company Inc Ranch 1	ORONDO	5	Cleanup Started	8/18/2010	Leaking Underground Storage Tanks
Douglas	12	74382127	6606	G & K Country Store / Rocky Butte Service	Brewster	5	Cleanup Started	7/19/2004	Leaking Underground Storage Tanks
Douglas	12	25378742	2088	North Central Petroleum Spill	BRIDGEPORT	5	Cleanup Started	8/9/2006	Spills
Douglas	12	370	4418	SILICON METALTECH LAB SITE	ROCK ISLAND	5	Cleanup Started	2/25/1992	Misc Industrial & Commercial Activities, Smelters & Foundries
Douglas	12	369	4714	SILICON METALTECH LAGOON	ROCK ISLAND	4	Cleanup Started	2/25/1992	Misc Industrial & Commercial Activities, Smelters & Foundries
Douglas	12	6567853	3595	Taplett Apple Orchard	EAST WENATCHEE	4	Awaiting Cleanup	1/10/2011	Agricultural & Forestry Operations
Ferry	7	78351263	10518	ANDERSON GROCERY	REPUBLIC	5	Cleanup Started	2/27/2012	Leaking Underground Storage Tanks
Ferry	7	7199537	2020	BUTTE & BOSTON MINE	REPUBLIC	5	Awaiting Cleanup	2/11/2013	Mining & Drilling
Ferry	7	574	1690	HECLA KNOB HILL MINE	REPUBLIC	4	Awaiting Cleanup	8/27/1991	Mining & Drilling
Franklin	9	12832737	4795	Connell Oil Inc	CONNELL	4	Awaiting Cleanup	8/17/2004	Bulk Fuel Storage and Handling

County	Leg Dist	FSID	CSID	Cleanup Site Name	City	Rank	Site Status	Date Added to HSL	Site Description / Source of Contamination / Category
Franklin	9	575	1910	Pasco Landfill NPL Site	PASCO	0	Cleanup Started	9/10/1990	Landfills and Hazardous Waste Facilities
Franklin	9	95275524	4379	RADAR HILLS SEWER SYSTEM	OTHELLO	4	Cleanup Started	7/27/2007	Other (LUST; Military facility)
Franklin	9	584	1602	SMITH CANYON HAZ WASTE SITE	PASCO	5	Awaiting Cleanup	8/17/1992	Landfills and Hazardous Waste Facilities
Franklin	9	96655412	209	Tidewater Terminal Co Pasco	PASCO	5	Cleanup Started	8/27/2002	Bulk Fuel Storage and Handling
Franklin	9	578	2351	Western Farm Serv Pasco	PASCO	1	Construction Complete- Performance Monitoring	9/2/1991	Pesticide Handling
Franklin	16	591	1691	BNRR PASCO RAILYARD	PASCO	5	Awaiting Cleanup	8/22/1995	Bulk Fuel Storage and Handling
Franklin	16	64881623	4225	BROADWAY TRUCK SERVICE PASCO	PASCO	3	Awaiting Cleanup	2/16/2011	Leaking Underground Storage Tanks
Franklin	16	55763995	4867	Chevron Pipe Line Company Pasco Bulk Terminal	PASCO	3	Cleanup Started	8/28/2001	Bulk Fuel Storage and Handling
Franklin	16	86588161	2894	CHS Inc	PASCO	3	Cleanup Started	2/13/2009	Agricultural & Forestry Operations
Franklin	16	74849983	10388	MASSEY FERGUSON	PASCO	5	Cleanup Started	8/1/2012	Leaking Underground Storage Tanks
Franklin	16	579	1985	Pasco Bulk Fuel Terminal Site	PASCO	1	Construction Complete- Performance Monitoring	8/31/1990	Bulk Fuel Storage and Handling
Franklin	16	39378684	2331	Tidewater Fuel Line Leak	PASCO	3	Cleanup Started	8/28/2001	Bulk Fuel Storage and Handling
Franklin	16	32559645	4112	UAP Distribution Inc Pasco	PASCO	3	Awaiting Cleanup	2/13/2009	Pesticide Handling
Franklin	16	58961816	9825	WONDRACK DISTRIBUTING INC Pasco	PASCO	5	Cleanup Started	2/27/2012	Leaking Underground Storage Tanks
Garfield	9	8546	1334	Crop Production Services Inc Pomeroy	POMEROY	3	Cleanup Started	8/17/2004	Pesticide Handling
Grant	13	604	4952	Arco 5782 PSI 5215	MOSES LAKE	3	Cleanup Complete- Active O&M/Monitoring	2/25/1992	Leaking Underground Storage Tanks
Grant	13	35398318	8840	COLUMBIA BASIN HATCHERY	MOSES LAKE	3	Cleanup Started	2/16/2011	Leaking Underground Storage Tanks
Grant	13	72858424	1065	COUNTRY STORE	MOSES LAKE	4	Construction Complete- Performance Monitoring	8/18/2010	Leaking Underground Storage Tanks
Grant	13	603	2353	FULL CIRCLE EPHRATA	EPHRATA	5	Awaiting Cleanup	2/20/1996	Pesticide Handling
Grant	13	613	2048	FULL CIRCLE QUINCY	QUINCY	5	Awaiting Cleanup	2/21/1995	Agricultural & Forestry Operations

County	Leg Dist	FSID	CSID	Cleanup Site Name	City	Rank	Site Status	Date Added to HSL	Site Description / Source of Contamination / Category
Grant	13	592	1692	GRANT COUNTY EPHRATA LANDFILL 1	EPHRATA	5	Cleanup Started	8/31/1990	Landfills and Hazardous Waste Facilities
Grant	13	610	1820	GRANT COUNTY PUD 2 LARSON SUBSTATION	MOSES LAKE	3	Awaiting Cleanup	2/23/1993	Leaking Underground Storage Tanks
Grant	13	593	1912	GRANT DANGEROUS WASTE SITE	ROYAL CITY	5	Awaiting Cleanup	8/27/1991	Landfills and Hazardous Waste Facilities
Grant	13	8773512	5467	HIGHWAY JUNCTION	QUINCY	5	Awaiting Cleanup	2/17/2010	Leaking Underground Storage Tanks
Grant	13	595	1859	INTERNATIONAL TITANIUM	MOSES LAKE	4	Awaiting Cleanup	8/27/1991	Metal Works
Grant	13	612	7021	MOSES LAKE PORT PUMPHOUSE 1	MOSES LAKE	2	Cleanup Started	8/24/1993	Leaking Underground Storage Tanks
Grant	13	81125158	2678	Moses Lake Wellfield	MOSES LAKE	0	Tracked by EPA	2/17/2010	Vehicle & Equipment Maintenance
Grant	13	106	2302	MOSES LK WF	MOSES LAKE	0	Cleanup Started	8/31/1990	Military Facilities; Munitions Related
Grant	13	107	2872	MOSES LK WF SKYLINE	MOSES LAKE	0	Cleanup Started	2/1/1993	Military Facilities; Munitions Related
Grant	13	21743796	3296	NICHOLSON DEVELOPMENT PROPERTIES INC	MOSES LAKE	5	Cleanup Started	6/27/2007	Dry Cleaners
Grant	13	54137311	6245	PARK N PAK MOSES LAKE	MOSES LAKE	3	Cleanup Started	8/6/2008	Leaking Underground Storage Tanks
Grant	13	606	1818	PM AG PRODUCTS INC MOSES	MOSES LAKE	5	Cleanup Started	8/27/1991	Pesticide Handling
Grant	13	596	1882	PUREGRO QUINCY	QUINCY	5	Awaiting Cleanup	8/27/1991	Pesticide Handling
Grant	13	608	1914	PUREGRO WARDEN	WARDEN	4	Awaiting Cleanup	8/27/1991	Pesticide Handling
Grant	13	88515682	10939	QUINCY WATERMASTER CAMP	QUINCY	3	Cleanup Started	2/16/2011	Leaking Underground Storage Tanks
Grant	13	14193738	1051	US BUREAU OF RECLAMATION	GRAND COULEE	5	Cleanup Started	8/18/2010	Leaking Underground Storage Tanks
Grant	13	2802409	1618	WARDEN CITY WATER SUPPLY WELLS 4 & 5	WARDEN	3	Cleanup Started	2/23/2005	Pesticide Handling
Grant	13	52332779	506	WHITNEY DISTRIBUTING CO	MOSES LAKE	1	Cleanup Started	2/27/2001	Bulk Fuel Storage and Handling
Grant	13	44234797	9214	WSDOT GEORGE MAINTENANCE SITE	GEORGE	5	Cleanup Started	1/31/2014	Vehicle & Equipment Maintenance
Grays Harbor	19	45142528	9264	BAY CITY SHOP ABERDEEN	ABERDEEN	1	Cleanup Started	6/10/2013	Leaking Underground Storage Tanks
Grays Harbor	19	8888315	7824	CASCADE NATURAL GAS CORP DISTRICT OFC	ABERDEEN	3	Cleanup Started	1/16/2014	Leaking Underground Storage Tanks
Grays Harbor	19	88894421	10951	CHEVRON 9-6708	ABERDEEN	5	Awaiting Cleanup	3/12/2014	Leaking Underground Storage Tanks
Grays Harbor	19	1138	4990	CHEVRON STATION 91102	ABERDEEN	3	Cleanup Started	6/25/2014	Leaking Underground Storage Tanks

County	Leg Dist	FSID	CSID	Cleanup Site Name	City	Rank	Site Status	Date Added to HSL	Site Description / Source of Contamination / Category
Grays Harbor	19	1141	2311	CRYSTAL STEAM BATHS	ABERDEEN	5	Awaiting Cleanup	8/5/2005	Leaking Underground Storage Tanks
Grays Harbor	19	82757276	10664	ENTUS LOG ROAD CONSTRUCTION CO INC	ABERDEEN	3	Awaiting Cleanup	2/10/2015	Leaking Underground Storage Tanks
Grays Harbor	19	77165487	10467	GASAMAT OIL CORP	ABERDEEN	2	Awaiting Cleanup	3/25/2014	Leaking Underground Storage Tanks
Grays Harbor	19	62154192	6389	GRAYS HARBOR COUNTY PUD 1 MAINT YARD	ABERDEEN	1	Cleanup Started	1/9/2015	Leaking Underground Storage Tanks
Grays Harbor	19	74116865	10352	HARBOR TOOL RENTAL	ABERDEEN	3	Awaiting Cleanup	12/12/2014	Leaking Underground Storage Tanks
Grays Harbor	19	55483231	9697	HUBB'S MUFFLER	ABERDEEN	3	Awaiting Cleanup	12/4/2013	Leaking Underground Storage Tanks
Grays Harbor	19	1127	4988	Hungry Whale Grocery	WESTPORT	2	Cleanup Started	9/7/1993	Dry Cleaners
Grays Harbor	19	8840748	4647	IKAN AUTO WRECKING	MONTESANO	1	Awaiting Cleanup	3/11/2014	Salvage Yard
Grays Harbor	19	32277166	8704	KAMAN BEARING & SUPPLY CORP	ABERDEEN	3	Cleanup Started	6/25/2014	Leaking Underground Storage Tanks
Grays Harbor	19	17523493	8171	KRASOWSKI ESTATE PROPERTY	ABERDEEN	3	Cleanup Started	7/23/2014	Leaking Underground Storage Tanks
Grays Harbor	19	11477124	7897	MAKI GARAGE	ABERDEEN	3	Awaiting Cleanup	2/25/2014	Leaking Underground Storage Tanks
Grays Harbor	19	37135584	8915	MAXI MINI MART (COSMOPOLIS)	COSMOPOLIS	3	Cleanup Started	7/23/2014	Leaking Underground Storage Tanks
Grays Harbor	19	29685123	8631	MONTESANO CITY OF CITY SHOP	MONTESANO	2	Cleanup Started	5/27/2014	Leaking Underground Storage Tanks
Grays Harbor	19	26655668	8521	MONTESANO FIRE DEPT	MONTESANO	2	Cleanup Started	8/5/2014	Leaking Underground Storage Tanks
Grays Harbor	19	2472930	2803	PAKONEN BOATYARD	ABERDEEN	1	Construction Complete- Performance Monitoring	1/5/2015	Marine Services
Grays Harbor	19	6508672	3374	Pederson Property Montesano	MONTESANO	1	Cleanup Started	5/31/2005	Leaking Underground Storage Tanks
Grays Harbor	19	44714997	9243	R & G ELECTRONICS	ABERDEEN	3	Awaiting Cleanup	6/30/2014	Leaking Underground Storage Tanks

County	Leg Dist	FSID	CSID	Cleanup Site Name	City	Rank	Site Status	Date Added to HSL	Site Description / Source of Contamination / Category
Grays Harbor	19	4061791	3845	RODERICK TIMBER CO	JUNCTION CITY	1	Cleanup Complete- Active O&M/Monitoring	3/12/1991	Landfills and Hazardous Waste Facilities
Grays Harbor	19	1125	2878	SAGINAW MILL	ABERDEEN	1	Construction Complete- Performance Monitoring	9/7/1993	Wood Treatment
Grays Harbor	19	9999535	849	SEARS AUTOMOTIVE CENTER ABERDEEN FORMER	ABERDEEN	3	Awaiting Cleanup	7/16/2014	Leaking Underground Storage Tanks
Grays Harbor	19	9401122	1558	SHERMAN PROPERTY	ABERDEEN	5	Awaiting Cleanup	8/5/2005	Vehicle & Equipment Maintenance
Grays Harbor	19	61846758	9903	SOUTHLAND CORP 22478	ABERDEEN	3	Cleanup Started	1/15/2015	Leaking Underground Storage Tanks
Grays Harbor	19	75887849	10425	SUPERIOR AUTO BODY & TOWING	ABERDEEN	3	Awaiting Cleanup	11/25/2013	Leaking Underground Storage Tanks
Grays Harbor	19	13492255	7986	TEXACO WISHKAH ABERDEEN	ABERDEEN	2	Awaiting Cleanup	2/25/2014	Leaking Underground Storage Tanks
Grays Harbor	19	97193494	6957	TONYS SHORT STOP	MONTESANO	3	Cleanup Started	11/10/2005	Leaking Underground Storage Tanks
Grays Harbor	19	36813164	5963	Whitneys Chev Inc	MONTESANO	3	Cleanup Started	11/10/2005	Leaking Underground Storage Tanks
Grays Harbor	24	76293784	10443	15 MINUTE LUBE	HOQUIAM	3	Awaiting Cleanup	6/25/2014	Leaking Underground Storage Tanks
Grays Harbor	24	56149154	6297	7 ELEVEN STORE 22261	HOQUIAM	3	Cleanup Started	7/23/2014	Leaking Underground Storage Tanks
Grays Harbor	24	33315723	548	Anderson & Middleton Co	HOQUIAM	5	Awaiting Cleanup	2/9/2007	Leaking Underground Storage Tanks
Grays Harbor	24	33541272	357	Apex Environmental	HOQUIAM	5	Awaiting Cleanup	2/11/2010	Misc Industrial & Commercial Activities
Grays Harbor	24	1121	2404	BERGS MARINE CONSTRUCTION & REPAIR	HOQUIAM	1	Awaiting Cleanup	8/22/1995	Marine Services
Grays Harbor	24	33548485	392	BNSF HOQUIAM SITE	HOQUIAM	2	Cleanup Started	8/8/2013	Leaking Underground Storage Tanks
Grays Harbor	24	28206	2576	BUTCHERS SCRAP METAL INC	HOQUIAM	1	Awaiting Cleanup	1/28/2014	Salvage yard
Grays Harbor	24	58253768	9800	CENEX	SATSOP	2	Cleanup Started	5/27/2014	Leaking Underground Storage Tanks

County	Leg Dist	FSID	CSID	Cleanup Site Name	City	Rank	Site Status	Date Added to HSL	Site Description / Source of Contamination / Category
Grays Harbor	24	22586116	8329	CHEVRON 93843	ELMA	2	Cleanup Started	3/18/2014	Leaking Underground Storage Tanks
Grays Harbor	24	1137	4989	CHEVRON STATION 1125	HOQUIAM	3	Cleanup Started	3/30/2015	Leaking Underground Storage Tanks
Grays Harbor	24	55626589	9705	COPALIS CROSSING TEXACO	COPALIS CROSSING	3	Cleanup Started	4/2/2015	Leaking Underground Storage Tanks
Grays Harbor	24	64241737	9993	GULL HOQUIAM	HOQUIAM	3	Cleanup Started	5/27/2014	Leaking Underground Storage Tanks
Grays Harbor	24	31771524	8681	HOQUIAM CITY OF LINCOLN ST SHOP	HOQUIAM	3	Cleanup Started	7/16/2014	Leaking Underground Storage Tanks
Grays Harbor	24	1115	2506	HOQUIAM MUNICIPAL LANDFILL	HOQUIAM	5	Awaiting Cleanup	6/11/2013	Landfills and Hazardous Waste Facilities
Grays Harbor	24	1130	2406	HOWARD MOE ENTERPRISES	HOQUIAM	3	Awaiting Cleanup	2/20/1996	Marine Services
Grays Harbor	24	88269183	10922	LAKE QUINAULT GARAGE	QUINAULT	2	Awaiting Cleanup	12/9/2013	Leaking Underground Storage Tanks
Grays Harbor	24	97672932	1725	Lamb Grays Harbor Co	HOQUIAM	1	Awaiting Cleanup	12/27/2013	LUST; Wood Products Manufacturing
Grays Harbor	24	1117	2529	Most Western Laundry	Hoquiam	1	Cleanup Started	8/27/1991	Dry Cleaners
Grays Harbor	24	87399456	677	PETTIT OIL 640 700 OR 720 MYRTLE ST	HOQUIAM	1	Cleanup Started	7/30/2014	Bulk Fuel Storage and Handling
Grays Harbor	24	8396916	3289	STAJCAR PROPERTY	COPALIS BEACH	1	Awaiting Cleanup	12/9/2013	Wood Products Manufacturing, Landfill
Grays Harbor	24	21142429	8265	TEXACO KEN HARRISON	HOQUIAM	3	Cleanup Started	6/26/2014	Leaking Underground Storage Tanks
Grays Harbor	24	69672675	10206	TRUS JOIST MACMILLAN	ELMA	2	Cleanup Started	4/13/2015	Leaking Underground Storage Tanks
Grays Harbor	24	1128	2310	VIRGIL FOSTER	MONTESANO	1	Awaiting Cleanup	8/22/1995	Salvage Yards
Grays Harbor	24	4619393	3335	WA DOT WEYERHAEUSER PONDS	QUINAULT	1	Awaiting Cleanup	1/27/2014	Wood Products Manufacturing; Spills
Grays Harbor	24	86125878	7139	YOU & I MARKET	PACIFIC BEACH	1	Cleanup Started	4/1/2014	Leaking Underground Storage Tanks
Island	10	2016	4726	ADAMSON BUILDING	LANGLEY	5	Cleanup Started	8/2/2002	Leaking Underground Storage Tanks
Island	10	2011	5048	CORNET BAY MARINA	OAK HARBOR	5	Cleanup Started	6/30/1994	Marine Services
Island	10	91445142	11027	Coupes Greenbank Store	GREENBANK	5	Cleanup Started	12/26/2012	Leaking Underground Storage Tanks

County	Leg Dist	FSID	CSID	Cleanup Site Name	City	Rank	Site Status	Date Added to HSL	Site Description / Source of Contamination / Category
Island	10	39633333	2261	HARBOR AIRLINES	OAK HARBOR	3	Awaiting Cleanup	11/5/2002	Misc Industrial & Commercial Activities
Island	10	4066617	3426	HOLMES HARBOR ROD & GUN CLUB	LANGLEY	4	Awaiting Cleanup	10/14/2003	Military Facilities; Munitions Related
Island	10	1087945	1344	Hwy 20 & Sleeper Rd	OAK HARBOR	1	Awaiting Cleanup	12/23/2003	Landfills and Hazardous Waste Facilities
Island	10	2006	4424	MELCO MFG TRACT 4	OAK HARBOR	5	Awaiting Cleanup	8/20/2003	Metal Works
Island	10	11217637	7881	Naomi's Selfserve & Grocery Liberty 903	LANGLEY	3	Cleanup Started	4/4/2013	Leaking Underground Storage Tanks
Island	10	2007	4723	OAK HARBOR LANDFILL	OAK HARBOR	2	Awaiting Cleanup	1/23/2009	Landfills and Hazardous Waste Facilities
Island	10	68764476	10177	Oak Harbor Motors	OAK HARBOR	5	Cleanup Started	1/29/2014	Leaking Underground Storage Tanks
Island	10	49182662	9430	Simmons Garage	CLINTON	3	Cleanup Started	7/17/2013	Leaking Underground Storage Tanks
Island	10	130	2378	US NAVY Air Station Whidbey Island Ault	OAK HARBOR	0	Cleanup Started	2/25/2004	Military Facility
Island	10	136	2503	US NAVY WHIDBEY HWES	OAK HARBOR	0	Cleanup Started	9/18/1992	Military Facility
Island	10	137	3038	US NAVY WHIDBEY LAKE HANCOCK	OAK HARBOR	1	Cleanup Started	3/8/1994	Landfills and Hazardous Waste Facilities
Island	10	131	2285	US NAVY WHIDBEY OU1	OAK HARBOR	0	Construction Complete- Performance Monitoring	2/22/1995	Military Facility
Island	10	132	2379	US NAVY WHIDBEY OU2	OAK HARBOR	0	Cleanup Started	2/22/1995	Military Facility
Island	10	133	2286	US NAVY WHIDBEY OU3	OAK HARBOR	0	Cleanup Started	2/22/1995	Military Facility
Island	10	134	2681	US NAVY WHIDBEY OU4	OAK HARBOR	0	Tracked by EPA	2/22/1995	Marine Services, Metal Works, Vehicle & Equipment Maintenance
Island	10	135	3037	US NAVY WHIDBEY OU5	OAK HARBOR	0	Cleanup Started	2/22/1995	Military Facility
Island	10	2015	4286	WHIDBEY OIL	CLINTON	5	Awaiting Cleanup	2/29/2000	Bulk Fuel Storage and Handling
Island	10	67449232	1677	Whidbey Press	OAK HARBOR	5	Cleanup Started	2/12/2008	Leaking Underground Storage Tanks
Jefferson	24	9412888	1559	ANDERSON PROPERTY OLD HADLOCK RD	PORT HADLOCK	1	Awaiting Cleanup	12/28/2007	Leaking Underground Storage Tanks
Jefferson	24	36115596	5941	BILLS GARAGE CHIMACUM	CHIMACUM	2	Cleanup Started	4/10/2013	Leaking Underground Storage Tanks
Jefferson	24	96498799	6945	BRINNON GENERAL STORE	BRINNON	1	Awaiting Cleanup	2/9/2011	Leaking Underground Storage Tanks
Jefferson	24	1148	3044	CHEVRON BULK PLANT PORT TOWNSEND 1323	PORT TOWNSEND	1	Cleanup Started	8/27/1991	Bulk Fuel Storage and Handling
Jefferson	24	3828620	271	Glen Neet Buzzys Property Scrap Yard	PORT TOWNSEND	2	Awaiting Cleanup	2/3/2010	Salvage Yards

County	Leg Dist	FSID	CSID	Cleanup Site Name	City	Rank	Site Status	Date Added to HSL	Site Description / Source of Contamination / Category
Jefferson	24	4776819	4637	INDIAN POINT	PORT TOWNSEND	3	Cleanup Started	8/1/2013	Bulk Fuel Storage and Handling
Jefferson	24	95275518	4484	IRONDALE IRON & STEEL PLANT FORMER	PORT HADLOCK	1	Cleanup Started	7/27/2007	Smelters & Foundries
Jefferson	24	52447879	9540	JEFFERSON COUNTY QUILCENE SHOP SITE	QUILCENE	3	Cleanup Started	3/31/2015	Leaking Underground Storage Tanks
Jefferson	24	24761	2673	LEES TRUCK REPAIR	CHIMACUM	1	Cleanup Started	10/16/2012	Vehicle & Equipment Maintenance
Jefferson	24	8531364	3005	MOUNT BAKER BLOCK BUILDING	PORT TOWNSEND	5	Awaiting Cleanup	7/27/2007	Leaking Underground Storage Tanks
Jefferson	24	62223345	1196	OLYMPIC WATER & SEWER INC	PORT LUDLOW	2	Cleanup Started	8/16/2011	Leaking Underground Storage Tanks
Jefferson	24	89236919	6824	PENNY SAVER MART	PORT TOWNSEND	1	Cleanup Started	8/16/2011	Leaking Underground Storage Tanks
Jefferson	24	91762839	6854	PORT LUDLOW GOLF COURSE	PORT LUDLOW	3	Awaiting Cleanup	12/26/2007	Leaking Underground Storage Tanks
Jefferson	24	1079161	1962	ROGER BROWN PROPERTY	CHIMACUM	3	Awaiting Cleanup	8/4/2009	Landfills and Hazardous Waste Facilities
Jefferson	24	11656968	5530	SANDYS CHEVRON	QUILCENE	2	Cleanup Started	3/26/2012	Leaking Underground Storage Tanks
Jefferson	24	203	111	US NAVY PORT HADLOCK	PORT HADLOCK	0	Cleanup Started	2/25/1992	Military Facilities; Munitions Related
Jefferson	24	77922123	1930	US NAVY PORT HADLOCK AREA 10	PORT HADLOCK	0	Construction Complete- Performance Monitoring	2/11/2000	Landfills and Hazardous Waste Facilities
Jefferson	24	206	733	US NAVY PORT HADLOCK AREA 10 & 21	PORT HADLOCK	0	Construction Complete- Performance Monitoring	2/25/1992	Landfills and Hazardous Waste Facilities
Jefferson	24	205	732	US NAVY PORT HADLOCK AREA 12	PORT HADLOCK	0	Construction Complete- Performance Monitoring	2/22/1995	Military Facilities; Munitions Related
Jefferson	24	88622324	2653	US NAVY PORT HADLOCK AREA 21	PORT HADLOCK	0	Cleanup Started	2/11/2000	Landfills and Hazardous Waste Facilities
King	1	63618231	6418	ALS AUTO BOTHELL WEXLER PROPERTY	BOTHELL	4	Awaiting Cleanup	8/8/2013	Leaking Underground Storage Tanks
King	1	2302	5084	Bothell BP 11352	BOTHELL	3	Cleanup Started	6/30/1994	Leaking Underground Storage Tanks
King	1	73975762	3013	Bothell Landing	BOTHELL	2	Cleanup Started	8/12/2009	Leaking Underground Storage Tanks
King	1	93536765	3051	BOTHELL PAINT & DECORATING	BOTHELL	1	Cleanup Started	8/12/2009	Leaking Underground Storage Tanks

County	Leg Dist	FSID	CSID	Cleanup Site Name	City	Rank	Site Status	Date Added to HSL	Site Description / Source of Contamination / Category
King	1	53578168	6240	BOTHELL RIVERSIDE	BOTHELL	2	Cleanup Started	8/12/2009	Leaking Underground Storage Tanks
King	1	94213842	11141	CHEVRON 93299	BOTHELL	4	Awaiting Cleanup	8/9/2013	Leaking Underground Storage Tanks
King	1	379891	3172	ULTRA CUSTOM CARE CLEANERS	BOTHELL	3	Awaiting Cleanup	2/14/2007	Dry Cleaners
King	1	35644949	8853	UNOCAL 5905	BOTHELL	4	Cleanup Started	8/9/2013	Leaking Underground Storage Tanks
King	5	6241773	3336	BNRR SWITCHING YARD CEDAR FALLS	CEDAR FALLS	5	Awaiting Cleanup	2/29/2000	Bulk Fuel Storage and Handling
King	5	36296841	8879	Cascade Autovon Co	NORTH BEND	3	Cleanup Started	8/8/2013	Leaking Underground Storage Tanks
King	5	95498636	6927	Caseys Shell	ISSAQUAH	1	Cleanup Started	8/2/2010	Leaking Underground Storage Tanks
King	5	77275183	10475	CHEVRON 90709	FALL CITY	1	Cleanup Started	8/8/2013	Leaking Underground Storage Tanks
King	5	77989332	10507	CHEVRON STATION NORTH BEND	NORTH BEND	1	Cleanup Started	8/8/2013	Leaking Underground Storage Tanks
King	5	11385314	3888	Engineered Coating Systems	NORTH BEND	1	Awaiting Cleanup	2/20/2002	Metal Works
King	5	15842283	3534	Issaquah Sportsmen Club 1	ISSAQUAH	3	Awaiting Cleanup	1/25/2005	Military Facilities; Munitions Related
King	5	98935455	3244	Issaquah Sportsmen Club 2	ISSAQUAH	4	Awaiting Cleanup	2/20/2002	Military Facilities; Munitions Related
King	5	2020	7027	KING COUNTY CEDAR HILLS LANDFILL	MAPLE VALLEY	5	Cleanup Started	8/2/1992	Landfills and Hazardous Waste Facilities
King	5	2139	60	LANDSBURG MINE	RAVENSDALE	1	Cleanup Started	8/15/1991	Landfills and Hazardous Waste Facilities
King	5	82682276	10655	NORTH BEND TEXACO	NORTH BEND	1	Cleanup Started	8/8/2013	Leaking Underground Storage Tanks
King	5	2261	1332	OLD LAWSON RD	BLACK DIAMOND	1	Awaiting Cleanup	8/27/1991	Misc Industrial & Commercial Activities
King	5	42286998	4615	PALMER COKING COAL CO MORGAN KAME	BLACK DIAMOND	3	Awaiting Cleanup	8/22/1995	Mining & Drilling
King	5	245	658	QUEEN CITY FARMS	MAPLE VALLEY	0	Cleanup Started	2/3/2004	Landfills and Hazardous Waste Facilities
King	5	140	2877	QUEEN CITY FARMS A	ISSAQUAH	0	Cleanup Started	2/22/1995	Landfills and Hazardous Waste Facilities
King	5	144	3039	QUEEN CITY FARMS A 4 TEK	ISSAQUAH	0	Cleanup Started	2/22/1995	Landfills and Hazardous Waste Facilities
King	5	143	2504	QUEEN CITY FARMS A BURIED DRUM	ISSAQUAH	0	Cleanup Started	2/22/1995	Landfills and Hazardous Waste Facilities
King	5	142	2307	QUEEN CITY FARMS A IRM	ISSAQUAH	0	Cleanup Started	2/22/1995	Landfills and Hazardous Waste Facilities
King	5	141	2306	QUEEN CITY FARMS B	ISSAQUAH	0	Cleanup Started	9/10/1990	Landfills and Hazardous Waste Facilities
King	5	2502	2416	S & S ENTERPRISES	MAPLE VALLEY	4	Awaiting Cleanup	8/22/1995	Landfills and Hazardous Waste Facilities
King	5	3146354	2176	SAFFORD PROPERTY	RAVENSDALE	4	Awaiting Cleanup	7/31/2003	Landfills and Hazardous Waste Facilities
King	5	44228651	1788	SISCHO PROPERTY	MAPLE VALLEY	3	Awaiting Cleanup	6/24/2004	Landfills and Hazardous Waste Facilities
King	11	23766347	8390	80 S Hudson St	SEATTLE	5	Cleanup Started	8/8/2013	Leaking Underground Storage Tanks

County	Leg Dist	FSID	CSID	Cleanup Site Name	City	Rank	Site Status	Date Added to HSL	Site Description / Source of Contamination / Category
King	11	2072	5056	8801 E Marginal Way S	TUKWILA	1	Cleanup Started	7/7/2008	Metal Works
King	11	2586	5161	ACME INTERCITY FREIGHT	SEATTLE	5	Cleanup Started	2/20/1998	Leaking Underground Storage Tanks
King	11	2081	12	Airco	SEATTLE	3	Cleanup Started	12/5/2014	Leaking Underground Storage Tanks
King	11	8112883	4100	Alaska Street Property	SEATTLE	5	Cleanup Started	6/9/2015	Misc Industrial & Commercial Activities
King	11	4383003	2921	Alaska Street Property 2	SEATTLE	5	Cleanup Started	2/4/2015	Misc Industrial & Commercial Activities
King	11	64369793	10000	ANDY'S DINER	SEATTLE	4	Cleanup Started	2/3/2014	Leaking Underground Storage Tanks
King	11	19237	1901	ARROW METALS CORPORATION	WOODINVILLE	3	Awaiting Cleanup	2/27/2001	Salvage Yards
King	11	8162841	3575	ATC Distribution Group	Seattle	4	Awaiting Cleanup	2/4/2015	Leaking Underground Storage Tanks; Misc Industrial & Commercial Activities
King	11	94925241	11176	BALL INCON	SEATTLE	4	Cleanup Started	8/8/2013	Leaking Underground Storage Tanks
King	11	83476734	1844	Basin Oil Co Dallas Ave	SEATTLE	1	Awaiting Cleanup	2/4/2015	Leaking Underground Storage Tanks ; Misc Industrial & Commercial Activities
King	11	47157762	9354	Bob's Texaco Station	SEATTLE	5	Cleanup Started	2/4/2015	Leaking Underground Storage Tanks
King	11	2551	7030	Boeing Field Chevron	TUKWILA	3	Cleanup Started	8/7/2014	Leaking Underground Storage Tanks
King	11	2218	1944	BOEING ISAACSON THOMPSON	TUKWILA	2	Cleanup Started	7/31/2008	Wood Treatment
King	11	2100	96	BOEING PLANT 2	SEATTLE	1	Cleanup Started	2/25/1992	Landfills and Hazardous Waste Facilities
King	11	5582021	464	Chan Property	SEATTLE	3	Awaiting Cleanup	6/9/2015	Misc Industrial & Commercial Activities
King	11	1792892	7446	Chevron 90636	SEATTLE	4	Awaiting Cleanup	2/4/2015	Leaking Underground Storage Tanks
King	11	43643315	6082	Chevron 98484	Seattle	4	Cleanup Started	2/4/2015	Leaking Underground Storage Tanks
King	11	54757868	6262	Consolidated Freightways Seattle	SEATTLE	4	Cleanup Started	6/9/2015	Leaking Underground Storage Tanks
King	11	1940187	2520	CROWLEY MARINE SERVICES INC 8TH AVE S	SEATTLE	2	Cleanup Started	2/5/2008	Wood Treatment
King	11	75459442	10409	Draper Associates	SEATTLE	5	Cleanup Started	2/3/2014	Leaking Underground Storage Tanks
King	11	21945598	4146	Duwamish Marine Center	SEATTLE	1	Cleanup Started	2/15/2012	Marine Services
King	11	29959714	2732	Duwamish River Slip 4	SEATTLE	0	Cleanup Started	4/29/2003	Discharges & Outfalls
King	11	82527483	2269	E & E Foods Building	SEATTLE	5	Cleanup Started	2/4/2015	Misc Industrial & Commercial Activities
King	11	94563865	7321	ELLIOTT TIRE & SERVICE CO	SEATTLE	5	Cleanup Started	8/8/2013	Leaking Underground Storage Tanks
King	11	2084	1305	Emerald Tool Inc	SEATTLE	5	Awaiting Cleanup	2/28/1997	Leaking Underground Storage Tanks
King	11	48796862	9417	Exxon 72894	SEATTLE	1	Cleanup Started	2/4/2015	Leaking Underground Storage Tanks
King	11	73876963	3441	FedEx Express BFIA	SEATTLE	4	Cleanup Started	6/9/2015	Misc Industrial & Commercial Activities
King	11	24422372	8421	FLAJOLE BROS INC	SEATTLE	5	Cleanup Started	8/8/2013	Leaking Underground Storage Tanks
King	11	34467932	8799	Food Service International	SEATTLE	5	Cleanup Started	8/8/2013	Leaking Underground Storage Tanks

County	Leg Dist	FSID	CSID	Cleanup Site Name	City	Rank	Site Status	Date Added to HSL	Site Description / Source of Contamination / Category
King	11	2282	5082	Fox Ave Building	SEATTLE	1	Cleanup Started	2/25/1994	Leaking Underground Storage Tanks
King	11	2337	1755	Franks Used Cars	SEATTLE	4	Awaiting Cleanup	6/9/2015	Spills, Vehicle & Equipment Maintenance
King	11	2402	2979	Gaco Western LLC	TUKWILA	3	Cleanup Started	2/10/1993	Misc Industrial & Commercial Activities
King	11	7727938	7758	Gary Merlino Construction	SEATTLE	4	Cleanup Started	2/4/2015	Leaking Underground Storage Tanks
King	11	2522	2446	General Electric Aviation Div	SEATTLE	2	Cleanup Started	2/20/1996	Metal Works
King	11	71749732	10261	GRAY LINE OF SEATTLE	SEATTLE	5	Cleanup Started	2/3/2014	Leaking Underground Storage Tanks
King	11	2563622	7490	GULL 219	SEATTLE	5	Cleanup Started	8/8/2013	Leaking Underground Storage Tanks
King	11	1557860	229	Halfon Candy Co	SEATTLE	4	Awaiting Cleanup	6/9/2015	Landfills and Hazardous Waste Facilities
King	11	989871	1372	Harbor Island East Waterway	SEATTLE	0	Cleanup Started	8/28/2005	Marine Services
King	11	42127616	9114	Hurlen Construction	Seattle	4	Cleanup Started	2/3/2015	Leaking Underground Storage Tanks
King	11	2154	62	Industrial Container Services WA LLC	SEATTLE	4	Cleanup Started	8/27/1991	Misc Industrial & Commercial Activities
King	11	2133	794	Industrial Plating Corp	SEATTLE	4	Awaiting Cleanup	2/29/2000	Metal Works
King	11	2335	2055	Interstate Coatings	SEATTLE	2	Awaiting Cleanup	8/18/1998	Metal Works
King	11	5645875	7653	Jack in the Box 4th & Holgate	SEATTLE	4	Cleanup Started	8/8/2013	Leaking Underground Storage Tanks
King	11	2382	3689	Jorgensen Forge Corp	SEATTLE	1	Cleanup Started	8/25/1993	Metal Works
King	11	2163	5064	Kelly Moore Paint Co	SEATTLE	5	Cleanup Started	8/18/1998	Chemical & Paint Manuf. & Distribution
King	11	34128282	7077	King County Metro Transit South Base	SEATTLE	1	Cleanup Started	2/1/1991	Leaking Underground Storage Tanks
King	11	5568786	463	Lennox Industries Inc	Seattle	3	Awaiting Cleanup	2/4/2015	Misc Industrial & Commercial Activities; Spills
King	11	2423	3163	LITTLE ETHELS AUTO WRECKING	SEATTLE	1	Awaiting Cleanup	8/28/2001	Salvage Yards
King	11	2226	5070	Longview Fibre Paper & Packaging Inc	SEATTLE	5	Awaiting Cleanup	8/15/1990	Leaking Underground Storage Tanks
King	11	67737549	10135	LOOMIS ARMORED TRANSPORT	SEATTLE	5	Cleanup Started	8/8/2013	Leaking Underground Storage Tanks
King	11	2430	3798	Manitowak Western	Seattle	3	Cleanup Started	2/4/2015	Other
King	11	2216	1943	Marine Vacuum Service	SEATTLE	3	Cleanup Started	8/15/1990	Landfills and Hazardous Waste Facilities
King	11	73845797	10342	NATIONAL TRANSFER	SEATTLE	5	Cleanup Started	2/3/2014	Leaking Underground Storage Tanks
King	11	48839659	1707	Newell Properties	SEATTLE	5	Cleanup Started	8/8/2013	Leaking Underground Storage Tanks
King	11	2050	4765	North Boeing Field Georgetown Steam Plant	SEATTLE	5	Cleanup Started	8/25/1993	Manufactured Gas; Power Generation
King	11	2153	5062	North Coast Chemical	SEATTLE	1	Cleanup Started	2/4/2015	Leaking Underground Storage Tanks

County	Leg Dist	FSID	CSID	Cleanup Site Name	City	Rank	Site Status	Date Added to HSL	Site Description / Source of Contamination / Category
King	11	95914926	11223	NORTHWEST MOTOR PARTS	SEATTLE	5	Cleanup Started	8/8/2013	Leaking Underground Storage Tanks
King	11	2392	3272	NORTHWEST PIPELINE SEATTLE	RENTON	3	Cleanup Started	2/28/1997	Bulk Fuel Storage and Handling
King	11	2400	2978	Olympic Pipe Line Co Renton Station	RENTON	2	Awaiting Cleanup	2/17/1998	Bulk Fuel Storage and Handling
King	11	45787437	9298	Olympic Steel Door	Seattle	4	Cleanup Started	2/4/2015	Leaking Underground Storage Tanks
King	11	73263954	10316	PENINSULA TRUCK LINES	SEATTLE	5	Cleanup Started	8/11/2014	Leaking Underground Storage Tanks
King	11	71868277	6556	Penske Truck Leasing Co LP Seattle 1st	SEATTLE	5	Cleanup Started	1/7/2007	Vehicle & Equipment Maintenance
King	11	2070	29	Phillips 66 Renton Terminal	RENTON	5	Cleanup Started	2/15/1991	Bulk Fuel Storage and Handling
King	11	2161	826	PIONEER ENAMEL MANUFACTURE	SEATTLE	4	Awaiting Cleanup	9/10/1990	Misc Industrial & Commercial Activities
King	11	2202	1385	Port of Seattle Terminal 117	SEATTLE	0	Cleanup Started	8/27/1991	NULL
King	11	2056	4532	Precision Engineering Inc	SEATTLE	1	Cleanup Started	9/10/1990	Metal Works
King	11	9192461	5478	Rainier Brewery	SEATTLE	4	Cleanup Started	6/9/2015	Leaking Underground Storage Tanks
King	11	4612472	7585	ROYAL HWY TOURS COACH MAINTENANCE	Seattle	5	Cleanup Started	8/11/2014	Leaking Underground Storage Tanks
King	11	2450	3696	Sahlberg Equipment	SEATTLE	4	Awaiting Cleanup	2/4/2015	Misc Industrial & Commercial Activities
King	11	2229	1328	SAMIS LAND CO	SEATTLE	5	Awaiting Cleanup	8/20/1996	Chemical & Paint Manuf. & Distribution
King	11	17669336	8177	SCHUCKS AUTO SUPPLY	SEATTLE	5	Cleanup Started	8/8/2013	Leaking Underground Storage Tanks
King	11	46247836	4669	Sears Auto Center H.O.T.	SEATTLE	5	Cleanup Started	8/8/2013	Leaking Underground Storage Tanks
King	11	90796658	6839	Sears Automotive Center	SEATTLE	3	Cleanup Started	8/8/2013	Leaking Underground Storage Tanks
King	11	31119824	5845	Sears Roebuck & Co	SEATTLE	3	Cleanup Started	8/8/2013	Leaking Underground Storage Tanks
King	11	2307	2359	SEATTLE BARREL & COOPERAGE	SEATTLE	4	Awaiting Cleanup	8/28/2001	Misc Industrial & Commercial Activities
King	11	16777876	3476	SEATTLE CITY LIGHT 4TH AVE S	SEATTLE	5	Awaiting Cleanup	2/3/2004	Metal Works
King	11	2171	5065	Seattle City Light South Service Center	SEATTLE	5	Cleanup Started	8/28/2001	Leaking Underground Storage Tanks
King	11	2376	5099	Seattle Public Utilities Operations Ctr	SEATTLE	5	Cleanup Started	8/28/2001	Leaking Underground Storage Tanks
King	11	82825487	6720	Seattle SD John Stanford Center	SEATTLE	4	Cleanup Started	8/8/2013	Leaking Underground Storage Tanks
King	11	48968474	9426	South Park 76	SEATTLE	4	Awaiting Cleanup	2/4/2015	Leaking Underground Storage Tanks
King	11	2180	1324	SOUTH PARK LANDFILL	SEATTLE	2	Cleanup Started	2/2/2007	Landfills and Hazardous Waste Facilities

County	Leg Dist	FSID	CSID	Cleanup Site Name	City	Rank	Site Status	Date Added to HSL	Site Description / Source of Contamination / Category
King	11	44653368	2858	South Park Marina	SEATTLE	2	Awaiting Cleanup	2/4/2015	Marine Services
King	11	2366	1890	SPEAR TRUSTS WHSE	SEATTLE	5	Awaiting Cleanup	8/20/2002	Landfills and Hazardous Waste Facilities
King	11	2057	4466	STERNOFF METALS	SEATTLE	5	Awaiting Cleanup	8/27/1991	Salvage Yards
King	11	2196	1231	STERNOFF METALS CORPORATION	RENTON	1	Cleanup Started	8/20/1996	Salvage Yards
King	11	2501	2666	TD AUTO BODY & REPAIR	SEATTLE	3	Awaiting Cleanup	2/6/2001	Vehicle & Equipment Maintenance
King	11	86248197	1800	TRIAD MACHINERY INC TUKWILA	TUKWILA	3	Awaiting Cleanup	8/11/2014	Misc Industrial & Commercial Activities
King	11	69779715	10212	UNITED MOTOR FREIGHT	SEATTLE	4	Cleanup Started	2/3/2014	Leaking Underground Storage Tanks
King	11	11182882	7878	UNITED PARCEL SERVICE MAIN	SEATTLE	5	Cleanup Started	8/8/2013	Leaking Underground Storage Tanks
King	11	2825755	5300	Unocal 0907 ENSR International	SEATTLE	4	Cleanup Started	2/4/2015	Leaking Underground Storage Tanks
King	11	64433154	6439	UNOCAL 5472	SEATTLE	5	Cleanup Started	8/8/2013	Leaking Underground Storage Tanks
King	11	1388018	3726	Warehouse 1st Ave S	SEATTLE	5	Cleanup Started	6/9/2015	Misc Industrial & Commercial Activities
King	11	37765318	8949	WASHINGTON BELT	SEATTLE	4	Cleanup Started	2/3/2014	Leaking Underground Storage Tanks
King	11	44295317	1789	Washington Trucking Association	SEATTLE	3	Cleanup Started	8/8/2013	Misc Industrial & Commercial Activities
King	11	39352815	6021	Western Parcel Express	SEATTLE	4	Cleanup Started	6/9/2015	Leaking Underground Storage Tanks
King	30	2240	5073	AUBURN ABANDONED FIRE STATION	AUBURN	3	Cleanup Started	3/12/1991	Leaking Underground Storage Tanks
King	30	2326	1993	AUBURN SALVAGE & RECYCLING	AUBURN	1	Awaiting Cleanup	8/20/1996	Salvage Yards
King	30	2018	5049	Boeing Auburn	AUBURN	3	Cleanup Started	8/31/1999	Metal Works
King	30	2573	2449	BURLINGTON NORTHERN RR AUBURN	AUBURN	1	Awaiting Cleanup	8/2/2002	Bulk Fuel Storage and Handling
King	30	22813117	8346	CHEVRON 200028	FEDERAL WAY	5	Cleanup Started	2/3/2014	Leaking Underground Storage Tanks
King	30	2487	5119	CHS Auburn	AUBURN	3	Cleanup Started	8/22/1995	Bulk Fuel Storage and Handling
King	30	2247	1331	Electrofinishing Co	AUBURN	4	Awaiting Cleanup	8/20/1997	Chemical & Paint Manuf. & Distribution
King	30	25793762	2638	HERMAN PROPERTY	FEDERAL WAY	1	Awaiting Cleanup	2/7/2002	Salvage Yards
King	30	2389	3159	MIDWAY SEATAC AUTO WRECKING	FEDERAL WAY	5	Awaiting Cleanup	8/29/2000	Salvage Yards
King	30	2579	297	NIEDERLE PROPERTY	FEDERAL WAY	5	Awaiting Cleanup	8/29/2000	Vehicle & Equipment Maintenance
King	30	2591	757	PEASLEY CANYON OLD GAS STN	AUBURN	4	Awaiting Cleanup	2/16/1999	Leaking Underground Storage Tanks
King	30	2187	1383	TYEE LUMBER & MFG	AUBURN	2	Awaiting Cleanup	8/20/1996	Wood Products Manufacturing

County	Leg Dist	FSID	CSID	Cleanup Site Name	City	Rank	Site Status	Date Added to HSL	Site Description / Source of Contamination / Category
King	31	2432	2981	ASSOCIATED PETROLEUM PRO ENUMCLAW	ENUMCLAW	1	Cleanup Started	3/9/1993	Bulk Fuel Storage and Handling
King	31	2332756	7471	ERNIES BP ENUMCLAW	ENUMCLAW	3	Cleanup Started	8/8/2013	Leaking Underground Storage Tanks
King	31	2431	5103	JAMES OIL CO INC	ENUMCLAW	1	Cleanup Started	3/9/1993	Leaking Underground Storage Tanks
King	31	56584198	566	MIKES QUALITY AUTOMOTIVE	ENUMCLAW	4	Awaiting Cleanup	8/29/2000	Vehicle & Equipment Maintenance
King	31	48687422	1714	NELSON PROPERTY H & R AUTOMOTIVE	AUBURN	4	Awaiting Cleanup	2/7/2002	Vehicle & Equipment Maintenance
King	31	2395	2776	Northwest Pipeline Enumclaw Buckley	AUBURN	2	Cleanup Started	2/28/1997	Bulk Fuel Storage and Handling
King	31	8499	1436	SHELL CHRISTENSEN RAILROAD ST	ENUMCLAW	3	Awaiting Cleanup	2/8/2002	Bulk Fuel Storage and Handling
King	31	83264822	6728	USWCOM Enumclaw Co	ENUMCLAW	3	Cleanup Started	8/9/2013	Leaking Underground Storage Tanks
King	32	19851881	8248	AURORA TEXACO	SHORELINE	3	Cleanup Started	8/9/2013	Leaking Underground Storage Tanks
King	32	91618538	11039	BROADVIEW SERVICE	SEATTLE	3	Cleanup Started	8/8/2013	Leaking Underground Storage Tanks
King	32	2265	1433	LAURELHURST OIL CO	SEATTLE	4	Awaiting Cleanup	2/29/2000	Bulk Fuel Storage and Handling
King	32	7979452	344	Montgomery Property	SEATTLE	5	Cleanup Started	8/8/2013	Leaking Underground Storage Tanks
King	32	36832998	4861	SPARKS TUNEUP	SEATTLE	5	Awaiting Cleanup	7/22/2004	Leaking Underground Storage Tanks
King	33	2077	78	Ace Galvanizing	SEATTLE	3	Awaiting Cleanup	8/27/1991	Metal Works
King	33	2079	817	ADVANCE ELECTROPLATING	SEATTLE	5	Cleanup Started	8/27/1991	Metal Works
King	33	39484867	2551	B & B Partnership Area BB5	KENT	5	Awaiting Cleanup	2/29/2000	Salvage Yards
King	33	2225	1244	Boeing Northward Lot 4	KENT	4	Cleanup Started	8/15/1990	Misc Industrial & Commercial Activities
King	33	2102	33	Borden Chemical Co	KENT	1	Cleanup Started	8/25/1992	Wood Treatment
King	33	54287319	9633	Boulevard Auto Service	SEATTLE	1	Cleanup Started	2/4/2015	Leaking Underground Storage Tanks; Vehicle and Equipment Maintenance
King	33	33325885	8746	BROWN BEAR CAR WASH 5517	DES MOINES	4	Cleanup Started	8/8/2013	Leaking Underground Storage Tanks
King	33	2251	1431	Brundage Bone Concrete	KENT	3	Cleanup Started	2/28/1998	Manufactured Gas; Power Generation
King	33	2105	58	BSB Diversified Co Inc	KENT	1	Cleanup Started	10/20/2009	Metal Works
King	33	4521912	2990	BSB HEXCEL	KENT	1	Cleanup Started	7/28/2004	Vehicle & Equipment Maintenance
King	33	82663557	1071	Burdic Feed Inc	KENT	5	Awaiting Cleanup	7/30/2004	Agricultural & Forestry Operations
King	33	9911745	7861	BURIEN FUEL	SEATAC	5	Cleanup Started	8/8/2013	Leaking Underground Storage Tanks
King	33	2441	3694	CARLOS UNDERCOATING SANDBLAST	SEATAC	3	Awaiting Cleanup	8/29/2000	Metal Works
King	33	23332719	1103	Chemcentral Seattle	KENT	1	Cleanup Started	8/15/1990	Chemical & Paint Manuf. & Distribution

County	Leg Dist	FSID	CSID	Cleanup Site Name	City	Rank	Site Status	Date Added to HSL	Site Description / Source of Contamination / Category
King	33	6495599	3133	Chevron Bulk 208576	KENT	5	Cleanup Started	8/19/2002	Bulk Fuel Storage and Handling
King	33	4907326	2104	Driveway 1025 S Central Ave	KENT	3	Awaiting Cleanup	8/3/2010	Dry Cleaners
King	33	2568	2422	FIELDS CORP KENT	KENT	1	Cleanup Started	2/20/1998	Bulk Fuel Storage and Handling
King	33	38816892	6009	Hertz Corp	SEATAC	3	Cleanup Started	8/8/2013	Leaking Underground Storage Tanks
King	33	2356	1758	Hydraulic Repair & Design Inc	KENT	3	Cleanup Started	9/7/1993	Vehicle & Equipment Maintenance
King	33	98913848	4191	Japanese Auto Wrecking	KENT	2	Awaiting Cleanup	2/29/2000	Salvage Yards
King	33	9911745	7862	JOE'S INC	SEATAC	5	Cleanup Started	8/8/2013	Leaking Underground Storage Tanks
King	33	2042	4428	KENT HIGHLANDS LANDFILL	KENT	0	Cleanup Complete- Active O&M/Monitoring	9/10/1990	Landfills and Hazardous Waste Facilities
King	33	33353226	1125	KENT SEWAGE LAGOONS	KENT	4	Cleanup Started	10/20/2009	Discharges & Outfalls
King	33	98435559	2794	King County Sunset Park Tub Lake Dump	SEATAC	3	Cleanup Started	2/25/1992	Leaking Underground Storage Tanks
King	33	2141	1309	LIDCO	KENT	1	Cleanup Started	12/1/2000	Manufactured Gas; Power Generation
King	33	56662476	9751	LIQUID AIR	KENT	3	Cleanup Started	2/3/2014	Misc Industrial & Commercial Activities; Leaking Underground Storage Tanks
King	33	1880040	2008	Lora Lake Apartments	BURIEN	1	Cleanup Started	8/12/2009	Landfills and Hazardous Waste Facilities
King	33	34824474	2198	LOUDON REAL ESTATE	SEATAC	5	Awaiting Cleanup	7/30/2004	Leaking Underground Storage Tanks
King	33	2067	5055	MARALCO	KENT	2	Awaiting Cleanup	8/15/1990	Smelters & Foundries
King	33	87719977	1177	Meeker Cleaners	KENT	3	Cleanup Started	8/3/2010	Dry Cleaners
King	33	64422957	3108	MIDWAY MOTORS	DES MOINES	5	Awaiting Cleanup	2/29/2000	Vehicle & Equipment Maintenance
King	33	95231135	4378	MOIMOI PROPERTY	SEATTLE	5	Awaiting Cleanup	8/29/2000	Vehicle & Equipment Maintenance
King	33	2332	1887	NORTHWEST POWDER COATS	KENT	3	Cleanup Started	8/27/1991	Metal Works
King	33	2401	3070	OLYMPIC PIPE LINE CO KENT	KENT	2	Cleanup Started	2/29/2000	Bulk Fuel Storage and Handling
King	33	49597996	9455	Puget Power Des Moines Service Center	DES MOINES	3	Cleanup Started	2/3/2014	Leaking Underground Storage Tanks
King	33	2333	1994	S 252ND ST PACIFIC HWY S	KENT	4	Awaiting Cleanup	8/27/1991	Landfills and Hazardous Waste Facilities
King	33	2058	4290	S 96th Street Ditch	SEATTLE	4	Awaiting Cleanup	6/9/2015	Spills
King	33	2043	4729	Seattle Public Utilities Midway Landfill	KENT	0	Cleanup Started	9/10/1990	Landfills and Hazardous Waste Facilities
King	33	3479178	7206	SHILLINGS AUTO	SEATTLE	4	Cleanup Started	8/11/2014	Leaking Underground Storage Tanks
King	33	76131767	6638	SUNSET PARK	SEATAC	3	Cleanup Started	2/25/1992	Leaking Underground Storage Tanks
King	33	66948686	2123	Tacoma Smelter Plume King County	NULL	0	Cleanup Started	8/20/2009	Smelters & Foundries

County	Leg Dist	FSID	CSID	Cleanup Site Name	City	Rank	Site Status	Date Added to HSL	Site Description / Source of Contamination / Category
King	33	66498524	10094	UNOCAL 6248	SEATTLE	1	Cleanup Started	8/11/2014	Leaking Underground Storage Tanks
King	33	8775242	5468	USF Reddaway Inc Kent	KENT	3	Cleanup Started	8/3/2010	Leaking Underground Storage Tanks
King	33	145	2682	Western Processing	KENT	0	Cleanup Complete- Active O&M/Monitoring	9/10/1990	Landfills and Hazardous Waste Facilities
King	34	4547512	2591	Bayview Development Partners	SEATTLE	4	Awaiting Cleanup	6/9/2015	Misc Industrial & Commercial Activities
King	34	39134499	6012	BBC Dodge	BURIEN	4	Cleanup Started	8/8/2013	Leaking Underground Storage Tanks
King	34	2024	4426	BP Harbor Island Terminal	SEATTLE	0	Cleanup Started	8/15/1990	Bulk Fuel Storage and Handling
King	34	31119678	2258	Brys Auto Wrecking	SEATTLE	3	Cleanup Started	8/28/2001	Salvage Yards
King	34	51076124	9475	BURIEN CITY RIGHT OF WAY	BURIEN	1	Cleanup Started	8/8/2013	Leaking Underground Storage Tanks
King	34	2185	1145	CENTRAL PAINTING	SEATTLE	2	Cleanup Started	2/1/1991	Chemical & Paint Manuf. & Distribution
King	34	92728218	11082	COLDEEN PROPERTY OLD GAS STATION	VASHON	5	Cleanup Started	8/8/2013	Leaking Underground Storage Tanks
King	34	37878256	5986	Corvair Forge	Seattle	3	Cleanup Started	2/4/2015	Leaking Underground Storage Tanks
King	34	97573251	6967	DOUGLAS MANAGEMENT DOCK	SEATTLE	5	Cleanup Started	8/2/2010	Marine Services
King	34	44666249	9240	DOYLES AUTOMOTIVE SERVICE	SEATTLE	5	Cleanup Started	8/8/2013	Leaking Underground Storage Tanks
King	34	2071	54	DUWAMISH SHIPYARD INC	SEATTLE	2	Cleanup Started	2/14/2007	Marine Services
King	34	2258	1432	EASTERN SUPPLY CO	SEATTLE	2	Construction Complete- Performance Monitoring	2/1/1991	Chemical & Paint Manuf. & Distribution
King	34	2201	1427	FIRST AVE BRIDGE LANDFILL	SEATTLE	4	Awaiting Cleanup	1/22/2004	Landfills and Hazardous Waste Facilities
King	34	2035	4070	General Transport Co 13th Ave SW	SEATTLE	0	Cleanup Started	2/23/2005	Misc Industrial & Commercial Activities
King	34	23881883	599	Glacier Northwest Inc	SEATTLE	1	Cleanup Started	8/27/1991	Wood Treatment
King	34	2127	211	HARBOR AVE LANDFILL	SEATTLE	0	Cleanup Started	2/23/2005	Landfills and Hazardous Waste Facilities
King	34	2021	4390	HARBOR ISLAND	SEATTLE	0	Cleanup Started	9/10/1990	Bulk Fuel Storage and Handling
King	34	34525399	8802	HARBOR MARINA CORPORATE CENTER	SEATTLE	5	Cleanup Started	8/8/2013	Leaking Underground Storage Tanks
King	34	67887948	647	Harrington Beall Greenhouses	VASHON	2	Awaiting Cleanup	7/10/2006	Agricultural & Forestry Operations
King	34	43881387	2112	House of Kleen Inc	SEATTLE	3	Awaiting Cleanup	8/2/2002	Vehicle & Equipment Maintenance
King	34	2033	4288	INDUSTRIAL OFFICE COMPLEX	SEATTLE	0	Cleanup Started	2/23/2005	NULL
King	34	2316	2361	ISLAND AUTO WRECKING I	VASHON	3	Awaiting Cleanup	2/27/2001	Salvage Yards

County	Leg Dist	FSID	CSID	Cleanup Site Name	City	Rank	Site Status	Date Added to HSL	Site Description / Source of Contamination / Category
King	34	23199267	4259	ISLAND AUTO WRECKING II	VASHON	5	Awaiting Cleanup	2/27/2001	Salvage Yards
King	34	88394523	6811	Kinder Morgan Liquids Terminals	SEATTLE	0	Cleanup Started	8/15/1990	Bulk Fuel Storage and Handling
King	34	99157494	11345	KMART STORE 4225	SEATTLE	4	Cleanup Started	8/9/2013	Leaking Underground Storage Tanks
King	34	2320	5087	Laidlaw	SEATTLE	4	Cleanup Started	9/10/1990	Leaking Underground Storage Tanks
King	34	21915527	8299	Lennys Fuel West	Seattle	5	Cleanup Started	8/11/2014	Leaking Underground Storage Tanks
King	34	42927743	1643	LOWER DUWAMISH WATERWAY	SEATTLE	0	Cleanup Started	2/26/2002	Misc Industrial & Commercial Activities
King	34	45397859	3487	MOBILE SERVICES	SEATTLE	4	Awaiting Cleanup	8/18/1998	Salvage Yards
King	34	2026	4287	NON FERROUS METALS	SEATTLE	0	Cleanup Started	2/23/2005	Smelters and Foundaries
King	34	2536	2421	Northwest Enviroservice 2	Seattle	4	Awaiting Cleanup	6/9/2015	Spills
King	34	2537	2447	Northwest Enviroservice 2W	Seattle	1	Awaiting Cleanup	2/4/2015	Spills
King	34	24455479	1659	Pacific Coast Hemphill Oil Co	SEATTLE	4	Cleanup Started	6/9/2015	Bulk Fuel Storage and Handling
King	34	2023	4462	PACIFIC MOLASSES CO PM AG PRODUCTS SEA	SEATTLE	0	Cleanup Started	2/23/2005	NULL
King	34	48646653	1675	PIER 1	SEATTLE	2	Awaiting Cleanup	1/22/2004	Landfills and Hazardous Waste Facilities
King	34	2177	1229	Port of Seattle N Terminal 115	Seattle	5	Cleanup Started	2/17/1998	Landfills and Hazardous Waste Facilities
King	34	51413945	9494	ROSSOE OIL BULK	SEATTLE	5	Cleanup Started	8/8/2013	Leaking Underground Storage Tanks
King	34	6328035	3000	Saltys Properties	SEATTLE	4	Cleanup Started	6/9/2015	Spills
King	34	2038	4392	SEAFAB METAL SURFACE	SEATTLE	0	Cleanup Started	2/23/2005	Smelters & Foundries
King	34	2037	4071	Seafab Metals Co	SEATTLE	0	Cleanup Started	2/23/2005	Metal Works
King	34	2027	5050	SEATTLE IRON & METALS MAIN YRD	SEATTLE	0	Cleanup Started	2/23/2005	Leaking Underground Storage Tanks; Salvage Yards
King	34	2025	4463	SEATTLE PORT LECKENBY CO	SEATTLE	0	Cleanup Started	2/23/2005	Bulk Fuel Storage and Handling
King	34	33133593	8732	Seattle SD Cooper Elementary	SEATTLE	4	Cleanup Started	2/4/2015	Leaking Underground Storage Tanks
King	34	2030	5051	Shell Oil Harbor Island Terminal	SEATTLE	0	Cleanup Started	8/30/1992	Bulk Fuel Storage and Handling
King	34	2028	3856	SHELL OLD TERM 18 PORT OF SEATTLE	SEATTLE	5	Cleanup Started	9/10/1990	Bulk Fuel Storage and Handling
King	34	2388	2931	SW Harbor Project Lockheed Yard 2	SEATTLE	1	Cleanup Started	8/30/1991	Marine Services
King	34	2387	3158	SW Harbor Project Wyckoff	SEATTLE	0	Cleanup Started	1/1/1994	Misc Industrial & Commercial Activities
King	34	2031	4427	Todd Pacific Shipyards	SEATTLE	0	Cleanup Started	2/25/2003	Marine Services
King	34	2032	4464	VALUE PLATING & METAL POL	SEATTLE	0	Cleanup Started	2/23/2005	Metal Works

County	Leg Dist	FSID	CSID	Cleanup Site Name	City	Rank	Site Status	Date Added to HSL	Site Description / Source of Contamination / Category
King	34	6319811	2998	VASHON ATHLETIC CLUB	VASHON	3	Cleanup Started	1/23/2009	Leaking Underground Storage Tanks
King	34	2425	5102	Waste Management of Seattle	SEATTLE	5	Awaiting Cleanup	8/28/2001	Landfills and Hazardous Waste Facilities
King	34	12494	1405	West Coast Equipment 2	SEATTLE	3	Cleanup Started	8/20/1996	Bulk Fuel Storage and Handling
King	34	2999235	5305	Westbridge Building	SEATTLE	4	Cleanup Started	8/8/2013	Leaking Underground Storage Tanks
King	34	2039	4727	WEYERHAEUSER LAB	SEATTLE	0	Cleanup Started	2/23/2005	Misc Industrial & Commercial Activities
King	34	3853846	3818	White Center Retail Building	SEATTLE	3	Cleanup Started	8/8/2013	Leaking Underground Storage Tanks
King	34	146	3040	Wycoff Co West Seattle	SEATTLE	0	Cleanup Started	8/23/1994	Wood Treater
King	36	3229556	2152	4th & Virginia	SEATTLE	3	Cleanup Started	8/8/2013	Leaking Underground Storage Tanks
King	36	19408	1833	AURORA CLEANING MCABEE PROPERTY	SEATTLE	5	Awaiting Cleanup	8/29/2000	Dry Cleaners
King	36	2355	2030	BALLARD RECYCLING	SEATTLE	3	Awaiting Cleanup	8/20/1997	Landfills and Hazardous Waste Facilities
King	36	21429194	8276	BALLARD TRANSFER CO	SEATTLE	3	Cleanup Started	8/8/2013	Leaking Underground Storage Tanks
King	36	2330	1922	BALMER YARD BNR	SEATTLE	5	Awaiting Cleanup	8/27/1991	Bulk Fuel Storage and Handling
King	36	2308	5085	Bardahl	SEATTLE	2	Awaiting Cleanup	8/20/1997	Leaking Underground Storage Tanks
King	36	6341214	3001	Burger King Elliott Ave	SEATTLE	5	Awaiting Cleanup	7/25/2007	Leaking Underground Storage Tanks
King	36	1644381	7435	Butterworth Funeral Home	SEATTLE	3	Awaiting Cleanup	8/8/2013	Leaking Underground Storage Tanks
King	36	2198	1241	CHAMPION Intl BALLARD SED	SEATTLE	1	Cleanup Started	8/22/1995	Wood Products Manufacturing
King	36	24939396	8452	CHEVRON VACANT SITE	SEATTLE	3	Cleanup Started	8/8/2013	Leaking Underground Storage Tanks
King	36	89935929	6835	Chuck's Ballard Service	SEATTLE	3	Cleanup Started	8/8/2013	Leaking Underground Storage Tanks
King	36	75845999	1262	Clean M Rite	Seattle	1	Cleanup Started	8/26/2013	Dry Cleaners
King	36	77732426	1841	Coleman Creosoting Works	SEATTLE	5	Cleanup Started	1/30/2009	Misc Industrial & Commercial Activities
King	36	2578	749	DISCOVERY PARK OLD MAINTENANCE YARD	SEATTLE	5	Awaiting Cleanup	8/20/2002	Vehicle & Equipment Maintenance
King	36	55245214	3896	Edwards on Fifth	SEATTLE	5	Cleanup Started	8/8/2013	Leaking Underground Storage Tanks
King	36	5194972	2163	Elliott Ave Former MGP	SEATTLE	1	Cleanup Started	8/8/2013	Manufactured Gas; Power Generation
King	36	301518	3458	Elliott Bay Bicycles	SEATTLE	5	Awaiting Cleanup	1/8/2008	Leaking Underground Storage Tanks
King	36	95698261	11210	ELLIOTT BAY MARINA	SEATTLE	4	Cleanup Started	8/9/2013	Leaking Underground Storage Tanks
King	36	2069	53	ER & JR Sutter	SEATTLE	1	Cleanup Started	9/10/1990	Marine Services
King	36	33457373	8758	HOLMAN BODY & FENDER	SEATTLE	1	Cleanup Started	8/8/2013	Leaking Underground Storage Tanks
King	36	2331	5091	INTERBAY BNR	SEATTLE	1	Cleanup Started	8/27/1991	Leaking Underground Storage Tanks
King	36	1339184	3722	JC Commercial Properties LLC	SEATTLE	5	Awaiting Cleanup	2/14/2007	Leaking Underground Storage Tanks
King	36	4706	256	KEY BANK MCABEE PROPERTY	SEATTLE	5	Cleanup Started	2/6/2002	Leaking Underground Storage Tanks

County	Leg Dist	FSID	CSID	Cleanup Site Name	City	Rank	Site Status	Date Added to HSL	Site Description / Source of Contamination / Category
King	36	39341377	1983	LEWISTON HOTEL	SEATTLE	5	Cleanup Started	1/8/2008	Leaking Underground Storage Tanks
King	36	18421913	1102	Martin Selig Property	SEATTLE	3	Cleanup Started	8/8/2013	Leaking Underground Storage Tanks
King	36	26838996	8526	MEHRER DRYWALL	SEATTLE	3	Cleanup Started	2/3/2014	Leaking Underground Storage Tanks
King	36	5268606	5357	Mobil Station 19748	SEATTLE	3	Cleanup Started	8/9/2007	Leaking Underground Storage Tanks
King	36	2047	4813	MONTEREY APARTMENTS	SEATTLE	3	Construction Complete- Performance Monitoring	8/15/1991	Leaking Underground Storage Tanks
King	36	84464558	10739	Mount Pleasant Cemetery	SEATTLE	5	Cleanup Started	8/8/2013	Leaking Underground Storage Tanks
King	36	2234	5072	NW MARKET STREET	SEATTLE	5	Cleanup Started	8/22/1995	Leaking Underground Storage Tanks
King	36	52738943	9551	ODEN INVESTMENT CONDOS	SEATTLE	5	Cleanup Started	8/8/2013	Leaking Underground Storage Tanks
King	36	47763267	2621	PHOM PROPERTY	SEATTLE	3	Awaiting Cleanup	8/8/2013	Leaking Underground Storage Tanks
King	36	11118	1336	PLAZA ONE HOUR CLEANERS MCABEE	SEATTLE	5	Awaiting Cleanup	8/29/2000	Dry Cleaners
King	36	24768	2674	PORT OF SEATTLE TERMINAL 91	SEATTLE	1	Cleanup Started	2/28/1997	Bulk Fuel Storage and Handling
King	36	46659536	395	Queen Anne Properties Mercer St	SEATTLE	2	Awaiting Cleanup	2/8/2006	Leaking Underground Storage Tanks
King	36	2444	5104	Salmon Bay Steel Ballard	SEATTLE	5	Cleanup Started	2/29/2000	Smelters & Foundries
King	36	41667164	4051	SAMIS COMPANY PROPERTY	SEATTLE	4	Cleanup Started	2/27/2001	Leaking Underground Storage Tanks
King	36	74731271	4350	SMI INC TRUST	SEATTLE	4	Awaiting Cleanup	8/16/2005	Vehicle & Equipment Maintenance
King	36	430937	3981	St Regis Hotel	SEATTLE	5	Cleanup Started	8/8/2013	Leaking Underground Storage Tanks
King	36	51558738	9504	Sunset Distributors	SEATTLE	3	Cleanup Started	2/3/2014	Other
King	36	25287143	8463	TEXACO PRO INVESTMENTS	SEATTLE	3	Cleanup Started	8/8/2013	Leaking Underground Storage Tanks
King	36	6819	1450	THE TUX SHOP	SEATTLE	5	Awaiting Cleanup	8/8/2013	Dry Cleaners
King	36	59972834	6364	Unocal 306568	Seattle	5	Cleanup Started	2/2/2009	Leaking Underground Storage Tanks
King	36	99628192	11366	UNOCAL 5479	SEATTLE	3	Cleanup Started	8/8/2013	Leaking Underground Storage Tanks
King	36	2210	1148	UNOCAL SEATTLE MARKET LOWER	SEATTLE	4	Cleanup Started	8/22/1995	Bulk Fuel Storage and Handling
King	36	2208	1428	UNOCAL Seattle Marketing Terminal	SEATTLE	4	Cleanup Started	8/15/1990	Bulk Fuel Storage and Handling
King	36	6136999	2713	Uptown Bakery	SEATTLE	5	Cleanup Started	2/8/2006	Leaking Underground Storage Tanks
King	36	29947325	7075	Viktoria Apartments	SEATTLE	1	Cleanup Started	8/8/2013	Leaking Underground Storage Tanks
King	36	2194	1325	Wesmar Company Inc	SEATTLE	5	Cleanup Started	7/30/2008	Chemical & Paint Manuf. & Distribution

County	Leg Dist	FSID	CSID	Cleanup Site Name	City	Rank	Site Status	Date Added to HSL	Site Description / Source of Contamination / Category
King	36	53643827	9603	WILSON MARINE	SEATTLE	1	Cleanup Started	8/8/2013	Leaking Underground Storage Tanks
King	36	2283	1989	WYMAN PROPERTY	SEATTLE	4	Awaiting Cleanup	2/27/2001	Misc Industrial & Commercial Activities
King	37	74595148	3110	3A Industries Inc	SEATTLE	3	Cleanup Started	6/9/2015	Vehicle & Equipment Maintenance
King	37	7163112	1484	AFFORDABLE AUTO WRECKING	SEATTLE	5	Awaiting Cleanup	7/10/2006	Salvage Yards
King	37	97763114	3018	Belshaw Brothers Inc	SEATTLE	3	Cleanup Started	6/9/2015	Misc Industrial & Commercial Activities
King	37	56652786	567	Boathouse Inc Renton Skyway	SEATTLE	3	Cleanup Started	2/4/2015	Dry Cleaners
King	37	2097	820	Boeing Renton	RENTON	1	Cleanup Started	2/18/1997	Metal Works
King	37	64295469	6432	BP 03167 EXXON 79049	SEATTLE	1	Cleanup Started	8/11/2014	Leaking Underground Storage Tanks
King	37	39228129	6018	Chevron USA Inc 90333	SEATTLE	3	Cleanup Started	6/9/2015	Leaking Underground Storage Tanks
King	37	2110	82	Chromium Inc	SEATTLE	5	Awaiting Cleanup	2/20/1998	Metal Works
King	37	17535113	8173	COAST CRANE	SEATTLE	5	Cleanup Started	8/8/2013	Leaking Underground Storage Tanks
King	37	45575896	9285	DAMASCUS BAPTIST CHURCH	SEATTLE	3	Cleanup Started	8/11/2014	Leaking Underground Storage Tanks
King	37	29429665	5834	Easteys ARCO	SEATTLE	5	Cleanup Started	2/4/2015	Leaking Underground Storage Tanks
King	37	61442182	9883	EXXON 77176	SEATTLE	1	Cleanup Started	8/11/2014	Leaking Underground Storage Tanks
King	37	98981573	4230	FISHER PROPERTY	SEATTLE	5	Awaiting Cleanup	7/24/2003	Spills
King	37	2123	97	Genesee Landfill	SEATTLE	1	Awaiting Cleanup	6/9/2015	Landfills and Hazardous Waste Facilities
King	37	6258254	2997	Goodwill Corp Dearborn Campus	SEATTLE	2	Cleanup Started	1/9/2007	Leaking Underground Storage Tanks
King	37	15199671	8076	HARBORVIEW HOSPITAL	SEATTLE	5	Cleanup Started	2/3/2014	Leaking Underground Storage Tanks
King	37	57951531	6333	HELMER PROPERTY	SEATTLE	1	Cleanup Started	8/11/2014	Leaking Underground Storage Tanks
King	37	28986332	5825	KING COUNTY GOAT HILL PARKING	SEATTLE	5	Cleanup Started	7/25/2007	Leaking Underground Storage Tanks
King	37	6581764	7711	KING STREET CENTER	SEATTLE	5	Cleanup Started	8/8/2013	Leaking Underground Storage Tanks
King	37	81722847	6709	Kingdome Station	SEATTLE	5	Cleanup Started	8/8/2013	Leaking Underground Storage Tanks
King	37	2256	1164	L & E FRENCH CLEANERS	SEATTLE	2	Awaiting Cleanup	8/20/1999	Dry Cleaners
King	37	5147650	2218	Le & Thuy Property	SEATTLE	3	Awaiting Cleanup	8/8/2013	Leaking Underground Storage Tanks
King	37	95195341	4483	LEMONBUSTERS	SEATTLE	3	Awaiting Cleanup	2/6/2002	Vehicle & Equipment Maintenance
King	37	29398283	5833	Lloyds Rocket & Heating Oil Co	SEATTLE	1	Cleanup Started	6/9/2015	Bulk Fuel Storage and Handling
King	37	2148	1311	METAL LAUNDRY INCORPORATED	SEATTLE	2	Cleanup Started	8/20/1999	Metal Works
King	37	65124715	6455	Metro Transit South Dearborn	SEATTLE	3	Cleanup Started	2/20/1996	Leaking Underground Storage Tanks
King	37	9463150	5487	MOBILE SERVICE BRAKES	SEATTLE	5	Cleanup Started	8/8/2013	Leaking Underground Storage Tanks
King	37	87886749	6803	Ohno Construction Co	SEATTLE	5	Awaiting Cleanup	2/4/2015	Leaking Underground Storage Tanks

County	Leg Dist	FSID	CSID	Cleanup Site Name	City	Rank	Site Status	Date Added to HSL	Site Description / Source of Contamination / Category
King	37	2412	3796	Olympian Apartments	SEATTLE	4	Awaiting Cleanup	8/29/2000	Leaking Underground Storage Tanks
King	37	2065	788	PACIFIC CAR & FOUNDRY CO	RENTON	0	Construction Complete- Performance Monitoring	9/10/1991	Metal Works
King	37	21154698	8267	QWEST COMMUNICATIONS INTERNATIONAL	SEATTLE	5	Cleanup Started	8/11/2014	Leaking Underground Storage Tanks
King	37	79391627	6682	Rainier Beach Automotive	SEATTLE	1	Cleanup Started	2/4/2015	Leaking Underground Storage Tanks
King	37	88987973	4187	Rainier Mall	SEATTLE	5	Awaiting Cleanup	1/24/2003	Dry Cleaners
King	37	52192378	11967	Rainier Shell Valero	SEATTLE	3	Cleanup Started	2/4/2015	Leaking Underground Storage Tanks
King	37	2312	1920	RALPHS CONCRETE PUMPING	SEATTLE	3	Awaiting Cleanup	8/18/1998	Vehicle & Equipment Maintenance
King	37	8964755	4659	Ralphs Concrete Pumping Vacant Lot	SEATTLE	3	Awaiting Cleanup	1/24/2003	Vehicle & Equipment Maintenance
King	37	29194726	8610	ROSSOE OIL CO	SEATTLE	5	Awaiting Cleanup	2/3/2014	Leaking Underground Storage Tanks
King	37	63137833	9950	Rudys Auto Service	SEATTLE	3	Cleanup Started	2/4/2015	Leaking Underground Storage Tanks
King	37	5661742	7658	SHELL STATION BANKS' LESCHI	SEATTLE	5	Cleanup Started	2/3/2014	Leaking Underground Storage Tanks
King	37	63051958	1170	SKY HARBOR AVIATION	RENTON	5	Awaiting Cleanup	8/2/2002	Leaking Underground Storage Tanks
King	37	61186376	6370	SKYWAY SHELL & AUTOMOTIVE	SEATTLE	1	Cleanup Started	8/11/2014	Leaking Underground Storage Tanks
King	37	2596	752	STONE PROPERTY 55TH AVE S	SEATTLE	5	Awaiting Cleanup	8/20/1999	Vehicle & Equipment Maintenance
King	37	2060	3858	UNION STATION	SEATTLE	3	Construction Complete- Performance Monitoring	8/27/1991	Manufactured Gas; Power Generation
King	37	6305156	3339	WA DOT S DEARBORN	SEATTLE	5	Awaiting Cleanup	1/23/2009	Leaking Underground Storage Tanks
King	37	53346856	9584	WHOLESALE TRANSMISSION	SEATTLE	3	Cleanup Started	8/11/2014	Leaking Underground Storage Tanks
King	39	2104	34	BNSF RAILWAY SKYKOMISH	SKYKOMISH	1	Cleanup Started	8/30/1991	Bulk Fuel Storage and Handling
King	39	2524	2822	Chevron Bulk 61002620	GROTTO	3	Awaiting Cleanup	8/22/1995	Bulk Fuel Storage and Handling
King	41	76716221	2368	Barbee Mill Company	RENTON	3	Cleanup Started	7/30/2008	Wood Products Manufacturing
King	41	91759218	1264	Bellevue Way Dry Cleaners	BELLEVUE	3	Awaiting Cleanup	1/25/2005	Dry Cleaners
King	41	83879769	10711	CHEVRON 91841	BELLEVUE	1	Cleanup Started	8/8/2013	Leaking Underground Storage Tanks
King	41	6215454	7687	CHEVRON 99269	BELLEVUE	4	Cleanup Started	8/8/2013	Leaking Underground Storage Tanks

County	Leg Dist	FSID	CSID	Cleanup Site Name	City	Rank	Site Status	Date Added to HSL	Site Description / Source of Contamination / Category
King	41	8428648	7791	HENRY BACON BUILDING MATERIALS	ISSAQUAH	3	Cleanup Started	8/8/2013	Leaking Underground Storage Tanks
King	41	91358149	11021	I & M ASSOCIATES	MERCER ISLAND	4	Cleanup Started	8/8/2013	Leaking Underground Storage Tanks
King	41	2457	2983	KEVIK CLEANERS	BELLEVUE	4	Awaiting Cleanup	8/20/1999	Dry Cleaners
King	41	84152951	2790	MARSHALL RESIDENCE	RENTON	4	Awaiting Cleanup	8/16/2005	Landfills and Hazardous Waste Facilities
King	41	36214799	8876	MOBIL 99BLV	BELLEVUE	3	Cleanup Started	8/8/2013	Leaking Underground Storage Tanks
King	41	2393	2977	NORTHWEST PIPELINE ISSAQUAH	ISSAQUAH	3	Awaiting Cleanup	8/20/1996	Bulk Fuel Storage and Handling
King	41	2045	3857	QUENDALL TERMINALS	RENTON	0	Cleanup Started	8/15/1990	Wood Treatment
King	41	54465172	6253	SIMBAS ENTERPRISES LTD	MERCER ISLAND	3	Cleanup Started	8/9/2013	Leaking Underground Storage Tanks
King	41	2352	5096	TIKI CAR WASH	BELLEVUE	3	Cleanup Started	6/30/1994	Leaking Underground Storage Tanks
King	41	2458	5107	Unocal 4384	BELLEVUE	4	Awaiting Cleanup	8/20/1999	Leaking Underground Storage Tanks
King	41	89773988	10991	UNOCAL 4518	MERCER ISLAND	3	Cleanup Started	8/8/2013	Leaking Underground Storage Tanks
King	41	5919773	3949	WA DOT RIGHT OF WAY ISSAQUAH 17TH AVE	ISSAQUAH	2	Awaiting Cleanup	2/27/2001	Leaking Underground Storage Tanks
King	43	13242	12264	3801 Stone Way LLC	SEATTLE	3	Cleanup Started	8/14/2006	NULL
King	43	13242	12264	3801 Stone Way LLC	SEATTLE	3	Cleanup Started	8/15/1993	NULL
King	43	2404	3160	A1 BRAKE	SEATTLE	3	Awaiting Cleanup	2/29/2000	Vehicle & Equipment Maintenance
King	43	2078	79	Acme Plating Works	SEATTLE	5	Awaiting Cleanup	2/20/1998	Metal Works
King	43	2806420	5299	Alexis Hotel	SEATTLE	3	Awaiting Cleanup	8/8/2013	Leaking Underground Storage Tanks
King	43	2087	31	Asko Processing	SEATTLE	5	Cleanup Started	3/9/1993	Leaking Underground Storage Tanks
King	43	24436664	5749	AUTO SERVICE COMPANY	SEATTLE	5	Awaiting Cleanup	7/30/2004	Leaking Underground Storage Tanks
King	43	34221612	8790	BUTLER GARAGE	SEATTLE	4	Cleanup Started	8/8/2013	Leaking Underground Storage Tanks
King	43	2322	5089	Circle K Station 1461	SEATTLE	3	Cleanup Started	6/30/1994	Leaking Underground Storage Tanks
King	43	93973477	11129	COMMUTER CENTER GARAGE	SEATTLE	5	Cleanup Started	8/8/2013	Leaking Underground Storage Tanks
King	43	81551293	10611	FOURTH & COLUMBIA PARKING GARAGE	SEATTLE	3	Cleanup Started	8/8/2013	Leaking Underground Storage Tanks
King	43	139	2876	GAS WORKS PARK WA NATURAL GAS	SEATTLE	1	Cleanup Started	8/15/1990	Manufactured Gas; Power Generation
King	43	85883854	6774	IVARS COMMISSARY	SEATTLE	3	Cleanup Started	8/8/2013	Leaking Underground Storage Tanks
King	43	5741946	7668	KENNEDY HOTEL GARAGE	SEATTLE	3	Cleanup Started	8/8/2013	Leaking Underground Storage Tanks

County	Leg Dist	FSID	CSID	Cleanup Site Name	City	Rank	Site Status	Date Added to HSL	Site Description / Source of Contamination / Category
King	43	2203	1158	Lake Union Dry Dock Co	SEATTLE	2	Awaiting Cleanup	4/25/1991	Marine Services
King	43	2250	1947	LAKE UNION STEAM PLANT	SEATTLE	5	Awaiting Cleanup	3/9/1993	Manufactured Gas; Power Generation
King	43	51379913	3590	Mastercraft Metal Finishing Inc	SEATTLE	4	Awaiting Cleanup	2/29/2000	Metal Works
King	43	2217	1275	Metro Lake Union	SEATTLE	1	Cleanup Started	8/30/1991	Bulk Fuel Storage and Handling
King	43	2436937	7478	NASH Holland Denny Investors	SEATTLE	3	Cleanup Started	8/8/2013	Leaking Underground Storage Tanks
King	43	23849623	853	NORTHLAKE SHIPYARD INC	SEATTLE	4	Cleanup Started	3/9/1993	Marine Services
King	43	92673819	11077	PEMCO Parking Concrete Cutter	SEATTLE	3	Cleanup Started	8/9/2013	Leaking Underground Storage Tanks
King	43	1948927	2074	Plastic Sales & Service	SEATTLE	2	Cleanup Started	2/8/2006	Dry Cleaners
King	43	82838425	1216	Rainier Precision LLC	SEATTLE	5	Awaiting Cleanup	1/27/2005	Metal Works
King	43	21844229	3230	RED CARPET CAR WASH	SEATTLE	3	Awaiting Cleanup	8/8/2013	Leaking Underground Storage Tanks
King	43	7706588	500	RON & JERRYS ICE CREAM	SEATTLE	5	Awaiting Cleanup	1/25/2005	Leaking Underground Storage Tanks
King	43	2244	1330	SEATTLE STEAM CO POST AVE	SEATTLE	5	Awaiting Cleanup	8/15/1999	Leaking Underground Storage Tanks
King	43	2243	5075	SEATTLE STEAM CO WESTERN AVE	SEATTLE	5	Cleanup Started	2/16/1999	Leaking Underground Storage Tanks
King	43	62154765	376	STOUGHTON ESTATE PROPERTY	SEATTLE	5	Awaiting Cleanup	1/22/2004	Leaking Underground Storage Tanks
King	43	10733774	7872	US WEST SEATTLE	SEATTLE	5	Cleanup Started	8/8/2013	Misc Industrial & Commercial Activities
King	43	1491930	5256	WA UW BIOENGINEERING	SEATTLE	5	Awaiting Cleanup	8/4/2007	Leaking Underground Storage Tanks
King	43	65657666	10062	Washington Athletic Club Garage	SEATTLE	3	Cleanup Started	8/8/2013	Leaking Underground Storage Tanks
King	45	59898498	3236	BANG PROPERTY	WOODINVILLE	3	Awaiting Cleanup	8/26/2003	Leaking Underground Storage Tanks
King	45	83988889	6745	Brown Bear Car Wash 5495	KIRKLAND	4	Cleanup Started	2/3/2014	Leaking Underground Storage Tanks
King	45	2288	1607	C & F AUTO WRECKING	DUVALL	1	Awaiting Cleanup	8/25/1992	Salvage Yards
King	45	85348955	10813	EXXON 72428	KIRKLAND	4	Cleanup Started	8/9/2013	Leaking Underground Storage Tanks
King	45	2446	2906	JOHNNYS WRECKING YARD	WOODINVILLE	2	Awaiting Cleanup	2/18/1997	Salvage Yards
King	45	2576	318	KIRKLAND AVE LAKE ST TRUNK SEWER	KIRKLAND	5	Awaiting Cleanup	2/29/2000	Discharges & Outfalls
King	45	48143795	9397	Town Center Mini Mart Texaco	DUVALL	4	Cleanup Started	8/8/2013	Leaking Underground Storage Tanks
King	45	2191	1239	Universal Manufacturing	WOODINVILLE	3	Cleanup Started	8/22/1995	Misc Industrial & Commercial Activities
King	46	1202016	1376	Aesquivel Property	SEATTLE	4	Awaiting Cleanup	1/25/2005	Landfills and Hazardous Waste Facilities
King	46	66253238	6480	ALLEN GOUMAS	KENMORE	4	Cleanup Started	8/8/2013	Leaking Underground Storage Tanks
King	46	85171367	3707	BAKKERS BETTER MOTORS	SEATTLE	4	Awaiting Cleanup	8/29/2000	Leaking Underground Storage Tanks
King	46	2348	2134	Kenmore Industrial Park AKA Lakepointe	KENMORE	1	Cleanup Started	2/25/1992	Landfills and Hazardous Waste Facilities

County	Leg Dist	FSID	CSID	Cleanup Site Name	City	Rank	Site Status	Date Added to HSL	Site Description / Source of Contamination / Category
King	46	2188	1157	RAVENNA LANDFILL UNION BAY	SEATTLE	4	Awaiting Cleanup	2/29/2000	Landfills and Hazardous Waste Facilities
King	46	69144423	4183	SKIPS TIRE CENTER	BOTHELL	5	Awaiting Cleanup	1/9/2007	Bulk Fuel Storage and Handling
King	47	2588	692	COVROX INC	KENT	2	Cleanup Started	8/29/2000	Salvage Yards
King	47	2390	3068	Northwest Pipeline Covington MS	COVINGTON	3	Cleanup Started	2/28/1997	Bulk Fuel Storage and Handling
King	48	27573511	8548	BELLEVUE PARK MAINTENANCE	BELLEVUE	2	Cleanup Started	2/3/2014	Leaking Underground Storage Tanks
King	48	6541715	7707	CHEVRON 92175	BELLEVUE	5	Cleanup Started	2/3/2013	Leaking Underground Storage Tanks
King	48	26296554	4147	Cleaning Center of Redmond	REDMOND	2	Cleanup Started	2/29/2000	Dry Cleaners
King	48	38261145	8967	EXOTIC MOTORS	REDMOND	1	Cleanup Started	8/8/2013	Vehicle & Equipment Maintenance
King	48	71688393	10255	EXXON 72864	BELLEVUE	1	Cleanup Started	2/3/2014	Leaking Underground Storage Tanks
King	48	12627628	5542	FOUR SEASONS CAR WASH	BELLEVUE	4	Cleanup Started	8/8/2013	Leaking Underground Storage Tanks
King	48	66375482	10086	HOBART CORPORATION	REDMOND	2	Cleanup Started	2/3/2014	Leaking Underground Storage Tanks
King	48	6427	954	Overlake Cleaners	REDMOND	1	Cleanup Started	2/18/1997	Dry Cleaners
King	48	2159	5063	Pace National	KIRKLAND	2	Cleanup Started	12/29/2008	Chemical & Paint Manuf. & Distribution
King	48	2228	1360	ROSE HILL PLAZA	KIRKLAND	4	Awaiting Cleanup	2/16/1999	Dry Cleaners
King	48	19358649	8234	Shultz Distributing Redmond	REDMOND	3	Cleanup Started	2/3/2014	Leaking Underground Storage Tanks
King	48	76437511	10448	SOUTHLAND 23559	BELLEVUE	4	Cleanup Started	8/8/2013	Leaking Underground Storage Tanks
King	48	2533	2669	UCO CORPORATION	REDMOND	5	Cleanup Started	8/20/1999	Misc Industrial & Commercial Activities
Kitsap	23	52227227	373	A1 RV CENTER	SILVERDALE	3	Awaiting Cleanup	8/20/2012	Leaking Underground Storage Tanks
Kitsap	23	2620	697	ACE PAVING MAINTENANCE SHOP	SILVERDALE	3	Awaiting Cleanup	8/31/1999	Vehicle & Equipment Maintenance
Kitsap	23	64365395	9999	BAINBRIDGE ISLAND INTERMODAL TRANSFER CTR	BAINBRIDGE ISLAND	5	Cleanup Started	8/13/2013	Leaking Underground Storage Tanks
Kitsap	23	2602	759	BAINBRIDGE ISLAND LANDFILL	BAINBRIDGE ISLAND	1	Cleanup Started	8/30/1992	Landfills and Hazardous Waste Facilities
Kitsap	23	55114724	9672	Central Kitsap Waste Water	POULSBO	3	Awaiting Cleanup	2/5/2015	Leaking Underground Storage Tanks
Kitsap	23	96325489	6944	Chevron 200425	BAINBRIDGE ISLAND	2	Cleanup Started	2/14/2011	Leaking Underground Storage Tanks
Kitsap	23	2631	5169	CHEVRON BULK PLANT POULSBO	POULSBO	3	Cleanup Started	8/17/2010	Bulk Fuel Storage and Handling
Kitsap	23	23096	11944	Clean Center	BAINBRIDGE ISLAND	2	Awaiting Cleanup	2/4/2013	Dry Cleaners

County	Leg Dist	FSID	CSID	Cleanup Site Name	City	Rank	Site Status	Date Added to HSL	Site Description / Source of Contamination / Category
Kitsap	23	2611	283	DAY ROAD INDUSTRIAL PARK	BAINBRIDGE ISLAND	2	Awaiting Cleanup	2/1/1991	Other
Kitsap	23	151	2278	EAGLE HARBOR	BAINBRIDGE ISLAND	0	Cleanup Started	9/10/1990	Wood Treatment
Kitsap	23	153	2403	EAGLE HARBOR E	BAINBRIDGE ISLAND	0	Construction Complete- Performance Monitoring	2/22/1995	Wood Treatment
Kitsap	23	154	2505	EAGLE HARBOR W	BAINBRIDGE ISLAND	0	Cleanup Started	2/22/1995	Wood Treatment (creosote)
Kitsap	23	152	2683	EAGLE HARBOR WYCKOFF	BAINBRIDGE ISLAND	0	Cleanup Started	2/22/1995	Wood Treatment
Kitsap	23	4271824	3352	EYER PROPERTY	KINGSTON	1	Awaiting Cleanup	7/9/2008	Salvage Yards
Kitsap	23	2621	5166	HANSVILLE GENERAL STORE	HANSVILLE	3	Cleanup Started	6/30/1994	Leaking Underground Storage Tanks
Kitsap	23	2605	695	HANSVILLE LANDFILL	KINGSTON	1	Construction Complete- Performance Monitoring	8/30/1991	Landfills and Hazardous Waste Facilities
Kitsap	23	25581397	3297	HOWERTON SILVERDALE	SILVERDALE	2	Awaiting Cleanup	8/31/1999	Landfills and Hazardous Waste Facilities
Kitsap	23	41936412	4206	INDIANOLA DUMP	KINGSTON	3	Awaiting Cleanup	8/28/2001	Landfills and Hazardous Waste Facilities
Kitsap	23	15195348	5579	KEYPORT MERCANTILE	KEYPORT	3	Cleanup Started	7/27/2007	Leaking Underground Storage Tanks
Kitsap	23	50996873	3741	KITSAP COUNTY SILVERDALE LANDFILL	SILVERDALE	3	Awaiting Cleanup	8/6/2003	Landfills and Hazardous Waste Facilities
Kitsap	23	3804318	270	Lynwood Center Corner	BAINBRIDGE ISLAND	2	Cleanup Started	8/16/2011	Leaking Underground Storage Tanks
Kitsap	23	44882172	3303	MADISON AVE S & PARFITT WAY SW	BAINBRIDGE ISLAND	5	Awaiting Cleanup	8/15/2005	Bulk Fuel Storage and Handling
Kitsap	23	8180381	3740	Mandl Holdings Trust	POULSBO	2	Cleanup Started	7/26/2014	Leaking Underground Storage Tanks, Other
Kitsap	23	85668255	6771	Midas Silverdale	SILVERDALE	5	Cleanup Started	2/9/2006	Leaking Underground Storage Tanks
Kitsap	23	61317581	4370	Norge Equipped Cleaning Village Store	BAINBRIDGE ISLAND	2	Cleanup Started	2/3/2012	Dry Cleaners
Kitsap	23	93937775	3444	Port Gamble Bay and Mill Site	PORT GAMBLE	2	Cleanup Started	8/28/2001	Wood Products Manufacturing
Kitsap	23	2634	762	POULSBO YACHT CLUB	POULSBO	5	Awaiting Cleanup	12/6/2002	Bulk Fuel Storage and Handling
Kitsap	23	90875824	6840	RK MART	SILVERDALE	5	Cleanup Started	8/6/2009	Leaking Underground Storage Tanks
Kitsap	23	549994	331	Rouse Property	KINGSTON	1	Awaiting Cleanup	2/14/2011	Chemical & Paint Manuf. & Distribution

County	Leg Dist	FSID	CSID	Cleanup Site Name	City	Rank	Site Status	Date Added to HSL	Site Description / Source of Contamination / Category
Kitsap	23	17274876	12023	Sears Auto Center	SILVERDALE	5	Cleanup Started	8/5/2014	Vehicle & Equipment Maintenance
Kitsap	23	6865393	1472	Seitz Property	SILVERDALE	2	Awaiting Cleanup	2/9/2006	Landfills and Hazardous Waste Facilities
Kitsap	23	7813681	1462	Siegel Property	BREMERTON	3	Awaiting Cleanup	2/15/2008	Landfills and Hazardous Waste Facilities
Kitsap	23	41273858	6033	Silver City Texaco	SILVERDALE	5	Cleanup Started	1/31/2014	Leaking Underground Storage Tanks
Kitsap	23	15438	11500	Strawberry Plant	BAINBRIDGE ISLAND	2	Cleanup Started	8/16/2011	Misc Industrial & Commercial Activities
Kitsap	23	26595127	3960	TOSCO BAINBRIDGE ISLAND BULK PLANT 1784	BAINBRIDGE ISLAND	2	Awaiting Cleanup	2/4/2009	Bulk Fuel Storage and Handling
Kitsap	23	16164764	2851	Trask Property	KINGSTON	4	Awaiting Cleanup	12/15/2002	Vehicle & Equipment Maintenance
Kitsap	23	46126151	6127	UNOCAL 4388	BAINBRIDGE ISLAND	2	Cleanup Started	8/6/2008	Leaking Underground Storage Tanks
Kitsap	23	157	127	US NAVY KEYPORT	KEYPORT	0	Cleanup Started	2/22/1995	Landfills and Hazardous Waste Facilities
Kitsap	23	158	128	US NAVY KEYPORT OU1	KEYPORT	0	Construction Complete- Performance Monitoring	2/22/1995	Landfills and Hazardous Waste Facilities
Kitsap	23	159	522	US NAVY KEYPORT OU2	KEYPORT	0	Construction Complete- Performance Monitoring	2/22/1995	Military Facilities; Munitions Related
Kitsap	23	182	534	US NAVY PSNS OU NSC	BREMERTON	0	Construction Complete- Performance Monitoring	2/22/1995	Landfills and Hazardous Waste Facilities
Kitsap	23	161	148	US NAVY SUBASE OU1 ORD DISP	SILVERDALE	0	Construction Complete- Performance Monitoring	2/22/1995	Military Facilities; Munitions Related
Kitsap	23	168	149	US NAVY SUBASE OU8	SILVERDALE	0	Cleanup Started	2/22/1995	Vehicle & Equipment Maintenance
Kitsap	23	2625	760	VIKING PLATING	KINGSTON	2	Awaiting Cleanup	1/15/2002	Metal Works
Kitsap	23	28682498	894	WINSLOW WAY W & MADISON AVE N	BAINBRIDGE ISLAND	5	Awaiting Cleanup	2/4/2009	Other
Kitsap	26	2644	325	ALS AUTO REPAIR	PORT ORCHARD	3	Awaiting Cleanup	8/18/1998	Vehicle & Equipment Maintenance
Kitsap	26	28793889	5822	BAYSIDE GROCERY	PORT ORCHARD	3	Cleanup Started	10/9/2007	Leaking Underground Storage Tanks

County	Leg Dist	FSID	CSID	Cleanup Site Name	City	Rank	Site Status	Date Added to HSL	Site Description / Source of Contamination / Category
Kitsap	26	31714832	8680	Bethel Garage	PORT ORCHARD	5	Cleanup Started	2/5/2015	Leaking Underground Storage Tanks
Kitsap	26	6189085	3092	Bodine Property	BREMERTON	5	Awaiting Cleanup	2/15/2010	Other
Kitsap	26	85394644	4374	BOWMAN OIL SPILL	PORT ORCHARD	1	Cleanup Started	2/4/2009	Spills
Kitsap	26	88127173	10916	BP Reynolds	BREMERTON	5	Cleanup Started	2/5/2015	Leaking Underground Storage Tanks
Kitsap	26	2645	5207	BREM AIR Disposal Inc	BREMERTON	1	Cleanup Started	8/15/1997	Bulk Fuel Storage and Handling
Kitsap	26	3187	11381	Bremerton R O W 4th & Washington	Bremerton	5	Awaiting Cleanup	8/8/2012	Leaking Underground Storage Tanks
Kitsap	26	48525487	2233	BREMERTON SERVICE CENTER	BREMERTON	5	Awaiting Cleanup	8/22/2011	Leaking Underground Storage Tanks
Kitsap	26	10530	7395	Burwell Tunnel & Parking Garage	BREMERTON	5	Cleanup Started	8/13/2013	Leaking Underground Storage Tanks
Kitsap	26	82612478	10653	Chevron 91253	PORT ORCHARD	3	Cleanup Started	2/13/2012	Leaking Underground Storage Tanks
Kitsap	26	2618	285	CHEVRON TANK FARM PORT WASHINGTON NARROWS	BREMERTON	2	Cleanup Started	8/27/1991	Bulk Fuel Storage and Handling
Kitsap	26	9475242	1637	City Hand Laundry	BREMERTON	5	Cleanup Started	7/27/2007	Dry Cleaners
Kitsap	26	2604	730	CONSTITUTION AVE LANDFILL	BREMERTON	5	Awaiting Cleanup	2/7/2001	Landfills and Hazardous Waste Facilities
Kitsap	26	2610	5164	COUNTRY JUNCTION STORE	PORT ORCHARD	4	Construction Complete- Performance Monitoring	8/15/1990	Leaking Underground Storage Tanks
Kitsap	26	2645	922	EVERGREEN PARK BREMERTON	BREMERTON	5	Cleanup Started	8/22/1995	Bulk Fuel Storage and Handling
Kitsap	26	8553957	2847	File Property	PORT ORCHARD	5	Cleanup Started	2/9/2006	Landfills and Hazardous Waste Facilities
Kitsap	26	31393863	3139	HEAD OF BAY	BREMERTON	2	Awaiting Cleanup	8/8/2002	Landfills and Hazardous Waste Facilities
Kitsap	26	99437267	4410	KITSAP COUNTY CONSOL HOUSING AUTH	Bremerton	5	Awaiting Cleanup	2/14/2011	Leaking Underground Storage Tanks
Kitsap	26	7265377	1968	KITSAP SENIOR CENTER	BREMERTON	5	Cleanup Started	8/17/2010	Leaking Underground Storage Tanks
Kitsap	26	9387868	1739	Kitsap Transit Clock Tower Area BTC-2	BREMERTON	5	Awaiting Cleanup	8/15/2005	Leaking Underground Storage Tanks
Kitsap	26	7071317	1518	Kitsap Transit Grainger Fitz Enetai	BREMERTON	3	Cleanup Started	8/6/2009	Leaking Underground Storage Tanks
Kitsap	26	1087615	2090	Kitsap Transit Transportation Center	BREMERTON	5	Cleanup Started	8/6/2009	Leaking Underground Storage Tanks
Kitsap	26	14170	11943	L & E Auto Sales	BREMERTON	5	Cleanup Started	2/1/2013	Leaking Underground Storage Tanks
Kitsap	26	2623	731	LOFTHUS BULK PLANT	BREMERTON	1	Cleanup Started	2/25/1992	Bulk Fuel Storage and Handling

County	Leg Dist	FSID	CSID	Cleanup Site Name	City	Rank	Site Status	Date Added to HSL	Site Description / Source of Contamination / Category
Kitsap	26	7846890	1095	McIntosh Property	PORT ORCHARD	3	Awaiting Cleanup	2/5/2009	Spills
Kitsap	26	3675862	993	MITCHELL AVE PROJECT	PORT ORCHARD	3	Awaiting Cleanup	7/17/2006	Vehicle & Equipment Maintenance
Kitsap	26	1436359	5252	NEWMANS CHEVRON	BREMERTON	5	Cleanup Started	2/15/2010	Leaking Underground Storage Tanks
Kitsap	26	7057711	2220	Olalla Landfill	OLALLA	3	Awaiting Cleanup	1/23/2008	Landfills and Hazardous Waste Facilities
Kitsap	26	48252163	6159	P & R QUICKSTOP	BREMERTON	3	Awaiting Cleanup	2/29/2012	Leaking Underground Storage Tanks
Kitsap	26	28884893	602	Park Avenue Cleaners	BREMERTON	3	Cleanup Started	7/8/2008	Dry Cleaners
Kitsap	26	7185727	2222	Pidduck Property	BREMERTON	5	Awaiting Cleanup	2/15/2010	Bulk Fuel Storage and Handling
Kitsap	26	97682663	1593	PIONEER LANDFILL	GORST	2	Cleanup Started	2/14/2011	Landfills and Hazardous Waste Facilities, Vehicle & Equipment Maintenance
Kitsap	26	91215766	4877	PORT ORCHARD LANDFILL	PORT ORCHARD	4	Awaiting Cleanup	8/8/2002	Landfills and Hazardous Waste Facilities
Kitsap	26	18424111	5638	Port Orchard Public Works	PORT ORCHARD	3	Cleanup Started	1/30/2009	Leaking Underground Storage Tanks
Kitsap	26	6241366	5400	PORT ORCHARD YACHT CLUB	PORT ORCHARD	5	Cleanup Started	8/20/2012	Leaking Underground Storage Tanks
Kitsap	26	5011980	2108	Robinson Property	BREMERTON	5	Awaiting Cleanup	7/27/2007	Leaking Underground Storage Tanks
Kitsap	26	2601	321	RONS AUTO WRECKING	PORT ORCHARD	3	Cleanup Started	8/15/1990	Salvage Yards, Vehicle & Equipment Maintenance
Kitsap	26	9184225	1735	SPAIN PROPERTY	PORT ORCHARD	1	Awaiting Cleanup	8/15/2005	Landfills and Hazardous Waste Facilities
Kitsap	26	82855511	10667	Stacy Investments	OLALLA	3	Cleanup Started	2/5/2015	Leaking Underground Storage Tanks
Kitsap	26	4264138	5333	Stutz Fuel Oil	BREMERTON	2	Awaiting Cleanup	8/16/2011	Leaking Underground Storage Tanks
Kitsap	26	28366276	5815	Templeton Charleston Beach	BREMERTON	3	Cleanup Started	8/17/2010	Leaking Underground Storage Tanks
Kitsap	26	83695458	6737	UNOCAL STATION 0606	BREMERTON	3	Cleanup Started	1/3/2008	Leaking Underground Storage Tanks
Kitsap	26	175	130	US NAVY PSNS	BREMERTON	0	Cleanup Started	2/22/1995	Marine Services
Kitsap	26	176	108	US NAVY PSNS OUA	BREMERTON	0	Construction Complete- Performance Monitoring	2/22/1995	Marine Services
Kitsap	26	177	524	US NAVY PSNS OUB	BREMERTON	0	Cleanup Started	2/22/1995	Marine Services
Kitsap	26	179	150	US NAVY PSNS OUB IA106	BREMERTON	0	Cleanup Complete- Active O&M/Monitoring	2/22/1995	Marine Services

County	Leg Dist	FSID	CSID	Cleanup Site Name	City	Rank	Site Status	Date Added to HSL	Site Description / Source of Contamination / Category
Kitsap	26	178	109	US NAVY PSNS OUC	BREMERTON	0	Construction Complete- Performance Monitoring	3/15/1992	Landfills and Hazardous Waste Facilities
Kitsap	26	2635	5170	Veterans Home	RETSIL	5	Cleanup Started	8/28/2001	Leaking Underground Storage Tanks
Kitsap	26	95937982	581	VIP LANDFILL	BREMERTON	3	Cleanup Started	12/6/2002	Landfills and Hazardous Waste Facilities
Kitsap	26	25425751	2442	VOCKRODT DUMP	BREMERTON	4	Cleanup Started	8/8/2002	Landfills and Hazardous Waste Facilities
Kitsap	26	183	585	WA ECY Manchester Lab	PORT ORCHARD	0	Cleanup Started	2/22/1995	Landfills and Hazardous Waste Facilities
Kitsap	26	2628	795	WOLF PROPERTY	PORT ORCHARD	4	Awaiting Cleanup	8/22/1995	Leaking Underground Storage Tanks
Kitsap	26	12465742	3226	ZINK DUMP	PORT ORCHARD	5	Awaiting Cleanup	8/4/2004	Landfills and Hazardous Waste Facilities
Kitsap	35	64624549	10018	Ace Paving	BREMERTON	5	Cleanup Started	5/7/2015	Leaking Underground Storage Tanks
Kitsap	35	2646	923	AIRPORT AUTO WRECKING I	PORT ORCHARD	2	Awaiting Cleanup	1/15/2001	Salvage Yards
Kitsap	35	34492328	1787	AIRPORT AUTO WRECKING II	PORT ORCHARD	1	Awaiting Cleanup	1/24/2003	Salvage Yards
Kitsap	35	88987891	3241	Auto Center Boulevard	BREMERTON	5	Cleanup Started	8/5/2014	Other
Kitsap	35	2652	289	BREMERTON SCHOOL DIST HADDON	BREMERTON	5	Awaiting Cleanup	8/6/2003	Landfills and Hazardous Waste Facilities
Kitsap	35	72279499	10274	BREMERTON YACHT CLUB	BREMERTON	5	Cleanup Started	2/11/2014	Leaking Underground Storage Tanks
Kitsap	35	13984	1956	DENO PROPERTY	BREMERTON	1	Awaiting Cleanup	8/28/2001	Salvage Yards
Kitsap	35	62752314	900	Gorst Creek Landfill	PORT ORCHARD	1	Awaiting Cleanup	1/15/2002	Landfills and Hazardous Waste Facilities
Kitsap	35	42271459	6046	GORST GAS MART	BREMERTON	3	Cleanup Started	7/16/2008	Leaking Underground Storage Tanks
Kitsap	35	59537676	11975	Gradens Camp Union Grocery	SEABECK	3	Cleanup Started	2/1/2013	Leaking Underground Storage Tanks
Kitsap	35	43665575	2332	HOLLY DUMP	BREMERTON	5	Awaiting Cleanup	2/15/2007	Landfills and Hazardous Waste Facilities
Kitsap	35	67245984	1712	HOUGHTON PROPERTY	PORT ORCHARD	1	Awaiting Cleanup	11/14/2001	Vehicle & Equipment Maintenance
Kitsap	35	18708	11446	Kitsap Rifle & Revolver Club	BREMERTON	2	Awaiting Cleanup	1/8/2013	Military Facilities; Munitions Related
Kitsap	35	2638	858	LAMBERTS RADIATOR SHOP	BREMERTON	1	Awaiting Cleanup	8/22/1995	Vehicle & Equipment Maintenance
Kitsap	35	54615645	9647	MCCORMICK LAND CO	PORT ORCHARD	3	Cleanup Started	2/10/2014	Leaking Underground Storage Tanks
Kitsap	35	2641	286	Old Bremerton Gasworks Sesko	BREMERTON	1	Cleanup Started	8/22/1995	Manufactured Gas

County	Leg Dist	FSID	CSID	Cleanup Site Name	City	Rank	Site Status	Date Added to HSL	Site Description / Source of Contamination / Category
Kitsap	35	79649975	4217	Olympic View Sanitary Landfill	PORT ORCHARD	1	Cleanup Started	3/9/1993	Landfills and Hazardous Waste Facilities
Kitsap	35	2788449	1377	PAC NW ENERGY BREMERTON	BREMERTON	3	Cleanup Started	2/4/2011	Bulk Fuel Storage and Handling
Kitsap	35	3122819	2246	PEDERSON OIL	BREMERTON	4	Cleanup Started	2/29/2000	Bulk Fuel Storage and Handling
Kitsap	35	44784977	3143	SKIRVING DUMP	BREMERTON	2	Awaiting Cleanup	5/24/2004	Landfills and Hazardous Waste Facilities
Kitsap	35	2603	694	US NAVY CAMP WESLEY HARRIS	BREMERTON	2	Awaiting Cleanup	1/15/2003	Military Facilities; Munitions Related
Kitsap	35	172	129	US NAVY JACKSON PARK	BREMERTON	0	Cleanup Started	2/22/1995	Military Facilities; Landfills, munitions, petroleum storage, and Hazardous Waste Facilities
Kitsap	35	174	564	US NAVY JACKSON PARK OU 1	BREMERTON	0	Cleanup Started	2/22/1995	Military Facilities; Landfills, munitions, petroleum storage, and Hazardous Waste Facilities
Kitsap	35	173	563	US NAVY JACKSON PARK OU 2	BREMERTON	0	Cleanup Started	2/22/1995	Military Facilities; Landfills, munitions, petroleum storage, and Hazardous Waste Facilities
Kitsap	35	77422856	1013	US NAVY JACKSON PARK OU 3	BREMERTON	0	Cleanup Started	9/1/2000	Military Facilities; Landfills, munitions, petroleum storage, and Hazardous Waste Facilities
Kitsap	35	160	615	US NAVY SUBASE	SILVERDALE	0	Cleanup Started	8/23/1993	Military Facilities; Munitions Related
Kitsap	35	162	616	US NAVY SUBASE OU2	SILVERDALE	0	Construction Complete- Performance Monitoring	2/22/1995	Military Facilities; Munitions Related
Kitsap	35	163	531	US NAVY SUBASE OU3	SILVERDALE	0	Cleanup Complete- Active O&M/Monitoring	2/22/1995	Metal Works
Kitsap	35	167	533	US NAVY SUBASE OU7	SILVERDALE	0	Construction Complete- Performance Monitoring	8/22/1995	Pesticide Handling
Kitsap	35	32577956	4614	VICTORY STATION LANDFILL	PORT ORCHARD	4	Awaiting Cleanup	2/29/2000	Landfills and Hazardous Waste Facilities
Kitsap	35	52429541	11721	Washington Cedar & Supply Co	PORT ORCHARD	3	Cleanup Started	7/30/2014	Leaking Underground Storage Tanks
Kittitas	13	387	4459	115 MINI MART	KITTITAS	3	Awaiting Cleanup	2/20/1996	Leaking Underground Storage Tanks
Kittitas	13	7678948	5444	B & G Service	CLE ELUM	3	Cleanup Started	1/20/2012	Leaking Underground Storage Tanks

County	Leg Dist	FSID	CSID	Cleanup Site Name	City	Rank	Site Status	Date Added to HSL	Site Description / Source of Contamination / Category
Kittitas	13	386	4901	Big B Mini Mart	ELLENSBURG	3	Cleanup Started	8/27/1991	Leaking Underground Storage Tanks
Kittitas	13	388	4902	Bingo Fuel Stop	THORP	2	Cleanup Complete- Active O&M/Monitoring	8/27/1991	Leaking Underground Storage Tanks
Kittitas	13	64886528	6452	CB GENERAL STORE & SERVICES	EASTON	5	Cleanup Started	8/8/2005	Leaking Underground Storage Tanks
Kittitas	13	390	4762	Cle Elum City	CLE ELUM	3	Awaiting Cleanup	6/29/1996	Leaking Underground Storage Tanks
Kittitas	13	21589197	2609	CWU Jongeward Services Building	ELLENSBURG	2	Cleanup Started	8/7/2012	Leaking Underground Storage Tanks
Kittitas	13	398	7016	Devere Bulk Plant	CLE ELUM	5	Cleanup Started	5/21/1996	Bulk Fuel Storage and Handling, Leaking Underground Storage Tanks
Kittitas	13	8473478	3291	Faltus & Thomas Properties	ELLENSBURG	5	Awaiting Cleanup	2/5/2004	Dry Cleaners
Kittitas	13	394	7015	Flying J Truck Stop Broadway	ELLENSBURG	4	Cleanup Started	2/20/1996	Leaking Underground Storage Tanks
Kittitas	13	3892	5208	Kens Auto Wash II	ELLENSBURG	2	Cleanup Started	11/12/1996	Leaking Underground Storage Tanks
Kittitas	13	382	4061	RYEGRASS LANDFILL	ELLENSBURG	4	Cleanup Started	7/16/1998	Landfills and Hazardous Waste Facilities
Kittitas	13	92387155	6866	Simpsons Texaco	CLE ELUM	5	Cleanup Started	8/14/2003	Leaking Underground Storage Tanks
Kittitas	13	12832256	4257	Smith Kem Ellensburg Inc	ELLENSBURG	3	Awaiting Cleanup	8/14/2008	Bulk Fuel Storage and Handling, Pesticide Handling
Kittitas	13	77133953	6651	SPORTLAND MINI MART	CLE ELUM	3	Cleanup Started	1/20/2012	Leaking Underground Storage Tanks
Kittitas	13	47245321	7088	Ward Rugh Inc	ELLENSBURG	2	Cleanup Started	1/20/2012	Leaking Underground Storage Tanks
Klickitat	14	1625461	230	BNSF Track Switching Facility	WISHRAM	3	Cleanup Started	8/3/2007	Bulk Fuel Storage and Handling, Heating Oil Tank
Klickitat	14	81593498	6704	COLUMBUS SQUARE	GOLDENDALE	5	Awaiting Cleanup	2/2/2009	Leaking Underground Storage Tanks
Klickitat	14	25272858	5766	Goldendale Glass	GOLDENDALE	5	Awaiting Cleanup	8/3/2007	Leaking Underground Storage Tanks
Klickitat	14	28537434	5817	HUNSAKER OIL COMPANY INC BINGEN	BINGEN	5	Cleanup Started	8/14/2003	Leaking Underground Storage Tanks
Klickitat	14	14585311	5570	JD Hattenhauer Distributing	GOLDENDALE	5	Awaiting Cleanup	2/20/2008	Leaking Underground Storage Tanks
Klickitat	14	35691825	3497	Klickitat County Road Dept	GOLDENDALE	3	Cleanup Started	2/3/2005	Vehicle & Equipment Maintenance
Klickitat	14	32313865	4200	KLICKITAT VALLEY SAWMILLS	KLICKITAT	2	Cleanup Started	4/15/1998	Wood Products Manufacturing
Klickitat	14	5307756	7632	LAYMAN PROPERTY	GOLDENDALE	3	Cleanup Started	8/13/2013	Leaking Underground Storage Tanks
Klickitat	14	94186268	3658	Recycled Aluminum Metals Co	Dallesport	2	Cleanup Started	8/9/2006	Smelters & Foundries
Klickitat	14	403	4905	Town Pump Gas Station	WHITE SALMON	1	Cleanup Started	8/27/1991	Bulk Fuel Storage and Handling, Leaking Underground Storage Tanks
Klickitat	14	61834259	6383	Unocal Bulk Plant 0046	BINGEN	3	Cleanup Started	2/20/2008	Bulk Fuel Storage and Handling, Leaking Underground Storage Tanks

County	Leg Dist	FSID	CSID	Cleanup Site Name	City	Rank	Site Status	Date Added to HSL	Site Description / Source of Contamination / Category
Lewis	19	5706820	203	TIM BOWERS PROPERTY	WINLOCK	5	Awaiting Cleanup	7/26/2004	Vehicle & Equipment Maintenance
Lewis	20	9756779	2440	119 MAW RD	TOLEDO	5	Awaiting Cleanup	10/21/2008	Landfills and Hazardous Waste Facilities
Lewis	20	5879082	4017	901 S MAIN ST VADER	VADER	4	Awaiting Cleanup	8/4/2008	Landfills and Hazardous Waste Facilities
Lewis	20	208	134	AMERICAN CROSSARM & CONDUIT	CHEHALIS	0	Cleanup Complete- Active O&M/Monitoring	2/22/1995	Wood Treatment
Lewis	20	97679498	11287	ARCO 05923 MASAD NICOLA	CHEHALIS	5	Cleanup Started	12/26/2006	Leaking Underground Storage Tanks
Lewis	20	1154	2657	CENTRALIA LANDFILL	CENTRALIA	0	Cleanup Complete- Active O&M/Monitoring	8/27/1991	Landfills and Hazardous Waste Facilities
Lewis	20	1165	2658	CHEHALIS AIRPORT	CHEHALIS	5	Cleanup Started	11/15/2007	Leaking Underground Storage Tanks
Lewis	20	17551864	5621	CHEVRON 96942	CENTRALIA	3	Cleanup Started	7/27/2007	Leaking Underground Storage Tanks
Lewis	20	1166	7025	COWLITZ FOOD & FUEL	TOLEDO	2	Cleanup Started	9/7/1993	Leaking Underground Storage Tanks
Lewis	20	1177	4997	CUMMINGS OIL	CENTRALIA	1	Awaiting Cleanup	2/22/2001	Leaking Underground Storage Tanks
Lewis	20	1171	3045	EXTINE PETROLEUM	ONALASKA	5	Awaiting Cleanup	8/21/2001	Bulk Fuel Storage and Handling
Lewis	20	1161	2882	GRANGE SUPPLY CHEHALIS CENEX	CHEHALIS	1	Cleanup Started	9/7/1993	Leaking Underground Storage Tanks
Lewis	20	7504507	465	GRASSERS AUTO WRECKING	CENTRALIA	5	Awaiting Cleanup	2/11/2010	Salvage Yards
Lewis	20	17473	2001	HAMILTON LABREE RD PCE	CHEHALIS	0	Tracked by EPA	7/23/1998	Other
Lewis	20	1180	4999	JOHN H HARLAND CO	CENTRALIA	5	Cleanup Started	7/22/2003	Leaking Underground Storage Tanks
Lewis	20	1172	2659	KMART 7331	CHEHALIS	5	Awaiting Cleanup	6/22/2006	Vehicle & Equipment Maintenance
Lewis	20	1307167	4120	LOGSTACKERS UNLIMITED INC	TOLEDO	4	Awaiting Cleanup	2/11/2004	Agricultural & Forestry Operations
Lewis	20	1164	2410	MALARZ FARM	WINLOCK	4	Awaiting Cleanup	8/21/2001	Landfills and Hazardous Waste Facilities
Lewis	20	67518592	6502	MAYFIELD 76	SILVER CREEK	5	Cleanup Started	7/27/2007	Leaking Underground Storage Tanks
Lewis	20	9207593	1780	NOW TRUCK STOP	CHEHALIS	5	Awaiting Cleanup	2/6/2006	Leaking Underground Storage Tanks
Lewis	20	8202906	4133	OLD GAS STATION MINERAL WA	MINERAL	3	Awaiting Cleanup	2/8/2005	Leaking Underground Storage Tanks
Lewis	20	8697809	3094	OLD MINING SITE	TOLEDO	5	Awaiting Cleanup	6/29/2006	Mining & Drilling
Lewis	20	8736	1951	PACIFIC NORTH EQUIPMENT	CHEHALIS	5	Awaiting Cleanup	1/23/2003	Vehicle & Equipment Maintenance
Lewis	20	1156	2686	PACKWOOD LUMBER COMPANY	PACKWOOD	4	Awaiting Cleanup	8/27/1991	Wood Treatment
Lewis	20	1168	2535	REA CONSTRUCTION	RANDLE	5	Awaiting Cleanup	8/21/2001	Vehicle & Equipment Maintenance

County	Leg Dist	FSID	CSID	Cleanup Site Name	City	Rank	Site Status	Date Added to HSL	Site Description / Source of Contamination / Category
Lewis	20	1169	2293	TRAILER VILLAGE	CENTRALIA	2	Cleanup Complete- Active O&M/Monitoring	2/25/1992	Dry Cleaners
Lewis	20	1160	2313	UTILITY TRANSFORMER SERVICE	PE ELL	3	Awaiting Cleanup	3/12/1991	Manufactured Gas; Power Generation
Lewis	20	608504	334	WEYERHAEUSER CENTRALIA PROPERTY	CENTRALIA	2	Awaiting Cleanup	1/16/2004	Salvage Yards
Lincoln	13	4345215	3991	Crop Production Services Davenport	DAVENPORT	3	Cleanup Started	2/6/2008	Pesticide Handling
Lincoln	13	61231494	4745	Crop Production Services Inc Almira	ALMIRA	5	Cleanup Started	8/17/2004	Pesticide Handling
Lincoln	13	72286338	555	FUDS FAIRCHILD ATLAS S8	DAVENPORT	5	Cleanup Started	12/1/2003	Vehicle & Equipment Maintenance
Lincoln	13	622	1267	PUREGRO WILBUR	WILBUR	5	Awaiting Cleanup	8/27/1991	Agricultural & Forestry Operations
Lincoln	13	8112045	5451	Reardan Gas Station	REARDAN	4	Awaiting Cleanup	2/6/2008	Leaking Underground Storage Tanks
Lincoln	13	7096	1949	South Wilbur Petroleum Site	WILBUR	1	Construction Complete- Performance Monitoring	8/17/1999	Leaking Underground Storage Tanks, Vehicle & Equipment Maintenance
Lincoln	13	625	1208	VAUGHN DISTRIBUTING	WILBUR	5	Awaiting Cleanup	8/4/2008	Leaking Underground Storage Tanks
Lincoln	13	32966245	4803	WESTERN FARM SERVICE INC REARDAN RR	REARDAN	3	Cleanup Started	2/6/2008	Pesticide Handling
Mason	35	85445218	10818	BEN'S DELI MART	ALLYN	2	Cleanup Started	5/27/2014	Leaking Underground Storage Tanks
Mason	35	23694851	8382	BURLINGTON NORTHERN RR	SHELTON	1	Awaiting Cleanup	6/11/2013	Leaking Underground Storage Tanks
Mason	35	58776612	9818	DAYTON GROCERY	SHELTON	2	Awaiting Cleanup	3/11/2014	Leaking Underground Storage Tanks
Mason	35	56848587	6309	FAIR HARBOR MARINE & RESORT	GRAPEVIEW	2	Awaiting Cleanup	4/1/2014	NULL
Mason	35	1185	2537	GOOSE LAKE	SHELTON	2	Cleanup Started	2/9/1998	Wood Treatment
Mason	35	92248581	6861	GRAPEVIEW COUNTRY STORE	GRAPEVIEW	3	Cleanup Started	8/13/2007	Leaking Underground Storage Tanks
Mason	35	189457	2914	GREEN DIAMOND RESOURCE CO SHELTON GUN &	SHELTON	1	Awaiting Cleanup	8/8/2013	Military Facilities; Munitions Related
Mason	35	9111935	4312	HIGHWAY 3 AUTO WRECKING	SHELTON	1	Awaiting Cleanup	1/3/2014	Salvage Yards
Mason	35	37514682	5976	HOOD CANAL MARINA CORP	UNION	2	Awaiting Cleanup	4/3/2015	Leaking Underground Storage Tanks
Mason	35	7638537	589	MASON COUNTY SALVAGE YARD	SHELTON	3	Awaiting Cleanup	2/26/2008	Salvage Yards
Mason	35	29739935	8633	MATLOCK GENERAL STORE	MATLOCK	2	Cleanup Started	6/10/2013	Leaking Underground Storage Tanks

County	Leg Dist	FSID	CSID	Cleanup Site Name	City	Rank	Site Status	Date Added to HSL	Site Description / Source of Contamination / Category
Mason	35	7407509	5434	RK CUSTOM	SHELTON	1	Cleanup Started	9/25/2014	Leaking Underground Storage Tanks, Spills
Mason	35	1186	2295	SHELTON C STREET LANDFILL	SHELTON	3	Awaiting Cleanup	6/6/2014	Landfills and Hazardous Waste Facilities
Mason	35	65663568	4679	SHELTON LAUNDRY & CLEANERS	SHELTON	2	Cleanup Started	12/31/2005	Dry Cleaners
Mason	35	1187	2411	SHELTON PORT OF ALL STAR AERO	SHELTON	4	Cleanup Started	3/12/1991	Metal Works
Mason	35	4867529	1581	SHELTON YACHT CLUB	SHELTON	1	Awaiting Cleanup	6/10/2013	Marine Services
Mason	35	1190	2660	SPIKES HYDRAULIC	SHELTON	3	Awaiting Cleanup	8/22/1995	Vehicle & Equipment Maintenance
Mason	35	64531846	10015	STAN'S AUTOMOTIVE/ALLYN TEXACO	ALLYN	2	Cleanup Started	4/3/2015	Leaking Underground Storage Tanks
Mason	35	63189543	9952	Texaco Service Station aka BOB'S AUTO REPAIR & TOWING	HOODSPORT	3	Cleanup Started	11/24/2014	Leaking Underground Storage Tanks
Okanogan	7	7414013	2168	Alice Mine	NIGHTHAWK	2	Awaiting Cleanup	2/2/2009	Mining & Drilling
Okanogan	7	3523589	839	Black Bear Mine	LOOMIS	4	Awaiting Cleanup	8/12/2009	Mining & Drilling
Okanogan	7	436	4913	Coca Cola Distribution Co	OMAK	2	Cleanup Started	3/8/1994	Leaking Underground Storage Tanks
Okanogan	7	54988827	6272	Conconully General Store	CONCONULLY	5	Cleanup Started	2/2/2006	Leaking Underground Storage Tanks
Okanogan	7	622966	771	Copper World Extension Mine	LOOMIS	3	Awaiting Cleanup	2/2/2009	Mining & Drilling
Okanogan	7	54563171	6258	DALES TEXACO OROVILLE	OROVILLE	3	Cleanup Started	9/27/2006	Leaking Underground Storage Tanks
Okanogan	7	5284346	2181	Four Metals Mine	NIGHTHAWK	3	Awaiting Cleanup	2/2/2009	Mining & Drilling
Okanogan	7	7444531	1972	Golden Zone Mine	NIGHTHAWK	4	Awaiting Cleanup	3/12/2012	Mining & Drilling
Okanogan	7	1804	11805	Kenneth Sasse Property	Tonasket	1	Awaiting Cleanup	9/11/2012	Metal Works
Okanogan	7	67329718	1670	Montanye Property	TONASKET	4	Awaiting Cleanup	1/24/2003	Agricultural & Forestry Operations
Okanogan	7	21391393	5684	Omak Gull 611	OMAK	2	Cleanup Started	8/28/2001	Leaking Underground Storage Tanks
Okanogan	7	9161567	1481	Pilot Hill Mine	CHESAW	2	Awaiting Cleanup	2/28/2012	Mining & Drilling
Okanogan	7	423	7017	Quick Mart / Eisen Chevron	OROVILLE	2	Cleanup Started	8/27/1991	Leaking Underground Storage Tanks
Okanogan	7	7470699	2390	Richard Reed Property	OROVILLE	5	Awaiting Cleanup	6/24/2003	Vehicle & Equipment Maintenance
Okanogan	7	3405693	488	Ruby Mine	NIGHTHAWK	2	Awaiting Cleanup	2/2/2009	Mining & Drilling
Okanogan	7	5672082	405	Sheridan Mine	WAUCONDA	4	Awaiting Cleanup	1/10/2012	Mining & Drilling
Okanogan	7	101	3033	Silver Mountain Mine	LOOMIS	0	Tracked by EPA	2/22/1995	Mining & Drilling
Okanogan	7	2210257	4171	Spokane Mine	OROVILLE	4	Awaiting Cleanup	1/30/2012	Mining & Drilling
Okanogan	7	420	3661	Tonasket Post & Rail	TONASKET	5	Awaiting Cleanup	8/28/1990	Wood Treatment
Okanogan	7	1856824	2154	Triune Mine	OROVILLE	1	Awaiting Cleanup	11/4/2010	Mining & Drilling

County	Leg Dist	FSID	CSID	Cleanup Site Name	City	Rank	Site Status	Date Added to HSL	Site Description / Source of Contamination / Category
Okanogan	7	416	3395	US DOI BLM Kaaba Texas Mine	NIGHTHAWK	1	Construction Complete- Performance Monitoring	8/27/1991	Mining & Drilling
Okanogan	12	412	4720	Alder Mill	TWISP	1	Cleanup Started	3/9/1993	Mining & Drilling
Okanogan	12	1163525	2092	Antimony Queen Mine	CARLTON	1	Awaiting Cleanup	11/4/2010	Mining & Drilling
Okanogan	12	421	3751	Brett Pit	COULEE DAM	2	Awaiting Cleanup	8/28/1990	Landfills and Hazardous Waste Facilities
Okanogan	12	4244872	3986	Brook Mine	OMAK	2	Awaiting Cleanup	7/30/2008	Mining & Drilling
Okanogan	12	22348824	5700	Chief Joseph Dam	BRIDGEPORT	5	Cleanup Started	2/7/2011	Leaking Underground Storage Tanks
Okanogan	12	8506296	3004	Kings Pacific Pride	TWISP	3	Awaiting Cleanup	7/30/2004	Bulk Fuel Storage and Handling
Okanogan	12	7873712	1096	Leonard Judd Property	OKANOGAN	5	Awaiting Cleanup	7/19/2004	Spills
Okanogan	12	439	4914	Lloyd Logging Equipment Yard	TWISP	5	Cleanup Started	3/8/1994	Leaking Underground Storage Tanks
Okanogan	12	440	4357	Lloyds Logging Exc Soil	TWISP	5	Awaiting Cleanup	8/20/1996	Landfills and Hazardous Waste Facilities
Okanogan	12	426	4356	Minnie Mine	CARLTON	2	Cleanup Started	3/12/1991	Mining & Drilling
Okanogan	12	422	4354	MOLSON DUMP	MOLSON	5	Awaiting Cleanup	3/12/1991	Landfills and Hazardous Waste Facilities
Okanogan	12	55648558	4473	Red Shirt Mill	TWISP	1	Cleanup Started	8/28/2001	Mining & Drilling
Okanogan	12	5409	11392	Taplett Farms	Omak	4	Awaiting Cleanup	11/4/2010	Agricultural & Forestry Operations
Okanogan	12	8523225	3345	Virginia Houser Property	OKANOGAN	5	Awaiting Cleanup	11/14/2003	Salvage Yards
Pacific	19	6735391	5416	Andys Salmon Charters	ILWACO	4	Awaiting Cleanup	1/23/2008	Leaking Underground Storage Tanks
Pacific	19	55696789	9713	BAY CENTER MARKET	BAY CENTER	2	Cleanup Started	7/24/2014	Leaking Underground Storage Tanks
Pacific	19	2258757	7468	BP LONG BEACH	LONG BEACH	1	Awaiting Cleanup	12/9/2013	Leaking Underground Storage Tanks
Pacific	19	98889828	11337	CHINOOK COUNTRY STORE	CHINOOK	3	Awaiting Cleanup	11/25/2013	Leaking Underground Storage Tanks
Pacific	19	54475573	9642	GUELFI'S WEST	OCEAN PARK	2	Awaiting Cleanup	7/24/2014	Leaking Underground Storage Tanks
Pacific	19	36791325	5962	ILWACO PORT LYLES CANNERY	ILWACO	5	Cleanup Started	2/9/2007	Leaking Underground Storage Tanks
Pacific	19	6728892	4644	LAIRD PROPERTY	RAYMOND	5	Awaiting Cleanup	2/4/2010	Landfills and Hazardous Waste Facilities
Pacific	19	9612322	366	LITSCHKE PROPERTY	CHINOOK	1	Awaiting Cleanup	3/18/2014	Spills
Pacific	19	42525187	9132	NORTH RIVER SCH DIST BROOKLYN	COSMOPOLIS	5	Awaiting Cleanup	7/16/2014	Leaking Underground Storage Tanks
Pacific	19	3063964	5306	OYSTERVILLE STORE	OYSTERVILLE	4	Cleanup Started	8/5/2008	Leaking Underground Storage Tanks
Pacific	19	23857362	8396	PACIFIC CO PUBLIC WORKS - RAYMOND CO SHOP	RAYMOND	2	Awaiting Cleanup	3/31/2015	Landfills and Hazardous Waste Facilities

County	Leg Dist	FSID	CSID	Cleanup Site Name	City	Rank	Site Status	Date Added to HSL	Site Description / Source of Contamination / Category
Pacific	19	86863297	10881	PACIFIC COUNTY PUD 2 ILWACO	ILWACO	3	Cleanup Started	4/1/2013	Leaking Underground Storage Tanks
Pacific	19	1197	2661	PART TIME AUTO WRECKING	ILWACO	4	Awaiting Cleanup	1/29/2003	Salvage Yards
Pacific	19	81213911	10592	PENINSULA SANITATION SERVICE INC	LONG BEACH	3	Cleanup Started	2/10/2015	Leaking Underground Storage Tanks
Pacific	19	31518862	2947	TETZ OIL SOUTH BEND	SOUTH BEND	5	Awaiting Cleanup	8/7/1998	Bulk Fuel Storage and Handling
Pacific	19	84721374	3619	TOSCO BULK PLANT 0296	ILWACO	5	Cleanup Started	2/12/2007	Bulk Fuel Storage and Handling
Pacific	19	25108	3083	TURNER & SON INC	RAYMOND	3	Cleanup Started	8/18/2000	Bulk Fuel Storage and Handling
Pacific	19	97796553	3155	WA DOT Parcel 4 02221	SOUTH BEND	5	Awaiting Cleanup	8/7/1998	Bulk Fuel Storage and Handling
Pacific	19	78567384	3442	WA DOT Parcel 4 02258	RAYMOND	5	Awaiting Cleanup	8/4/1998	Bulk Fuel Storage and Handling
Pacific	19	6559735	7708	WA STATE DEPT OF FISHERIES	SOUTH BEND	3	Awaiting Cleanup	11/25/2013	Leaking Underground Storage Tanks
Pend Oreille	7	626	4955	CUSICK SCHOOL DISTRICT	CUSICK	3	Cleanup Started	8/27/1991	Leaking Underground Storage Tanks
Pend Oreille	7	76475815	6642	USK GENERAL STORE	USK	4	Construction Complete- Performance Monitoring	2/17/2010	Leaking Underground Storage Tanks
Pierce	2	15676562	2399	7614 340TH ST E DRUG LAB	EATONVILLE	2	Cleanup Started	2/26/2002	Landfills and Hazardous Waste Facilities
Pierce	2	36651329	4271	ASSOCIATED PETROLEUM PRO EATONVILLE	EATONVILLE	2	Cleanup Started	1/4/2001	Bulk Fuel Storage and Handling
Pierce	2	26218937	3607	ELBE MALL	ELBE	5	Awaiting Cleanup	7/26/2000	Bulk Fuel Storage and Handling
Pierce	2	20314	11444	Hamilton Centerpoint	Eatonville	2	Awaiting Cleanup	8/1/2013	Leaking Underground Storage Tanks
Pierce	2	1272	3649	HIDDEN VALLEY LANDFILL THUN FLD	PUYALLUP	0	Construction Complete- Performance Monitoring	9/10/1990	Landfills and Hazardous Waste Facilities
Pierce	2	1314	4338	LEWIS AUTO WRECKING	PUYALLUP	1	Awaiting Cleanup	2/21/1995	Salvage Yards
Pierce	2	6929	180	PHILLIPS RESIDENTIAL PROPERTY GRAHAM LEAD MELTING	GRAHAM	1	Awaiting Cleanup	10/24/2011	Smelters & Foundries
Pierce	2	6532302	3359	PIONEER VALLEY ELEMENTARY SCHOOL	SPANAWAY	5	Awaiting Cleanup	2/2/2006	Leaking Underground Storage Tanks
Pierce	2	1275	4595	PUGET POWER ELECTRON POWER	ORTING	2	Awaiting Cleanup	8/27/1991	Manufactured Gas; Power Generation
Pierce	25	95563821	528	8124 VALLEY AVENUE EAST	PUYALLUP	2	Awaiting Cleanup	1/21/1998	Leaking Underground Storage Tanks

County	Leg Dist	FSID	CSID	Cleanup Site Name	City	Rank	Site Status	Date Added to HSL	Site Description / Source of Contamination / Category
Pierce	25	34147781	8784	BOB'S TEXACO	TACOMA	2	Awaiting Cleanup	8/16/2011	Leaking Underground Storage Tanks
Pierce	25	44993787	3485	CHOI PROPERTY	PUYALLUP	3	Awaiting Cleanup	1/21/1998	Smelters & Foundries
Pierce	25	1315	3654	ERS Trucking Tacoma	TACOMA	2	Cleanup Started	2/21/1995	Vehicle & Equipment Maintenance
Pierce	25	53271341	6234	EZ MINI MART	PUYALLUP	3	Cleanup Started	2/26/2002	Leaking Underground Storage Tanks
Pierce	25	1342017	3420	GLASSMAN PROPERTY	PUYALLUP	1	Cleanup Started	7/26/2004	Landfills and Hazardous Waste Facilities
Pierce	25	2220894	4001	JOHNSONS JEWELRY & GIFTS	PUYALLUP	5	Awaiting Cleanup	7/1/2005	Leaking Underground Storage Tanks
Pierce	25	1281	3826	OCCIDENTAL CHEMICAL DAUPHIN	TACOMA	3	Awaiting Cleanup	8/2/1999	Landfills and Hazardous Waste Facilities
Pierce	25	1313	5008	PSE Puyallup SVC	PUYALLUP	2	Cleanup Started	8/22/1995	Leaking Underground Storage Tanks
Pierce	25	29954513	2444	RIVER ROAD LANDSCAPING	PUYALLUP	1	Awaiting Cleanup	12/2/1997	Agricultural & Forestry Operations
Pierce	25	8942055	4502	STOHL PROPERTY	PUYALLUP	1	Cleanup Started	7/26/2004	Landfills and Hazardous Waste Facilities
Pierce	25	75634755	10414	U-HAUL FACILITY 702-56	TACOMA	3	Cleanup Started	2/8/2012	Leaking Underground Storage Tanks
Pierce	25	28881	3194	UNION PACIFIC RR FIFE	FIFE	5	Cleanup Started	2/17/1998	Bulk Fuel Storage and Handling
Pierce	25	42252532	4705	Veneer Chip Transport	TACOMA	4	Awaiting Cleanup	7/26/2000	Vehicle & Equipment Maintenance
Pierce	26	14374627	8034	Arletta Foods	GIG HARBOR	2	Awaiting Cleanup	8/16/2011	Leaking Underground Storage Tanks
Pierce	26	1308	5006	CONANS FUEL SERVICE	GIG HARBOR	4	Cleanup Started	8/20/1996	Leaking Underground Storage Tanks
Pierce	26	5074108	1628	FARLEY PROPERTY	GIG HARBOR	4	Awaiting Cleanup	2/7/2008	Leaking Underground Storage Tanks
Pierce	26	1342	5016	GIG HARBOR SERVICE INC	GIG HARBOR	1	Cleanup Started	3/9/1993	Leaking Underground Storage Tanks
Pierce	26	2566095	3115	GIG HARBOR SPORTSMAN CLUB	GIG HARBOR	1	Cleanup Started	12/9/2009	Military Facilities; Munitions Related
Pierce	26	11876	1952	GIG HARBOR TRANSMISSION	GIG HARBOR	3	Awaiting Cleanup	2/9/2011	Vehicle & Equipment Maintenance
Pierce	26	4556251	2592	HOGHAUG BETTER LATE THAN NEVER HAULING	GIG HARBOR	2	Awaiting Cleanup	2/12/2007	Salvage Yards
Pierce	26	6638789	4434	HORSESHOE LAKE WRECKING YARD	GIG HARBOR	1	Awaiting Cleanup	1/10/2005	Salvage Yards
Pierce	26	84811951	6761	LONGBRANCH MERCANTILE	LONGBRANCH	2	Cleanup Started	12/31/2008	Leaking Underground Storage Tanks
Pierce	26	7005	11801	NICHOLS COMMUNITY CENTER	FOX ISLAND	5	Awaiting Cleanup	1/22/2013	Spills
Pierce	26	20826	11741	Nikolich Property	GIG HARBOR	1	Awaiting Cleanup	9/18/2012	Marine Services
Pierce	26	2772567	2095	PENINSULA LIGHT TRANSFORMER RAY NASH DR	GIG HARBOR	3	Awaiting Cleanup	5/28/2008	Manufactured Gas; Power Generation
Pierce	26	49933911	9469	PURDY TEXACO AND GAS	GIG HARBOR	1	Cleanup Started	10/21/2013	Leaking Underground Storage Tanks
Pierce	26	1290	3651	PURDY TRANSFER STATION	GIG HARBOR	3	Cleanup Started	8/21/2001	Landfills and Hazardous Waste Facilities

County	Leg Dist	FSID	CSID	Cleanup Site Name	City	Rank	Site Status	Date Added to HSL	Site Description / Source of Contamination / Category
Pierce	26	41565617	3103	SPADONI BROS INC GIG HARBOR	GIG HARBOR	3	Cleanup Started	2/6/2009	Leaking Underground Storage Tanks
Pierce	27	1213	3671	1913 MARINE VIEW DR	TACOMA	2	Cleanup Started	3/12/1991	Landfills and Hazardous Waste Facilities
Pierce	27	30005	3801	1920 PORT OF TACOMA ROAD TACOMA	TACOMA	5	Cleanup Started	1/4/2001	Bulk Fuel Storage and Handling
Pierce	27	16358	1763	25TH & HOLGATE S TACOMA	TACOMA	3	Cleanup Started	7/16/1998	Leaking Underground Storage Tanks
Pierce	27	362821	3208	28th ST CITY OF TACOMA PROPERTY	TACOMA	5	Cleanup Started	12/9/2009	Leaking Underground Storage Tanks
Pierce	27	81194984	10591	7-10 GROCERY	TACOMA	2	Awaiting Cleanup	1/12/2012	Leaking Underground Storage Tanks
Pierce	27	1231	3673	Airo Services Inc	TACOMA	3	Cleanup Started	2/20/1996	Landfills and Hazardous Waste Facilities
Pierce	27	1277	3257	ALADDIN PLATING CO INC	TACOMA	2	Cleanup Started	8/22/1995	Metal Works
Pierce	27	1377	743	Alexander Avenue Petroleum Tank Facilities	TACOMA	3	Cleanup Started	12/31/1996	Bulk Fuel Storage and Handling
Pierce	27	7515	1280	ALGEO RESIDENTIAL PROPERTY	RUSTON	4	Awaiting Cleanup	2/9/2011	Spills
Pierce	27	66987611	2124	APM TERMINALS PACIFIC LTD	TACOMA	5	Awaiting Cleanup	1/24/2003	Vehicle & Equipment Maintenance
Pierce	27	1284	5004	ARCO 4230	TACOMA	2	Cleanup Started	2/25/1992	Leaking Underground Storage Tanks
Pierce	27	1220	3405	ARKEMA INC	TACOMA	1	Cleanup Started	9/10/1990	Chemical & Paint Manuf. & Distribution
Pierce	27	216	538	ASARCO OFFSHORE	TACOMA	0	Cleanup Started	2/22/1995	Smelters & Foundries
Pierce	27	215	712	ASARCO SMELTER	TACOMA	0	Cleanup Started	2/22/1995	Smelters & Foundries
Pierce	27	89267963	3657	Asarco Tacoma Smelter Site	NULL	0	Cleanup Started	8/31/2009	Smelters & Foundries
Pierce	27	1219	3635	ATOFINA CHEM 3009 TAYLOR WAY LOG YARD	TACOMA	2	Cleanup Started	9/10/1990	Smelters & Foundries
Pierce	27	97814788	6974	AUTO WAREHOUSING CO TACOMA	TACOMA	3	Awaiting Cleanup	2/6/2008	Leaking Underground Storage Tanks
Pierce	27	24623	2472	BNRR MCCARVER PROJECT	TACOMA	5	Construction Complete- Performance Monitoring	8/19/1997	Bulk Fuel Storage and Handling
Pierce	27	81267111	4323	BNRR TACOMA YARD PARCEL 2071260010	TACOMA	3	Cleanup Started	12/31/1998	Bulk Fuel Storage and Handling
Pierce	27	94957214	4081	BNRR TACOMA YARD PARCEL 2073230010	TACOMA	3	Awaiting Cleanup	10/16/1998	Bulk Fuel Storage and Handling
Pierce	27	3466912	458	BNRR TACOMA YARD PARCEL 4715023590	TACOMA	3	Awaiting Cleanup	2/2/1999	Bulk Fuel Storage and Handling

County	Leg Dist	FSID	CSID	Cleanup Site Name	City	Rank	Site Status	Date Added to HSL	Site Description / Source of Contamination / Category
Pierce	27	91663719	579	BNRR TACOMA YARD PARCEL 8950001720	TACOMA	5	Cleanup Started	2/16/1999	Bulk Fuel Storage and Handling
Pierce	27	1267	3554	BNRR TACOMA YARD PARCEL 8950001730	TACOMA	3	Cleanup Started	2/17/1998	Bulk Fuel Storage and Handling
Pierce	27	969	51	BNSF S HOOD ST RENTAL PROPERTY	TACOMA	4	Awaiting Cleanup	2/9/2011	Bulk Fuel Storage and Handling
Pierce	27	7981609	1634	BNSF TACOMA FUELING FACILITY	TACOMA	5	Awaiting Cleanup	8/10/2007	Bulk Fuel Storage and Handling
Pierce	27	6313940	2809	BOWMAN RESIDENTIAL PROPERTY	TACOMA	5	Awaiting Cleanup	2/11/2008	Leaking Underground Storage Tanks
Pierce	27	1794148	5266	BREAKWATER MARINA INC	TACOMA	5	Cleanup Started	7/27/2007	Leaking Underground Storage Tanks
Pierce	27	3427832	5318	Bruce Titus Chevrolet	TACOMA	5	Cleanup Started	1/29/2010	Leaking Underground Storage Tanks
Pierce	27	1233	3406	Burlington Environmental LLC Tacoma	TACOMA	2	Cleanup Started	2/18/1997	Landfills and Hazardous Waste Facilities
Pierce	27	1324	5011	CALHOUNS SERVICE STATION	TACOMA	2	Cleanup Started	8/25/1992	Leaking Underground Storage Tanks
Pierce	27	33468224	1126	CAMAS PROPERTY	TACOMA	2	Cleanup Started	1/14/2004	Bulk Fuel Storage and Handling
Pierce	27	1242	3254	CASCADE POLE MCF SITCUM	TACOMA	4	Cleanup Started	9/10/1990	Wood Treatment
Pierce	27	1206	2693	CASCADE TIMBER 3 POT	TACOMA	0	Cleanup Complete- Active O&M/Monitoring	1/6/1991	Agricultural & Forestry Operations, Smelters & Foundries
Pierce	27	1234	3762	Chevron Bulk Plant USA 1348	TACOMA	1	Cleanup Started	9/10/1990	Bulk Fuel Storage and Handling
Pierce	27	37982391	604	Clean Care Corp	TACOMA	3	Awaiting Cleanup	2/26/2002	Landfills and Hazardous Waste Facilities
Pierce	27	26693246	4267	Coast Engine & Equipment Corp	TACOMA	2	Cleanup Started	8/11/2010	Bulk Fuel Storage and Handling
Pierce	27	42	3032	COMMENCEMENT BAY NEARSHORE TIDEFLATS	TACOMA	0	Cleanup Started	1/31/1989	Landfills and Hazardous Waste Facilities, Marine Services
Pierce	27	5937369	5383	COMMERCIAL LORY UNIFORM RENT	TACOMA	3	Cleanup Started	8/21/2001	Dry Cleaners
Pierce	27	1235	3407	COSKI INDUSTRIAL DUMP	TACOMA	4	Awaiting Cleanup	8/27/1991	Landfills and Hazardous Waste Facilities
Pierce	27	3860548	3819	CROWS NEST MARINA	TACOMA	1	Awaiting Cleanup	8/16/2011	Marine Services
Pierce	27	1207	3048	D ST PETROLEUM	TACOMA	4	Construction Complete- Performance Monitoring	9/10/1990	Metal Works
Pierce	27	82621489	12490	EMERALD SERVICES INC ALEXANDER AVE	TACOMA	3	Cleanup Complete- Active O&M/Monitoring	11/18/2014	Landfills and Hazardous Waste Facilities

County	Leg Dist	FSID	CSID	Cleanup Site Name	City	Rank	Site Status	Date Added to HSL	Site Description / Source of Contamination / Category
Pierce	27	1227	3251	General Metals of Tacoma	TACOMA	1	Cleanup Started	9/10/1990	Salvage Yards
Pierce	27	1246	4330	Glenn Springs Holdings Inc	TACOMA	0	Cleanup Started	9/7/1993	Chemical & Paint Manuf. & Distribution
Pierce	27	44479366	6095	GP GYPSUM CORP TACOMA PLANT	TACOMA	5	Awaiting Cleanup	7/15/2004	Leaking Underground Storage Tanks
Pierce	27	81528198	4373	HYLEBOS WOOD DEBRIS SITE SEDIMENTS	TACOMA	0	Cleanup Started	1/28/1998	Marine Services
Pierce	27	3291385	5316	INDUSTRIAL TIRE SERVICE ITS	TACOMA	2	Cleanup Started	6/9/2014	Leaking Underground Storage Tanks
Pierce	27	47969128	9393	J L DARLING CORPORATION	TACOMA	3	Cleanup Started	2/12/2014	Leaking Underground Storage Tanks
Pierce	27	21526633	8286	LABOR READY	TACOMA	5	Cleanup Started	7/31/2013	Leaking Underground Storage Tanks
Pierce	27	1208	3074	LINCOLN AVENUE DITCH	TACOMA	3	Cleanup Started	3/12/1991	Other
Pierce	27	62115212	6387	MARKET PLACE TEXACO	TACOMA	3	Cleanup Started	2/26/2002	Leaking Underground Storage Tanks
Pierce	27	2968803	2103	MARTIN RESIDENCE	TACOMA	3	Cleanup Started	12/12/2007	Leaking Underground Storage Tanks
Pierce	27	1222	3643	McFarland Cascade Pole & Lumber Co	TACOMA	1	Cleanup Started	9/10/1990	Wood Treatment
Pierce	27	7912006	1107	McMacken Property Sound Transit Tacoma	TACOMA	2	Cleanup Started	1/18/2009	Vehicle & Equipment Maintenance
Pierce	27	9541966	363	METRO DASH POINT PARK	TACOMA	3	Awaiting Cleanup	2/9/2011	Manufactured Gas; Power Generation
Pierce	27	55212794	3519	MIDDLE WATERWAY STEEL SLAG	TACOMA	0	Construction Complete- Performance Monitoring	1/1/1997	Smelters & Foundries
Pierce	27	1350	544	MONITOR COMPANY	TACOMA	2	Awaiting Cleanup	7/28/2005	Smelters & Foundries
Pierce	27	18489568	386	Morrells Dry Cleaners	TACOMA	5	Cleanup Started	1/29/2010	Dry Cleaners
Pierce	27	1288	3827	NATIONAL OIL DUMP	TACOMA	3	Awaiting Cleanup	8/27/1991	Landfills and Hazardous Waste Facilities
Pierce	27	93581722	3017	Naval Reserve Center Tacoma	TACOMA	3	Cleanup Started	6/22/2011	Marine Services
Pierce	27	69871828	4620	NEWMAN RECYCLING	TACOMA	4	Awaiting Cleanup	7/26/2000	Salvage Yards
Pierce	27	1381	5032	OLD PIERCE COUNTY COURT HOUSE	TACOMA	5	Cleanup Started	8/19/1997	Leaking Underground Storage Tanks
Pierce	27	23544	2458	OLYMPIC CHEMICAL CORP	TACOMA	1	Cleanup Started	1/14/2009	Bulk Fuel Storage and Handling
Pierce	27	1239	4329	Pacific Functional Fluids LLC Tacoma	TACOMA	1	Cleanup Started	12/31/1996	Bulk Fuel Storage and Handling
Pierce	27	72222742	6561	PAX ASSOCIATES	TACOMA	5	Cleanup Started	7/27/2007	Leaking Underground Storage Tanks
Pierce	27	10007	11501	PAYLESS SHOES	TACOMA	3	Awaiting Cleanup	8/1/2013	Leaking Underground Storage Tanks
Pierce	27	1245	3255	Petroleum Reclaiming Service Inc	TACOMA	2	Cleanup Started	3/12/1991	Landfills and Hazardous Waste Facilities

County	Leg Dist	FSID	CSID	Cleanup Site Name	City	Rank	Site Status	Date Added to HSL	Site Description / Source of Contamination / Category
Pierce	27	8632033	3363	PIER 24-25	TACOMA	0	Cleanup Complete- Active O&M/Monitoring	9/15/2010	Chemical & Paint Manuf. & Distribution, Misc Industrial & Commercial Activities
Pierce	27	92961499	6875	PUGET SOUND TRUCK LINES	TACOMA	5	Cleanup Started	1/27/2006	Leaking Underground Storage Tanks
Pierce	27	42385149	4448	PUGNETTI PARK	TACOMA	2	Awaiting Cleanup	8/21/2001	Leaking Underground Storage Tanks
Pierce	27	1806706	2145	PUMP STN 4103 ROW 2222 MARINE VIEW DR	TACOMA	5	Awaiting Cleanup	2/9/2011	Other
Pierce	27	15977599	8117	QUICKWAY GROCERY	TACOMA	3	Cleanup Started	6/29/2012	Leaking Underground Storage Tanks
Pierce	27	1221	3760	RHONE POULENC BASIC CHEMICAL	TACOMA	3	Cleanup Started	8/27/1991	Chemical & Paint Manuf. & Distribution
Pierce	27	9373416	1557	RILEY PARKING LOT	TACOMA	5	Awaiting Cleanup	1/20/2010	Leaking Underground Storage Tanks
Pierce	27	219	621	RUSTON N TACOMA	TACOMA	0	Cleanup Started	2/22/1995	Smelters & Foundries
Pierce	27	4339824	3310	SAUROS CLEANERAMA TACOMA	TACOMA	1	Cleanup Started	2/6/2008	Dry Cleaners
Pierce	27	1228	3252	SEATTLE TRANSFER	TACOMA	3	Awaiting Cleanup	2/21/1995	Leaking Underground Storage Tanks
Pierce	27	6639255	4642	SEVENCOM	TACOMA	5	Cleanup Started	7/16/2008	Leaking Underground Storage Tanks
Pierce	27	1259	3256	Shore Terminal Nustar Energy LP	TACOMA	0	Cleanup Started	9/7/1993	Bulk Fuel Storage and Handling
Pierce	27	17167958	4529	SMURFIT STONE CONTAINER CORP	TACOMA	5	Cleanup Started	7/27/2007	Leaking Underground Storage Tanks
Pierce	27	22019	11443	Sodo Builders	Tacoma	2	Awaiting Cleanup	8/4/2014	NULL
Pierce	27	1247	3646	Sound Battery aka: Allied Battery Co Inc Tacoma	TACOMA	0	Cleanup Started	9/7/1993	Misc Industrial & Commercial Activities
Pierce	27	6429953	3131	SOUND MILL INC	TACOMA	3	Cleanup Started	1/20/2010	Landfills and Hazardous Waste Facilities
Pierce	27	74455879	6609	SOUND TRANSIT DEPOT PARTNERSHIP PROPERTY	TACOMA	2	Cleanup Started	8/11/2010	Leaking Underground Storage Tanks
Pierce	27	8785404	3600	SOUTH SOUND RADIATOR	TACOMA	2	Awaiting Cleanup	1/31/2008	Vehicle & Equipment Maintenance
Pierce	27	91945823	1179	Stadium High School	TACOMA	5	Awaiting Cleanup	7/27/2007	Leaking Underground Storage Tanks
Pierce	27	85776142	4375	STANDARD CHEMICAL CO SITE	TACOMA	0	Cleanup Started	8/27/2002	Chemical & Paint Manuf. & Distribution
Pierce	27	3782573	401	STONE PROPERTY TRANSIT	TACOMA	3	Cleanup Started	1/20/2010	Bulk Fuel Storage and Handling
Pierce	27	61656248	9894	SUNNEN CRANE SERVICE	TACOMA	3	Cleanup Started	1/12/2012	Leaking Underground Storage Tanks
Pierce	27	2776343	2096	SUPERLON PLASTICS CO INC	TACOMA	1	Cleanup Started	1/20/2010	Pesticide Handling
Pierce	27	46295623	9315	SUPERVALU NORTHWEST REGION	TACOMA	3	Awaiting Cleanup	11/8/2013	Leaking Underground Storage Tanks

County	Leg Dist	FSID	CSID	Cleanup Site Name	City	Rank	Site Status	Date Added to HSL	Site Description / Source of Contamination / Category
Pierce	27	92562654	6868	TACOMA CENTRAL NO 1	TACOMA	3	Cleanup Started	7/27/2007	Leaking Underground Storage Tanks
Pierce	27	8168704	4023	TACOMA CITY CONVENTION CTR GARAGE	TACOMA	5	Awaiting Cleanup	7/27/2007	Other
Pierce	27	12454784	7940	TACOMA CITY OF 1501 DOCK ST	TACOMA	3	Awaiting Cleanup	2/12/2014	Leaking Underground Storage Tanks
Pierce	27	48925796	9425	TACOMA CITY OF FIRE DEPT STATION 1	TACOMA	3	Awaiting Cleanup	1/3/2014	Leaking Underground Storage Tanks
Pierce	27	1249	3675	TACOMA COAL GASIFICATION	TACOMA	0	Cleanup Started	9/7/1993	Manufactured Gas; Power Generation
Pierce	27	1257	3910	TACOMA METALS SITE	TACOMA	2	Cleanup Started	8/25/1992	Salvage Yards
Pierce	27	9762715	2395	Tacoma Port Earley Business Center	TACOMA	5	Cleanup Started	8/21/2001	Leaking Underground Storage Tanks, Marine Services, Misc Industrial & Commercial Activities
Pierce	27	38	2215	TACOMA PORT OF	TACOMA	4	Cleanup Started	9/10/1990	Smelters & Foundries
Pierce	27	79844675	4220	TACOMA PORT SLIP 5	TACOMA	2	Awaiting Cleanup	12/12/2007	Bulk Fuel Storage and Handling
Pierce	27	1263	3677	TACOMA REDEVELOPMENT PROP	TACOMA	0	Construction Complete- Performance Monitoring	3/31/1993	Misc Industrial & Commercial Activities
Pierce	27	221	622	TACOMA TAR PITS	TACOMA	0	Construction Complete- Performance Monitoring	2/22/1995	Manufactured Gas; Salvage Yard
Pierce	27	1403183	4692	TAYLOR WAY & ALEXANDER AVE FILL AREA	TACOMA	3	Awaiting Cleanup	5/4/2007	Landfills and Hazardous Waste Facilities
Pierce	27	96864157	11263	TOPPING MOTORS INC	TACOMA	5	Cleanup Started	1/3/2014	Leaking Underground Storage Tanks
Pierce	27	1206878	1294	Tru-Grit Abrasives Inc	TACOMA	1	Cleanup Started	2/9/2011	Misc Industrial & Commercial Activities
Pierce	27	63316697	11416	Truck Rail Handling Inc	TACOMA	4	Awaiting Cleanup	1/28/2013	Chemical & Paint Manuf. & Distribution
Pierce	27	1292	3259	UNION PACIFIC RR TUNNEL	TACOMA	2	Awaiting Cleanup	8/27/1991	Other
Pierce	27	61931157	6385	UNOCAL 76 MAJOR PETROLEUM	TACOMA	2	Cleanup Started	4/17/2014	Leaking Underground Storage Tanks
Pierce	27	54221181	1750	US ARMY WSMC Pier 23	TACOMA	1	Cleanup Started	8/10/2007	Marine Services
Pierce	27	10919	12405	US BANK PACIFIC AVE	TACOMA	2	Awaiting Cleanup	8/4/2014	Leaking Underground Storage Tanks
Pierce	27	1260	5003	USG Taylor Way Plant Site	TACOMA	0	Cleanup Started	9/7/1993	Misc Industrial & Commercial Activities
Pierce	27	99997000	4741	USPS DOWNTOWN TACOMA PARKING LOT	TACOMA	5	Awaiting Cleanup	2/9/2011	Leaking Underground Storage Tanks

County	Leg Dist	FSID	CSID	Cleanup Site Name	City	Rank	Site Status	Date Added to HSL	Site Description / Source of Contamination / Category
Pierce	27	1325	141	WA UW TACOMA BRANCH	TACOMA	3	Cleanup Started	12/31/1996	Landfills and Hazardous Waste Facilities
Pierce	27	4553045	3332	WASHINGTON STATE HISTORY MUSEUM	TACOMA	4	Awaiting Cleanup	1/20/2010	Leaking Underground Storage Tanks
Pierce	27	6766480	4435	WOOD CHIP STORAGE YARD	TACOMA	1	Awaiting Cleanup	8/11/2010	Wood Treatment
Pierce	28	22955963	5717	CONNIE J SCANNELL	STEILACOOM	1	Cleanup Started	11/30/2007	Leaking Underground Storage Tanks
Pierce	28	1289	3914	PONDERS AUTO PARTS INC	TACOMA	3	Awaiting Cleanup	8/20/1996	Salvage Yards
Pierce	28	16160	11505	Steilacoom Marina Fire	STEILACOOM	2	Awaiting Cleanup	6/19/2012	Marine Services
Pierce	28	62855481	643	Tacoma Smelter Plume Pierce County	NULL	0	Cleanup Started	8/20/2009	Smelters & Foundries
Pierce	28	38394393	1056	US ARMY FORT LEWIS I5 CORRIDOR	FT LEWIS	2	Cleanup Started	8/21/2001	Military Facilities; Munitions Related
Pierce	28	228	624	US ARMY FORT LEWIS LDFL 4 SRCPP	TACOMA	0	Cleanup Started	2/22/1995	Landfills and Hazardous Waste Facilities
Pierce	28	226	623	US ARMY FORT LEWIS LDFL 5	TACOMA	0	Construction Complete- Performance Monitoring	2/22/1995	Landfills and Hazardous Waste Facilities
Pierce	28	227	655	US ARMY FORT LEWIS LOG CENTER	TACOMA	0	Tracked by EPA	9/10/1990	Vehicle & Equipment Maintenance; Spills
Pierce	28	239	137	USAF MAFB AMERICAN LK GDN	MCCHORD AFB	0	Construction Complete- Performance Monitoring	2/22/1995	Landfills and Hazardous Waste Facilities
Pierce	28	233	540	USAF MAFB MTCA WP 34	TACOMA	3	Construction Complete- Performance Monitoring	8/30/1995	Bulk Fuel Storage and Handling
Pierce	28	234	656	USAF MAFB MTCA WP 44	MCCHORD AFB	3	Cleanup Complete- Active O&M/Monitoring	8/22/1995	Spills
Pierce	28	225	136	USAF MAFB WASHRACK	MCCHORD AFB	0	Tracked by EPA	2/22/1995	Vehicle & Equipment Maintenance
Pierce	28	6260559	3337	WA DOC MCNEIL ISLAND DIESEL SPILL	STEILACOOM	5	Cleanup Started	5/9/2006	Misc Industrial & Commercial Activities
Pierce	28	1270	3767	WA NATIONAL GUARD CAMP MURRAY	TACOMA	1	Awaiting Cleanup	3/12/1991	Vehicle & Equipment Maintenance
Pierce	28	1269	3555	WEYERHAEUSER DUPONT 1	DUPONT	2	Cleanup Started	9/10/1990	Military Facilities; Munitions Related
Pierce	29	2195676	4566	8007 MCKINLEY AVE E	TACOMA	1	Awaiting Cleanup	7/16/1998	Landfills and Hazardous Waste Facilities

County	Leg Dist	FSID	CSID	Cleanup Site Name	City	Rank	Site Status	Date Added to HSL	Site Description / Source of Contamination / Category
Pierce	29	97767789	3445	FRANKLIN SITE	TACOMA	4	Awaiting Cleanup	8/4/2006	Salvage Yards
Pierce	29	1301	3557	FREDERICKSON INDUSTRIAL PARK	PUYALLUP	1	Cleanup Started	9/10/1990	Military Facilities; Munitions Related
Pierce	29	5001082	2106	GOTTINGEN PROPERTY	TACOMA	3	Awaiting Cleanup	1/18/2006	Leaking Underground Storage Tanks
Pierce	29	1362	143	JOHN WALLERICH PROPERTY	TACOMA	5	Awaiting Cleanup	1/24/2003	Vehicle & Equipment Maintenance
Pierce	29	25942345	11460	KENS TIRE SERVICE UST 100479	TACOMA	2	Awaiting Cleanup	2/12/2014	NULL
Pierce	29	224	735	LAKEWOOD PONDERS CORNER	LAKEWOOD	0	Construction Complete- Performance Monitoring	2/22/1995	Dry Cleaners
Pierce	29	1298	3916	LANDSCAPING BY PAT BORING	TACOMA	4	Awaiting Cleanup	2/25/1992	Leaking Underground Storage Tanks
Pierce	29	1300	3770	Parkland Cleaners	PARKLAND	3	Cleanup Started	9/10/1990	Dry Cleaners
Pierce	29	5011903	2107	PHILLIPS RESIDENTIAL PROPERTY	TACOMA	1	Cleanup Started	8/24/2011	Smelters & Foundries
Pierce	29	223	734	S TACOMA FIELD	TACOMA	0	Cleanup Complete- Active O&M/Monitoring	2/22/1995	Manufactured Gas; Salvage Yard
Pierce	29	1334	717	SUBURBAN REALTY INC	TACOMA	1	Cleanup Started	2/21/1995	Leaking Underground Storage Tanks
Pierce	29	220	654	Tacoma Landfill	TACOMA	0	Construction Complete- Performance Monitoring	2/25/1995	Landfills and Hazardous Waste Facilities
Pierce	29	1274	3825	Titus Will Enterprises Inc	TACOMA	1	Cleanup Started	8/27/1991	Leaking Underground Storage Tanks
Pierce	29	214923	3873	WA DOT SR16 E & I5 S	TACOMA	4	Awaiting Cleanup	1/17/2006	Other
Pierce	29	222	135	WELL 12A	TACOMA	0	Construction Complete- Performance Monitoring	9/10/1990	Chemical & Paint Manuf. & Distribution
Pierce	29	1372	165	Woodworth & Co Inc Lakeview Plant	TACOMA	2	Cleanup Started	8/11/2003	Vehicle & Equipment Maintenance
Pierce	30	1203	2297	B & L WOODWASTE LANDFILL	TACOMA	1	Cleanup Started	9/10/1990	Smelters & Foundries
Pierce	31	1360	742	EDGEWOOD SHOPPING CENTER	MILTON	2	Cleanup Started	8/20/1996	Dry Cleaners
Pierce	31	23641	2835	HESSELGRAVE CHARTERS & TOURS	PUYALLUP	2	Awaiting Cleanup	8/19/1997	Leaking Underground Storage Tanks

County	Leg Dist	FSID	CSID	Cleanup Site Name	City	Rank	Site Status	Date Added to HSL	Site Description / Source of Contamination / Category
Pierce	31	1354	163	LEONS TRUCKING	BUCKLEY	5	Awaiting Cleanup	12/24/1996	Vehicle & Equipment Maintenance
Pierce	31	1283	3768	Manke Lumber Co Inc Sumner	SUMNER	5	Awaiting Cleanup	8/27/1991	Wood Products Manufacturing
Pierce	31	1305	4336	Middlesex Corp	MCMILLIN	2	Awaiting Cleanup	8/22/1995	Chemical & Paint Manuf. & Distribution
Pierce	31	83113674	1131	SHEAR TRUCKING	BUCKLEY	4	Awaiting Cleanup	8/11/2003	Landfills and Hazardous Waste Facilities
Pierce	31	94883881	4283	Stowe Construction Inc	SUMNER	5	Awaiting Cleanup	1/4/2001	Vehicle & Equipment Maintenance
Pierce	31	1304	3653	SUMNER NATIONAL AUTO PARTS	SUMNER	1	Awaiting Cleanup	2/25/1992	Salvage Yards
Pierce	31	1323	626	WA WSU Buckley Dairy 2	BUCKLEY	1	Cleanup Started	3/9/1993	Agricultural & Forestry Operations
San Juan	40	755042	931	FRIDAY HARBOR FRONT ST ROW	FRIDAY HARBOR	5	Awaiting Cleanup	7/16/2008	Bulk Fuel Storage and Handling
San Juan	40	9710377	1976	OPALCO	FRIDAY HARBOR	5	Awaiting Cleanup	2/8/2008	Leaking Underground Storage Tanks
San Juan	40	2655	859	SAN JUAN MARINA	FRIDAY HARBOR	4	Awaiting Cleanup	8/6/2008	Bulk Fuel Storage and Handling
Skagit	10	190	132	EDB 2 SKAGIT COUNTY	MOUNT VERNON	1	Construction Complete- Performance Monitoring	2/22/1995	Agricultural & Forestry Operations
Skagit	10	14317457	8029	La Conner Landing	LA CONNER	3	Cleanup Started	2/5/2015	Leaking Underground Storage Tanks
Skagit	10	2675	290	LAKE ERIE TRUCKING	ANACORTES	5	Awaiting Cleanup	2/27/2001	Vehicle & Equipment Maintenance
Skagit	10	3701538	265	M Johnson Property	MOUNT VERNON	3	Awaiting Cleanup	8/7/2006	Salvage Yards
Skagit	10	71966128	6559	MOTOR TRUCKS INC MOUNT VERNON	MOUNT VERNON	3	Awaiting Cleanup	12/5/2012	Vehicle & Equipment Maintenance
Skagit	10	2684	4766	Northwest Pipeline GP Mt Vernon C/S	MOUNT VERNON	5	Cleanup Started	8/29/2000	Bulk Fuel Storage and Handling
Skagit	10	2667	798	Olympic Pipe Line Co Allen Station	MOUNT VERNON	1	Awaiting Cleanup	8/17/2010	Bulk Fuel Storage and Handling
Skagit	10	7443386	2437	Padilla Heights Rd Property	ANACORTES	5	Awaiting Cleanup	8/16/2005	Landfills and Hazardous Waste Facilities
Skagit	10	86666971	2562	PSE Fredonia Generating Facility	MOUNT VERNON	5	Awaiting Cleanup	6/23/2009	Manufactured Gas; Power Generation
Skagit	10	2689	5178	Skagit Transportation Inc	MOUNT VERNON	5	Cleanup Started	8/29/2000	Leaking Underground Storage Tanks
Skagit	10	31426711	5854	TRANSMART PETROLEUM AVON BULK PLANT	MOUNT VERNON	3	Cleanup Started	2/7/2014	Bulk Fuel Storage and Handling

County	Leg Dist	FSID	CSID	Cleanup Site Name	City	Rank	Site Status	Date Added to HSL	Site Description / Source of Contamination / Category
Skagit	10	2673	5176	TRUCK CITY TRUCK STOP	MOUNT VERNON	3	Cleanup Started	6/30/1994	Leaking Underground Storage Tanks
Skagit	10	94385939	3531	WASHINGTON BULB COMPANY	MOUNT VERNON	2	Cleanup Started	2/5/2002	Agricultural & Forestry Operations
Skagit	10	79838784	4219	ZIMMERMANS SHELL	LA CONNER	3	Cleanup Started	7/30/2004	Bulk Fuel Storage and Handling
Skagit	39	17866918	4443	ARTS AUTO WRECKING	SEDRO- WOOLLEY	3	Awaiting Cleanup	2/27/2001	Salvage Yards
Skagit	39	25296975	2363	ASSOCIATED PETROLEUM PRODUCTS INC	SEDRO- WOOLLEY	3	Cleanup Started	2/27/2001	Bulk Fuel Storage and Handling
Skagit	39	7511196	7747	Countryside Chevrolet	SEDRO- WOOLLEY	2	Cleanup Started	1/23/2014	Leaking Underground Storage Tanks
Skagit	39	26541964	4265	GLENNS DIESEL	MOUNT VERNON	3	Awaiting Cleanup	2/5/2002	Vehicle & Equipment Maintenance
Skagit	39	7816417	7765	Gull Station 224	SEDRO- WOOLLEY	2	Awaiting Cleanup	2/1/2012	Leaking Underground Storage Tanks
Skagit	39	8017804	379	Harris Property Auto Recycling	SEDRO- WOOLLEY	1	Awaiting Cleanup	2/8/2006	Salvage Yards
Skagit	39	60892684	7104	HERBS MUFFLER & TUNE UP CENTER	SEDRO- WOOLLEY	3	Cleanup Started	2/15/2010	Leaking Underground Storage Tanks
Skagit	39	15589878	8102	Low Auto Sales	SEDRO- WOOLLEY	5	Cleanup Started	2/1/2015	Leaking Underground Storage Tanks
Skagit	39	1999859	7459	MARBLEMOUNT RANGER STATION	MARBLEMOUNT	3	Cleanup Started	7/17/2013	Leaking Underground Storage Tanks
Skagit	39	2661	764	Osprey Boat Company Metcalf St	SEDRO- WOOLLEY	3	Awaiting Cleanup	8/25/1993	Misc Industrial & Commercial Activities
Skagit	39	6299983	2739	PANORAMA DUMP	CLEAR LAKE	5	Awaiting Cleanup	11/6/2012	Landfills and Hazardous Waste Facilities
Skagit	39	32313154	5871	PSE SEDRO WOOLLEY	SEDRO- WOOLLEY	5	Awaiting Cleanup	6/23/2006	Leaking Underground Storage Tanks
Skagit	39	2692	5179	PUNKIN CENTER CASCADE TIM	HAMILTON	5	Cleanup Started	8/24/2011	Leaking Underground Storage Tanks
Skagit	39	91579157	610	Rainy Pass	ROCKPORT	5	Cleanup Started	8/17/2010	Spills
Skagit	39	12669485	7949	Sedro Trail Corp Dandie Deli	SEDRO- WOOLLEY	3	Cleanup Started	2/7/2014	Leaking Underground Storage Tanks
Skagit	39	21886695	3477	WA DFW MARBLEMOUNT HATCHERY	MARBLEMOUNT	5	Cleanup Started	8/17/2010	Agricultural & Forestry Operations
Skagit	39	63111299	9947	WA DOT ROW HUEY GAS STATION	SEDRO- WOOLLEY	3	Cleanup Started	1/6/2014	Leaking Underground Storage Tanks
Skagit	40	8079357	4098	Alger Dump	ALGER	3	Awaiting Cleanup	1/19/2007	Landfills and Hazardous Waste Facilities

County	Leg Dist	FSID	CSID	Cleanup Site Name	City	Rank	Site Status	Date Added to HSL	Site Description / Source of Contamination / Category
Skagit	40	19871937	8249	American Building & Roofing	MOUNT VERNON	5	Cleanup Started	2/5/2015	Leaking Underground Storage Tanks
Skagit	40	14995166	8072	American Ranch & Home Supply	MOUNT VERNON	5	Cleanup Started	5/5/2015	Leaking Underground Storage Tanks
Skagit	40	16963695	4702	Anacortes City	ANACORTES	4	Awaiting Cleanup	2/5/2002	Marine Services
Skagit	40	51579834	9509	Anacortes Maintenance	ANACORTES	5	Cleanup Started	2/5/2015	Leaking Underground Storage Tanks
Skagit	40	2670	5174	ANACORTES PORT OF DAKOTA CREEK	ANACORTES	1	Cleanup Started	7/21/2008	Marine Services
Skagit	40	23953	2573	ANACORTES PORT OF Q AVE & 15TH ST	ANACORTES	2	Cleanup Started	12/5/2004	Bulk Fuel Storage and Handling
Skagit	40	17559673	5622	Anacortes School Dist Bus Garage	ANACORTES	3	Cleanup Started	2/14/2011	Leaking Underground Storage Tanks
Skagit	40	2693	4469	ANACORTES YACHT SERVICES	ANACORTES	4	Awaiting Cleanup	1/23/2009	Marine Services
Skagit	40	25796697	8492	BP STATION BURLINGTON WASH RACK	BURLINGTON	2	Cleanup Started	7/2/2013	Leaking Underground Storage Tanks
Skagit	40	65239992	10039	BUCKO GAS STATION	BURLINGTON	3	Cleanup Started	6/17/2013	Leaking Underground Storage Tanks
Skagit	40	24441562	1493	CAR STEREO PLUS	MOUNT VERNON	5	Cleanup Started	1/24/2003	Other
Skagit	40	54732941	9655	CHEVRON 96774	BURLINGTON	3	Cleanup Started	8/5/2014	Leaking Underground Storage Tanks
Skagit	40	2674	799	Chevron Mt Vernon Bulk Plant	MOUNT VERNON	5	Cleanup Started	8/22/1995	Bulk Fuel Storage and Handling
Skagit	40	2685	4533	CUSTOM PLYWOOD MILL	ANACORTES	1	Cleanup Started	8/28/2001	Wood Products Manufacturing
Skagit	40	82249852	6714	Gull Industries Inc 294	BURLINGTON	2	Cleanup Started	4/30/2012	Leaking Underground Storage Tanks
Skagit	40	50528846	9474	Hawley Auto Supply	MOUNT VERNON	5	Cleanup Started	2/5/2015	Leaking Underground Storage Tanks
Skagit	40	1369545	7420	IMMACULATE CONCEPTION SCHOOL	MOUNT VERNON	3	Cleanup Started	7/2/2013	Leaking Underground Storage Tanks
Skagit	40	7291012	5429	LEVINA BRYANT PROPERTY	BOW	5	Cleanup Started	2/24/2012	Leaking Underground Storage Tanks
Skagit	40	2662	304	MARCH POINT LANDFILL	ANACORTES	2	Cleanup Started	1/24/2003	Landfills and Hazardous Waste Facilities
Skagit	40	2690	4158	MJB PROPERTIES	ANACORTES	2	Awaiting Cleanup	12/5/2004	Misc Industrial & Commercial Activities
Skagit	40	7681	1434	MJB SOUTH HYDRO FILL	ANACORTES	2	Awaiting Cleanup	12/5/2004	Wood Treatment
Skagit	40	92292989	6863	MOUNT VERNON CITY HALL ALLEY	MOUNT VERNON	5	Cleanup Started	2/14/2011	Leaking Underground Storage Tanks
Skagit	40	3886148	3935	Mount Vernon Plaza	MOUNT VERNON	5	Cleanup Started	5/20/2013	Pesticide Handling
Skagit	40	2659	763	MT VERNON GASOLINE SPILL	MOUNT VERNON	3	Cleanup Started	2/5/2002	Spills

County	Leg Dist	FSID	CSID	Cleanup Site Name	City	Rank	Site Status	Date Added to HSL	Site Description / Source of Contamination / Category
Skagit	40	2663	924	Northwest Petrochemical Corp Anacortes	ANACORTES	2	Cleanup Started	8/28/2001	Chemical & Paint Manuf. & Distribution
Skagit	40	19701	11383	Olympic Pipe Line Co K Booster Station	ANACORTES	3	Awaiting Cleanup	1/28/2013	Bulk Fuel Storage and Handling
Skagit	40	21991652	8301	Pete's Shell & Towing	MOUNT VERNON	5	Cleanup Started	5/5/2015	Leaking Underground Storage Tanks
Skagit	40	49238458	3430	REISNER DISTRIBUTING CO INC 2	ANACORTES	4	Awaiting Cleanup	7/31/2007	Bulk Fuel Storage and Handling
Skagit	40	22761169	5711	SCHENK PACKING PLANT	MOUNT VERNON	3	Cleanup Started	2/1/2012	Leaking Underground Storage Tanks
Skagit	40	8122259	4520	Scott Paper Mill Former	ANACORTES	2	Cleanup Started	12/5/2004	Wood Products Manufacturing
Skagit	40	4781157	4846	Shell Oil Tank Farm Former	ANACORTES	3	Cleanup Started	7/11/2008	Bulk Fuel Storage and Handling
Skagit	40	7	2865	Shell OPUS Puget Sound Refinery	ANACORTES	2	Cleanup Complete- Active O&M/Monitoring	9/7/1993	Spills
Skagit	40	29974694	8646	Skagit Farmer's Supply Burlington	BURLINGTON	5	Cleanup Started	1/26/2015	Leaking Underground Storage Tanks
Skagit	40	1201946	1614	Skagit Laundry & Dye Works Former	MOUNT VERNON	5	Awaiting Cleanup	1/8/2007	Other
Skagit	40	64937476	10030	UPS BURLINGTON	BURLINGTON	3	Cleanup Started	2/2/2012	Leaking Underground Storage Tanks
Skagit	40	82434686	2891	WASH RACK	MOUNT VERNON	3	Awaiting Cleanup	8/1/2013	Leaking Underground Storage Tanks
Skagit	40	2683	4291	WHITMARSH SIDING	ANACORTES	1	Awaiting Cleanup	8/22/1995	Misc Industrial & Commercial Activities
Skamania	14	6368118	3312	BROUGHTON LUMBER CO	UNDERWOOD	5	Awaiting Cleanup	4/29/2015	Leaking Underground Storage Tanks
Skamania	14	35617784	3301	GARWOOD OIL CO	CARSON	2	Awaiting Cleanup	8/7/2006	Leaking Underground Storage Tanks
Skamania	14	81274771	4872	STEVENSON CO PLY MILL	STEVENSON	4	Awaiting Cleanup	2/1/2000	Wood Products Manufacturing
Skamania	14	1382	276	UNOCAL BULK PLANT 0761	STEVENSON	1	Cleanup Started	3/9/1993	Bulk Fuel Storage and Handling
Skamania	14	4740395	4783	WA DOT FRONTAGE ROAD RIGHT OF WAY	STEVENSON	5	Awaiting Cleanup	8/7/2006	Other
Snohomish	1	2855	3780	COUNTRYSIDE DEVELOPMENT	BRIER	4	Awaiting Cleanup	8/18/1998	Misc Industrial & Commercial Activities
Snohomish	1	5125580	1629	Dry Clean US	BOTHELL	5	Cleanup Started	2/8/2006	Dry Cleaners
Snohomish	1	2779	4838	NORTHWEST PIPELINE SNO COMPR	SNOHOMISH	5	Cleanup Started	8/20/1997	Bulk Fuel Storage and Handling
Snohomish	1	2886743	1348	Schleuter Property	BOTHELL	4	Awaiting Cleanup	2/8/2006	Landfills and Hazardous Waste Facilities
Snohomish	1	97719941	6971	TEXACO STAR MART 3706/Johnson Property	SNOHOMISH	3	Cleanup Started	2/6/2002	Leaking Underground Storage Tanks

County	Leg Dist	FSID	CSID	Cleanup Site Name	City	Rank	Site Status	Date Added to HSL	Site Description / Source of Contamination / Category
Snohomish	1	24866719	8447	TURNERS CORNER HANDY MART	WOODINVILLE	2	Cleanup Started	1/16/2014	Leaking Underground Storage Tanks
Snohomish	1	2763	3995	WELLINGTON HILLS ASSOC	WOODINVILLE	2	Cleanup Started	3/8/1994	Bulk Fuel Storage and Handling
Snohomish	1	2818	4342	WHITESIDE INC	SNOHOMISH	4	Cleanup Started	8/19/1997	Misc Industrial & Commercial Activities
Snohomish	1	95547562	527	Woodys Auto Wrecking Inc	WOODINVILLE	4	Cleanup Started	8/31/1999	Salvage Yards
Snohomish	10	6908010	2219	BNSF Stanwood	STANWOOD	4	Cleanup Started	8/1/2007	Leaking Underground Storage Tanks
Snohomish	10	2797	4600	BRYANT HARDWARE	STANWOOD	5	Awaiting Cleanup	8/19/1997	Misc Industrial & Commercial Activities
Snohomish	10	2176234	4547	Bryant Property Former	ARLINGTON	1	Awaiting Cleanup	8/21/2002	Salvage Yards
Snohomish	10	2710	4535	LAKE GOODWIN LANDFILL	STANWOOD	5	Awaiting Cleanup	1/24/2003	Landfills and Hazardous Waste Facilities
Snohomish	10	2793	3918	TWIN CITY TOWING	STANWOOD	5	Awaiting Cleanup	8/20/1997	Vehicle & Equipment Maintenance
Snohomish	21	67151754	6498	ARCO 0822	EDMONDS	5	Cleanup Started	8/17/2011	Leaking Underground Storage Tanks
Snohomish	21	34732418	2400	EDMONDS DRY STORAGE PORT OF EDMONDS	EDMONDS	5	Awaiting Cleanup	2/27/2001	Other
Snohomish	21	2796	3410	EDMONDS PORT W DAYTON	EDMONDS	5	Cleanup Started	2/16/1999	Leaking Underground Storage Tanks
Snohomish	21	10248	1282	FLEURY AUTO & TRUCK PARTS	EVERETT	4	Awaiting Cleanup	8/21/2002	Salvage Yards
Snohomish	21	68851192	3440	KIMS 2	LYNNWOOD	5	Awaiting Cleanup	2/16/1999	Vehicle & Equipment Maintenance
Snohomish	21	83751844	2652	MARTHA LAKE CENTER	LYNNWOOD	3	Awaiting Cleanup	2/4/2013	Dry Cleaners
Snohomish	21	98646924	3660	MASSOUD PROPERTY	LYNNWOOD	2	Awaiting Cleanup	8/29/2000	Salvage Yards
Snohomish	21	2741	4772	OBRIEN TRUCKING	MUKILTEO	5	Awaiting Cleanup	8/18/1998	Vehicle & Equipment Maintenance
Snohomish	21	2825	3922	OGDEN PROPERTY	LYNNWOOD	5	Awaiting Cleanup	2/16/1999	Vehicle & Equipment Maintenance
Snohomish	21	2734	4554	PACIFIC PRIDE CHENNAULT BEACH	EVERETT	5	Awaiting Cleanup	2/16/1999	Leaking Underground Storage Tanks
Snohomish	21	2723	4398	PALLISTER PAINT	EVERETT	5	Awaiting Cleanup	8/22/1995	Chemical & Paint Manuf. & Distribution
Snohomish	21	2760	4540	PUMP CRETE	LYNNWOOD	4	Awaiting Cleanup	8/25/1992	Misc Industrial & Commercial Activities
Snohomish	21	2851	12071	TECT Aerospace Everett - 1994	EVERETT	4	Awaiting Cleanup	2/18/1997	Misc Industrial & Commercial Activities
Snohomish	21	2850	4344	TRAMCO BF GOODRICH AEROSPACE	EVERETT	5	Awaiting Cleanup	2/28/1997	Misc Industrial & Commercial Activities
Snohomish	21	2720	5180	UNOCAL EDMONDS BULK FUEL TERM 0178	EDMONDS	1	Cleanup Started	8/30/1991	Bulk Fuel Storage and Handling
Snohomish	21	2775	4776	WESTERN HYDROBLASTER	MUKILTEO	4	Awaiting Cleanup	2/20/1998	Metal Works
Snohomish	32	7396092	2024	Beyer Property	EDMONDS	4	Awaiting Cleanup	8/7/2006	Leaking Underground Storage Tanks
Snohomish	32	7572498	588	James Auto Service	EDMONDS	3	Awaiting Cleanup	8/16/2005	Vehicle & Equipment Maintenance
Snohomish	32	2815	4602	JB Asphalt	LYNNWOOD	5	Cleanup Started	8/18/1998	Misc Industrial & Commercial Activities

County	Leg Dist	FSID	CSID	Cleanup Site Name	City	Rank	Site Status	Date Added to HSL	Site Description / Source of Contamination / Category
Snohomish	32	2712	4819	Lynnwood Plating	LYNNWOOD	4	Cleanup Started	3/9/1993	Metal Works
Snohomish	32	2737	4162	NIC L SILVER	EDMONDS	5	Awaiting Cleanup	8/22/1995	Landfills and Hazardous Waste Facilities
Snohomish	32	2706	4396	Richmond Beach Terminal	EDMONDS	3	Awaiting Cleanup	8/18/1998	Misc Industrial & Commercial Activities
Snohomish	32	74865182	10391	UNOCAL STATION 5533	LYNNWOOD	2	Cleanup Started	1/16/2014	Leaking Underground Storage Tanks
Snohomish	38	67541366	1839	ALL NIGHT AIR SWEEP	EVERETT	2	Awaiting Cleanup	8/22/2002	Vehicle & Equipment Maintenance
Snohomish	38	4438651	2581	BAY WOOD PRODUCTS	EVERETT	4	Cleanup Started	1/30/2009	Wood Products Manufacturing
Snohomish	38	2703	4534	BOEING EVERETT	EVERETT	2	Cleanup Started	10/15/1997	Landfills and Hazardous Waste Facilities
Snohomish	38	2756	4165	BOEING PAINE FIELD SPORTS CLUB	EVERETT	5	Awaiting Cleanup	4/5/2011	Military Facilities; Munitions Related
Snohomish	38	59139328	9828	CAR WASH ENTERPRISES EVERETT	EVERETT	3	Cleanup Started	1/16/2014	Leaking Underground Storage Tanks
Snohomish	38	2801	3656	CHAPMAN TRUCK REPAIR DITCH	EVERETT	5	Awaiting Cleanup	8/20/1997	Vehicle & Equipment Maintenance
Snohomish	38	59735413	3504	DKJ Food Mart	EVERETT	5	Awaiting Cleanup	8/1/2007	Vehicle & Equipment Maintenance
Snohomish	38	2733	4297	EAST WATERWAY	EVERETT	2	Awaiting Cleanup	8/31/1991	Marine Services
Snohomish	38	71411797	4476	EVERETT CITY UPPER RIDGE RESERVOIR	EVERETT	5	Awaiting Cleanup	8/26/2003	Vehicle & Equipment Maintenance
Snohomish	38	2696	3862	EVERETT LANDFILL TIRE FIRE	EVERETT	1	Cleanup Started	11/1/1995	Landfills and Hazardous Waste Facilities
Snohomish	38	45998439	4577	Everett Laundry	EVERETT	5	Awaiting Cleanup	8/28/2001	Dry Cleaners
Snohomish	38	2798	4601	EVERETT PLATING INC	EVERETT	5	Awaiting Cleanup	2/20/1997	Metal Works
Snohomish	38	2794	3655	EVERETT SHIPYARD INC	EVERETT	3	Cleanup Started	8/25/1992	Marine Services
Snohomish	38	2744	4298	EVERETT SMELTER CLEANUP SITE	EVERETT	1	Cleanup Started	8/30/1991	Smelters & Foundries
Snohomish	38	2806	3775	EVERETT STEEL CO QUANTUM WOOD	EVERETT	5	Awaiting Cleanup	8/28/2001	Wood Treatment
Snohomish	38	2805	3561	Everett Steel Companies	EVERETT	2	Awaiting Cleanup	8/28/2001	Metal Works
Snohomish	38	2728	5182	ExxonMobil ADC Site	EVERETT	2	Cleanup Started	8/20/1996	Bulk Fuel Storage and Handling
Snohomish	38	88593256	6814	GRAND BUILDING Valetor Cleaners	EVERETT	5	Cleanup Started	8/1/2007	Leaking Underground Storage Tanks
Snohomish	38	2757	4402	Jeld Wen	EVERETT	5	Cleanup Started	8/30/1991	Wood Products Manufacturing
Snohomish	38	5409698	2019	Kimberly Clark Outfall	EVERETT	5	Awaiting Cleanup	1/30/2009	Bulk Fuel Storage and Handling
Snohomish	38	9	2569	Kimberly-Clark Worldwide	EVERETT	4	Awaiting Cleanup	1/16/2014	Wood Products Manufacturing
Snohomish	38	89252454	10960	LUCKY 7 STORE	EVERETT	3	Cleanup Started	1/14/2014	Leaking Underground Storage Tanks

County	Leg Dist	FSID	CSID	Cleanup Site Name	City	Rank	Site Status	Date Added to HSL	Site Description / Source of Contamination / Category
Snohomish	38	43566392	1040	MARYSVILLE CITY WATERFRONT PARK	MARYSVILLE	4	Cleanup Started	2/4/2009	Marine Services, Other, Wood Products Manufacturing
Snohomish	38	89398652	3242	MID CITY TOWING	EVERETT	5	Awaiting Cleanup	8/16/2005	Other
Snohomish	38	2808	3804	NELSON DISTRIBUTING 2	EVERETT	5	Awaiting Cleanup	8/18/1998	Bulk Fuel Storage and Handling
Snohomish	38	2782	5186	NELSON DISTRIBUTING EVERETT	EVERETT	5	Awaiting Cleanup	7/23/2013	Bulk Fuel Storage and Handling
Snohomish	38	68853261	3546	North Marina Ameron/Hulbert	EVERETT	1	Cleanup Started	8/12/2009	Wood Products Manufacturing
Snohomish	38	3306834	934	North Marina West End	EVERETT	2	Cleanup Complete- Active O&M/Monitoring	8/4/2008	Marine Services
Snohomish	38	20511	2468	PACIFIC PLATING AERO FANCY STAMPS	EVERETT	5	Awaiting Cleanup	2/28/1997	Metal Works
Snohomish	38	11747135	2817	PDQ LAUNDRY ROOM	MARYSVILLE	5	Awaiting Cleanup	10/30/2002	Dry Cleaners
Snohomish	38	2742	4538	PIONEER MARINE PLAZA	EVERETT	5	Awaiting Cleanup	1/24/2003	Other
Snohomish	38	2774	5185	PSE Everett Operating Facility	EVERETT	5	Cleanup Started	9/7/1993	Leaking Underground Storage Tanks
Snohomish	38	2852	4345	ROTARY PARK	EVERETT	4	Awaiting Cleanup	2/16/1999	Wood Treatment
Snohomish	38	2781	3409	RUBATINOS TRUCK CARE	EVERETT	5	Awaiting Cleanup	3/9/1993	Vehicle & Equipment Maintenance
Snohomish	38	2785	3830	SPENCER ISLAND MOSER PROPERTY	EVERETT	5	Awaiting Cleanup	8/19/1997	Vehicle & Equipment Maintenance
Snohomish	38	10587741	628	TC SYSTEMS INC	EVERETT	1	Awaiting Cleanup	2/5/2015	Wood Products Manufacturing; Marine Services
Snohomish	38	2730	4822	THE ALLEY SHOP	EVERETT	5	Awaiting Cleanup	8/29/2001	Vehicle & Equipment Maintenance
Snohomish	38	191	565	TULALIP LANDFILL	MARYSVILLE	0	Tracked by EPA	2/22/1995	Landfills and Hazardous Waste Facilities
Snohomish	38	2881226	5302	Unocal 3604	EVERETT	5	Cleanup Started	8/16/2011	Leaking Underground Storage Tanks
Snohomish	38	14133385	5562	UNOCAL 4196	MARYSVILLE	5	Cleanup Started	8/16/2011	Leaking Underground Storage Tanks
Snohomish	38	513712	308	WA DOT 15 MP 197 MARYSVILLE	MARYSVILLE	4	Awaiting Cleanup	7/17/2008	Spills
Snohomish	38	11	2495	WEYERHAEUSER EVERETT EAST SITE	EVERETT	1	Cleanup Complete- Active O&M/Monitoring	8/22/1995	Wood Products Manufacturing
Snohomish	38	12	2903	Weyerhaeuser Everett Mill E	EVERETT	1	Construction Complete- Performance Monitoring	8/22/1995	Wood Products Manufacturing
Snohomish	39	2701	4293	ARLINGTON MARYSVILLE LDFL	ARLINGTON	5	Awaiting Cleanup	2/29/2000	Landfills and Hazardous Waste Facilities
Snohomish	39	2746	3993	BILL PEARSON TIMBER	SULTAN	3	Awaiting Cleanup	8/23/1994	Wood Treatment

County	Leg Dist	FSID	CSID	Cleanup Site Name	City	Rank	Site Status	Date Added to HSL	Site Description / Source of Contamination / Category
Snohomish	39	2705	4159	BRYANT LANDFILL	ARLINGTON	5	Awaiting Cleanup	8/2/2002	Landfills and Hazardous Waste Facilities
Snohomish	39	2787	3772	CHRISTIANSON Co	ARLINGTON	5	Awaiting Cleanup	2/1/1994	Other
Snohomish	39	7250260	2021	Green Crow Property	ARLINGTON	3	Awaiting Cleanup	8/16/2006	Military Facilities; Munitions Related
Snohomish	39	2709	4768	JH Baxter Arlington	ARLINGTON	1	Awaiting Cleanup	8/25/1992	Wood Treatment
Snohomish	39	2251399	4550	Monte Cristo Mining Area	SILVERTON	1	Cleanup Started	1/31/2004	Mining & Drilling
Snohomish	39	4196313	3308	PARCEL 6 JENSEN	MONROE	2	Awaiting Cleanup	2/20/1998	Bulk Fuel Storage and Handling
Snohomish	39	5136552	2217	PETTERSSON PROPERTY	MONROE	4	Awaiting Cleanup	8/29/2013	Landfills and Hazardous Waste Facilities
Snohomish	39	43211546	6073	RAILROAD OLD GAS STATION	GRANITE FALLS	4	Awaiting Cleanup	8/5/2009	Leaking Underground Storage Tanks
Snohomish	39	85995713	6778	S & T MINI MART	ARLINGTON	5	Awaiting Cleanup	8/16/2011	Leaking Underground Storage Tanks
Snohomish	39	9525627	417	Sea Alaska Industrial Electric	SNOHOMISH	3	Awaiting Cleanup	2/7/2013	Spills
Snohomish	39	2754	4164	Shultz Distributing Inc Railroad	MONROE	5	Awaiting Cleanup	8/20/1996	Bulk Fuel Storage and Handling
Snohomish	39	2699	3863	SISCO LANDFILL	ARLINGTON	2	Cleanup Started	8/20/1996	Landfills and Hazardous Waste Facilities
Snohomish	39	51136873	3235	Son Cedar Products	DARRINGTON	1	Awaiting Cleanup	1/30/2009	Salvage Yards
Snohomish	39	88877396	2755	STORM LAKE GROCERY	SNOHOMISH	5	Awaiting Cleanup	1/10/2005	Leaking Underground Storage Tanks
Snohomish	39	32829474	4261	Sultan Post & Pole	SULTAN	2	Awaiting Cleanup	2/6/2002	Wood Treatment
Snohomish	39	2810	3832	UNOCAL BULK PLANT ARLINGTON	ARLINGTON	2	Cleanup Started	8/25/1993	Bulk Fuel Storage and Handling
Snohomish	39	2821	3776	URBAN ACCESSORIES	SULTAN	5	Awaiting Cleanup	3/8/1994	Smelters & Foundries
Snohomish	39	2724	5181	WALLACE RIVER PARK WELL	STARTUP	4	Cleanup Complete- Active O&M/Monitoring	8/15/1990	Leaking Underground Storage Tanks
Snohomish	44	28549	3193	ARNOLDS BODY SHOP & SALES	LAKE STEVENS	5	Awaiting Cleanup	8/20/1997	Vehicle & Equipment Maintenance
Snohomish	44	2738	4399	Bonneville Power Admin Snohomish	SNOHOMISH	4	Awaiting Cleanup	2/29/2000	Manufactured Gas; Power Generation
Snohomish	44	34846614	2329	CASCADE CLEANERS SNOHOMISH	SNOHOMISH	5	Awaiting Cleanup	8/26/2003	Dry Cleaners
Snohomish	44	14538667	5568	DUFFYS SPEE DEE MART	SNOHOMISH	4	Cleanup Started	2/20/1998	Leaking Underground Storage Tanks
Snohomish	44	9439375	1114	Griffin Property	ARLINGTON	4	Awaiting Cleanup	2/5/2007	Salvage Yards
Snohomish	44	3332049	879	Home Acres Rd ROW	SNOHOMISH	5	Awaiting Cleanup	2/8/2006	Spills
Snohomish	44	320362	3207	JON JOHNSON PROPERTY	SNOHOMISH	1	Awaiting Cleanup	2/7/2013	Salvage Yards
Snohomish	44	2698	4818	LAKE STEVENS LANDFILL	LAKE STEVENS	5	Construction Complete- Performance Monitoring	8/29/2013	Landfills and Hazardous Waste Facilities

County	Leg Dist	FSID	CSID	Cleanup Site Name	City	Rank	Site Status	Date Added to HSL	Site Description / Source of Contamination / Category
Snohomish	44	2824	3564	LES WEAR BACKHOE MACBRYER PROP	LAKE STEVENS	5	Awaiting Cleanup	2/20/1996	Vehicle & Equipment Maintenance
Snohomish	44	2732	3992	MCCOLLUM PARK	EVERETT	1	Construction Complete- Performance Monitoring	3/7/1995	Landfills and Hazardous Waste Facilities
Snohomish	44	2766	4558	MONROE AUTO SALVAGE 2	SNOHOMISH	5	Awaiting Cleanup	2/28/1997	Salvage Yards
Snohomish	44	2719	4295	SNOHOMISH LANDFILL	SNOHOMISH	5	Awaiting Cleanup	1/24/2003	Landfills and Hazardous Waste Facilities
Snohomish	44	85327563	6767	SOUTHLAND 21464	SNOHOMISH	4	Cleanup Started	2/20/1998	Leaking Underground Storage Tanks
Snohomish	44	2816	4603	STANS RADIATOR	EVERETT	3	Awaiting Cleanup	8/23/1994	Vehicle & Equipment Maintenance
Snohomish	44	5132561	5351	Unocal SS 4165	SNOHOMISH	4	Cleanup Started	2/20/1998	Leaking Underground Storage Tanks
Spokane	3	14814712	8059	2GO TESORO 62148	SPOKANE	3	Cleanup Complete- Active O&M/Monitoring	8/21/2012	Leaking Underground Storage Tanks
Spokane	3	670	1138	ALASKA STEEL & SUPPLY	SPOKANE	4	Awaiting Cleanup	2/15/1991	Salvage Yards
Spokane	3	627	1133	Aluminum Recycling Corp	SPOKANE	2	Construction Complete- Performance Monitoring	8/27/1991	Smelters & Foundries
Spokane	3	31739484	3512	Avista Corp Spokane Service Center	SPOKANE	5	Awaiting Cleanup	8/18/1998	Vehicle & Equipment Maintenance
Spokane	3	45389238	3233	Becks Radiator Shop	SPOKANE	4	Awaiting Cleanup	2/16/2011	Vehicle & Equipment Maintenance
Spokane	3	20894	2829	BN SF RR BUNKER C SPILL AREA	SPOKANE	5	Awaiting Cleanup	2/17/1998	Bulk Fuel Storage and Handling
Spokane	3	737	913	BNRR TAYLOR EDWARDS A	SPOKANE	3	Cleanup Started	8/14/2009	Smelters & Foundries
Spokane	3	736	780	BNRR TAYLOR EDWARDS Whse	SPOKANE	3	Cleanup Complete- Active O&M/Monitoring	2/17/1998	Smelters & Foundries
Spokane	3	960924	1371	BNSF Hillyard Lead Soil Site	SPOKANE	1	Cleanup Started	8/29/2003	Bulk Fuel Storage and Handling
Spokane	3	676	1318	BNSF PARKWATER RAILYARD	SPOKANE	3	Cleanup Started	2/20/1996	Bulk Fuel Storage and Handling
Spokane	3	98615712	3243	BNSF Railway Black Tank Property	SPOKANE	3	Cleanup Started	2/27/2001	Bulk Fuel Storage and Handling
Spokane	3	639	1805	BURLINGTON NORTHERN HILLYD	SPOKANE	4	Awaiting Cleanup	8/27/1991	Leaking Underground Storage Tanks
Spokane	3	71713561	6550	CARNATION DAIRIES SPOKANE	SPOKANE	5	Cleanup Started	2/15/2013	Leaking Underground Storage Tanks
Spokane	3	723	64	CITY OPERATIONS COMPLEX	SPOKANE	3	Awaiting Cleanup	2/20/1996	Vehicle & Equipment Maintenance

County	Leg Dist	FSID	CSID	Cleanup Site Name	City	Rank	Site Status	Date Added to HSL	Site Description / Source of Contamination / Category
Spokane	3	650	1023	City Parcel	SPOKANE	2	Cleanup Started	8/31/1999	Salvage Yards
Spokane	3	746	4966	DIVINE 11 MIDCITY	SPOKANE	5	Cleanup Started	2/27/2012	Leaking Underground Storage Tanks
Spokane	3	630	1082	General Electric Co	SPOKANE	0	Construction Complete- Performance Monitoring	9/10/1990	Manufactured Gas; Power Generation
Spokane	3	28624855	8593	GREYHOUND LINES INC SPOKANE	SPOKANE	5	Cleanup Started	8/12/2014	Leaking Underground Storage Tanks
Spokane	3	84461527	3509	HAMILTON STREET BRIDGE SITE	SPOKANE	3	Construction Complete- Performance Monitoring	8/17/1992	Manufactured Gas; Power Generation
Spokane	3	687	1234	KOCH MATERIALS TRENT AVE	SPOKANE	3	Cleanup Started	8/17/1992	Bulk Fuel Storage and Handling
Spokane	3	2539137	3281	Saltys at the Falls Former	SPOKANE	5	Awaiting Cleanup	8/17/2004	Landfills and Hazardous Waste Facilities
Spokane	3	16655424	3229	SemMaterials LP Spokane	SPOKANE	3	Cleanup Started	2/21/1995	Bulk Fuel Storage and Handling, Misc Industrial & Commercial Activities
Spokane	3	691	4959	SICILIA TRUCKING	SPOKANE	3	Cleanup Started	2/23/1993	Leaking Underground Storage Tanks
Spokane	3	683	1187	SIRTI	SPOKANE	5	Awaiting Cleanup	2/18/1997	Misc Industrial & Commercial Activities
Spokane	3	4235787	3217	Spokane City Central Park Maintenance Pro	SPOKANE	5	Cleanup Started	2/27/2012	Misc Industrial & Commercial Activities
Spokane	3	674	1225	SPOKANE FIRE DEPT TRAINING FAC	SPOKANE	3	Cleanup Started	3/8/1994	Other
Spokane	3	9706420	2393	SPOKANE INTL RR MAINTENANCE FAC	SPOKANE	5	Awaiting Cleanup	8/18/2010	Bulk Fuel Storage and Handling
Spokane	3	125	2875	SPOKANE JUNK YARD	SPOKANE	0	Tracked by EPA	2/15/1991	Salvage Yards
Spokane	3	12835	1340	Sprague Pest Control	SPOKANE	3	Awaiting Cleanup	8/19/1997	Pesticide Handling
Spokane	3	79536166	10563	WARREN LITTLE LUND BLDG	SPOKANE	3	Cleanup Started	8/20/2012	Leaking Underground Storage Tanks
Spokane	4	628	1081	Aluminum Recycling Trentwood	Spokane Valley	2	Cleanup Started	2/8/2008	Smelters & Foundries
Spokane	4	629	1268	ARGONNE ROAD	SPOKANE VALLEY	3	Cleanup Started	8/31/1990	Agricultural & Forestry Operations
Spokane	4	638	1134	BJ CARNEY & Co	SPOKANE	3	Cleanup Started	8/27/1991	Wood Treatment
Spokane	4	16113296	8120	BJS MUFFLER SHOP	SPOKANE	5	Cleanup Started	7/3/2014	Leaking Underground Storage Tanks
Spokane	4	110	3035	COLBERT LANDFILL	SPOKANE	0	Cleanup Complete- Active O&M/Monitoring	2/22/1995	Landfills and Hazardous Waste Facilities

County	Leg Dist	FSID	CSID	Cleanup Site Name	City	Rank	Site Status	Date Added to HSL	Site Description / Source of Contamination / Category
Spokane	4	631	1019	Greenacres Landfill	LIBERTY LAKE	0	Construction Complete- Performance Monitoring	9/10/1990	Landfills and Hazardous Waste Facilities
Spokane	4	645	1135	HEGLAR KRONQUIST	SPOKANE	2	Construction Complete- Performance Monitoring	8/23/2006	Smelters & Foundries
Spokane	4	52126416	4580	HOLCIM INC	SPOKANE VALLEY	1	Cleanup Started	8/14/2009	Landfills and Hazardous Waste Facilities
Spokane	4	53481373	7093	Kaiser Aluminum & Chemical Corporation	SPOKANE	2	Cleanup Started	8/28/2001	Smelters & Foundries
Spokane	4	756	4	Minit Lube Cesspool	SPOKANE	5	Awaiting Cleanup	8/19/1997	Vehicle & Equipment Maintenance
Spokane	4	1740049	2044	Progress Elementary	VERADALE	3	Cleanup Complete- Active O&M/Monitoring	8/23/2006	Agricultural & Forestry Operations
Spokane	4	1740049	12179	Progress Elementary Undeveloped Land	VERADALE	3	Awaiting Cleanup	8/23/2006	Agricultural & Forestry Operations
Spokane	4	755	87	UPRR FANCHER RD E	SPOKANE	3	Awaiting Cleanup	2/17/1998	Vehicle & Equipment Maintenance
Spokane	4	697	1422	VESTAL JOBBER MANUFACTURING CO	SPOKANE	3	Awaiting Cleanup	2/20/1996	Leaking Underground Storage Tanks
Spokane	6	63162186	674	Cheney Super Stop Lots 8 & 9	CHENEY	3	Cleanup Started	2/27/2001	Leaking Underground Storage Tanks
Spokane	6	671	1809	FOUR LAKES TIRE FIRE FLTF	FOUR LAKES	5	Awaiting Cleanup	8/27/1991	Landfills and Hazardous Waste Facilities
Spokane	6	21455	2451	GEIGER HEIGHTS HOUSING AREA	SPOKANE	5	Cleanup Started	8/19/1997	Other
Spokane	6	88198717	6808	HILLTOP CONOCO & GROCERY	SPOKANE	5	Cleanup Started	8/14/2009	Leaking Underground Storage Tanks
Spokane	6	648	1022	MARSHALL LANDFILL	MARSHALL	4	Awaiting Cleanup	8/31/1990	Landfills and Hazardous Waste Facilities
Spokane	6	111	2500	Northside Landfill	SPOKANE	0	Cleanup Complete- Active O&M/Monitoring	9/10/1990	Landfills and Hazardous Waste Facilities
Spokane	6	57551268	11783	QWIK STOP 634	CHENEY	3	Cleanup Started	8/21/2013	Leaking Underground Storage Tanks
Spokane	6	19894	1835	SPOKANE ANG STA SWAMP DUMP	SPOKANE	2	Cleanup Started	8/19/1997	Landfills and Hazardous Waste Facilities
Spokane	6	7114348	1479	SPOKANE COUNTY MOTORSPORT PARK	AIRWAY HEIGHTS	2	Cleanup Started	12/31/2008	Vehicle & Equipment Maintenance
Spokane	6	59798911	6358	SUNSET FOOD MART	SPOKANE	5	Cleanup Started	2/17/2010	Leaking Underground Storage Tanks

County	Leg Dist	FSID	CSID	Cleanup Site Name	City	Rank	Site Status	Date Added to HSL	Site Description / Source of Contamination / Category
Spokane	6	68473329	10163	TEXACO 605	SPOKANE	3	Cleanup Started	6/27/2014	Leaking Underground Storage Tanks
Spokane	6	112	3036	US AF FAIRCHILD AFB	SPOKANE	0	Cleanup Started	9/10/1990	Vehicle & Equipment Maintenance
Spokane	6	113	2376	US AF FAIRCHILD CRAIG RD LDFL	SPOKANE	0	Construction Complete- Performance Monitoring	2/22/1995	Landfills and Hazardous Waste Facilities
Spokane	6	98726688	11326	US WEST MORAN CENTRAL OFFICE	SPOKANE	5	Cleanup Started	2/13/2014	Leaking Underground Storage Tanks
Spokane	6	661	1271	USAAC GEIGER FIELD GF001	SPOKANE	2	Cleanup Started	8/17/1992	Military Facilities; Munitions Related
Spokane	6	663	1137	USAAC GEIGER FIELD GF003	SPOKANE	5	Cleanup Started	8/17/1992	Military Facilities; Munitions Related
Spokane	6	664	1233	USAAC GEIGER FIELD GF004	SPOKANE	3	Cleanup Started	8/17/1992	Military Facilities; Munitions Related
Spokane	6	665	1149	USAAC GEIGER FIELD GF005	SPOKANE	4	Awaiting Cleanup	8/17/1992	Military Facilities; Munitions Related
Spokane	6	666	1185	USAAC GEIGER FIELD GF006	SPOKANE	3	Cleanup Started	8/17/1992	Military Facilities; Munitions Related
Spokane	6	114	2283	USAF FAFB PR1	SPOKANE	0	Cleanup Started	9/10/1990	Landfills and Hazardous Waste Facilities
Spokane	6	122	2874	USAF FAFB PR1 FT 1	SPOKANE	0	Construction Complete- Performance Monitoring	2/22/1995	Chemical & Paint Manuf. & Distribution
Spokane	6	118	2501	USAF FAFB PR1 LTM	SPOKANE	0	Cleanup Complete- Active O&M/Monitoring	2/22/1995	Landfills and Hazardous Waste Facilities
Spokane	6	120	2679	USAF FAFB PR1 PS 2	SPOKANE	0	Construction Complete- Performance Monitoring	2/22/1995	Military Facilities; Munitions Related
Spokane	6	123	2303	USAF FAFB PR1 WW 1	SPOKANE	0	Cleanup Complete- Active O&M/Monitoring	2/22/1995	Misc Industrial & Commercial Activities
Spokane	6	115	2377	USAF FAFB PR2	SPOKANE	0	Cleanup Complete- Active O&M/Monitoring	2/22/1995	Vehicle & Equipment Maintenance
Spokane	6	58757186	3010	USAF FAFB PR2 PS1	SPOKANE	0	Construction Complete- Performance Monitoring	2/22/1995	Vehicle & Equipment Maintenance
Spokane	6	116	2284	USAF FAFB PR3	SPOKANE	0	Cleanup Started	2/22/1995	Vehicle & Equipment Maintenance

County	Leg Dist	FSID	CSID	Cleanup Site Name	City	Rank	Site Status	Date Added to HSL	Site Description / Source of Contamination / Category
Spokane	6	685	1188	WA AIR NATIONAL GUARD SPOKANE ELECTRIC	SPOKANE	3	Cleanup Started	3/8/1994	Military Facilities; Munitions Related
Spokane	6	26770	2697	WA NATIONAL GUARD FOUR LAKES	FAIRCHILD AFB	5	Cleanup Started	8/19/1997	Bulk Fuel Storage and Handling
Spokane	6	89233269	3528	West Plains Groundwater Contam Area	AIRWAY HEIGHTS	3	Awaiting Cleanup	8/28/2001	Other
Spokane	6	15488433	2084	Yellowstone Pipeline Co Fairchild Del Fa	SPOKANE	3	Cleanup Started	8/27/2002	Bulk Fuel Storage and Handling
Spokane	7	3	2901	CDC Mead LLC	MEAD	0	Cleanup Started	9/10/1990	Smelters & Foundries
Spokane	7	21329	3181	Nine Mile Falls Campground	NINE MILE FALLS	5	Awaiting Cleanup	8/21/2013	Landfills and Hazardous Waste Facilities
Spokane	7	667	1150	North Market St	SPOKANE	0	Construction Complete- Performance Monitoring	9/10/1990	Bulk Fuel Storage and Handling
Spokane	7	668	1186	North Market St BN	SPOKANE	0	Cleanup Complete- Active O&M/Monitoring	9/10/1990	Bulk Fuel Storage and Handling
Spokane	7	738	3	SPOKANE CO WATER DIST 3	MEAD	2	Awaiting Cleanup	2/25/2003	Agricultural & Forestry Operations
Spokane	7	702	1141	URM Stores Inc	SPOKANE	5	Awaiting Cleanup	3/8/1994	Leaking Underground Storage Tanks
Spokane	7	654	1270	US DOE BPA Bell Maintenance HQ	MEAD	3	Cleanup Started	3/8/1994	Manufactured Gas; Power Generation
Spokane	9	633	1020	Mica Landfill	MICA	0	Cleanup Complete- Active O&M/Monitoring	9/10/1990	Landfills and Hazardous Waste Facilities
Spokane	9	8808522	3225	Plaza Grange Supply	PLAZA	5	Awaiting Cleanup	12/18/2003	Bulk Fuel Storage and Handling
Spokane	9	751	4968	ROCKFORD GRAIN GRWRS ROCKFORD	ROCKFORD	5	Construction Complete- Performance Monitoring	2/18/1997	Leaking Underground Storage Tanks
Spokane	9	735	43	UPRR TEKOA LINE SEGMENT 1	LATAH	5	Awaiting Cleanup	8/20/1996	Mining & Drilling
Spokane	9	656	1223	WESTERN FARM SERVICE INC LATAH HWY 27	LATAH	5	Cleanup Started	8/12/2004	Pesticide Handling
Stevens	7	6936654	12339	Avista Utilities Kettle Falls	KETTLE FALLS	5	Cleanup Started	8/8/2014	Bulk Fuel Storage and Handling
Stevens	7	62592393	9934	BOISE CASCADE PLYWOOD PLANT	KETTLE FALLS	5	Cleanup Started	11/10/2014	Wood Products Manufacturing
Stevens	7	2082586	4778	BONANZA MINE LOWER MINE	EVANS	4	Awaiting Cleanup	8/3/2007	Mining & Drilling

County	Leg Dist	FSID	CSID	Cleanup Site Name	City	Rank	Site Status	Date Added to HSL	Site Description / Source of Contamination / Category
Stevens	7	6827492	4307	BONANZA MINE UPPER MINE	EVANS	4	Awaiting Cleanup	8/3/2007	Mining & Drilling
Stevens	7	768	23	CARLSON DISTRIBUTING Co	COLVILLE	5	Awaiting Cleanup	8/28/2003	Bulk Fuel Storage and Handling
Stevens	7	9125918	4794	CLAYTON BULK PLANT	CLAYTON	3	Awaiting Cleanup	2/21/2007	Bulk Fuel Storage and Handling
Stevens	7	765	46	COLVILLE POST & POLES	COLVILLE	3	Cleanup Started	3/3/1994	Other
Stevens	7	29392677	8618	DAWSON TRUCKING INC	VALLEY	5	Cleanup Started	2/27/2012	Leaking Underground Storage Tanks
Stevens	7	27427285	8542	FRUITLAND SERVICE	FRUITLAND	5	Cleanup Started	1/27/2015	Leaking Underground Storage Tanks
Stevens	7	99472564	4452	GULL INDUSTRIES INC CHEWELAH	CHEWELAH	5	Awaiting Cleanup	8/18/2010	Leaking Underground Storage Tanks
Stevens	7	98728759	6991	HARTMAN OIL INC	COLVILLE	3	Construction Complete- Performance Monitoring	2/16/2011	Leaking Underground Storage Tanks
Stevens	7	23435853	8375	J & P'S SERVICE	VALLEY	3	Cleanup Started	2/1/2013	Leaking Underground Storage Tanks
Stevens	7	762	88	L Bar Site Northwest Alloys	CHEWELAH	4	Construction Complete- Performance Monitoring	3/8/1994	Smelters & Foundries
Stevens	7	767	47	LeRoi Co Smelter	NORTHPORT	1	Cleanup Complete- Active O&M/Monitoring	8/22/1995	Smelters & Foundries
Stevens	7	764	89	TELEPHONE UTILITIES CORP	CHEWELAH	5	Awaiting Cleanup	2/27/2012	Leaking Underground Storage Tanks
Stevens	7	1554858	461	VAN STONE MINE	COLVILLE	1	Awaiting Cleanup	2/21/2007	Mining & Drilling
Stevens	7	49354234	9440	WHITTEN OIL 1	COLVILLE	4	Cleanup Started	8/21/2013	Leaking Underground Storage Tanks
Thurston	2	1404	168	PATTISON LAKE EDB	LACEY	2	Cleanup Started	9/10/1990	Agricultural & Forestry Operations
Thurston	2	75957582	6636	TANGLEWILDE CHEVRON	OLYMPIA	3	Cleanup Started	1/15/2013	Leaking Underground Storage Tanks
Thurston	2	1386	5033	The Ostrom Co	LACEY	1	Cleanup Started	6/29/2010	Leaking Underground Storage Tanks
Thurston	2	6802078	4645	VALENTINE FYRST PROPERTY	YELM	5	Awaiting Cleanup	1/19/2005	Leaking Underground Storage Tanks
Thurston	2	1387	724	Weyerhaeuser Co Box Plant	OLYMPIA	4	Cleanup Started	3/12/1991	Leaking Underground Storage Tanks
Thurston	20	33626892	1127	17936 LITTLEROCK ROAD SE DRUG LAB	ROCHESTER	4	Awaiting Cleanup	8/30/2002	Landfills and Hazardous Waste Facilities
Thurston	20	1391	754	CITIFOR Inc	OLYMPIA	2	Cleanup Started	2/25/2002	Military Facilities; Munitions Related
Thurston	20	6899	11662	FABER & SONS RECYCLING ROCHESTER	ROCHESTER	1	Awaiting Cleanup	1/28/2013	Salvage Yards
Thurston	20	79261422	10554	JACK WILMARTH TRIANGLE GENERAL STORE	ROCHESTER	2	Awaiting Cleanup	2/13/2012	Leaking Underground Storage Tanks

County	Leg Dist	FSID	CSID	Cleanup Site Name	City	Rank	Site Status	Date Added to HSL	Site Description / Source of Contamination / Category
Thurston	20	69859371	6534	MOS MINI MART	CENTRALIA	2	Cleanup Started	8/10/2009	Leaking Underground Storage Tanks
Thurston	20	25276751	2362	Olympic Pipe Line Co Olympia Station	RAINIER	2	Cleanup Started	7/21/2003	Bulk Fuel Storage and Handling
Thurston	20	6413759	3313	PSE Blumaer Substation	TENINO	5	Awaiting Cleanup	6/30/2004	Manufactured Gas; Power Generation
Thurston	20	70971197	10223	PUGET SOUND POWER & LIGHT (TENINO BLUMEAR SUBSTATION)	TENINO	3	Awaiting Cleanup	8/16/2011	Leaking Underground Storage Tanks
Thurston	20	74873833	6620	TENINO CORNER GROCERY	TENINO	2	Cleanup Started	7/21/2003	Leaking Underground Storage Tanks
Thurston	22	7496337	496	1203 EDISON ST NE	OLYMPIA	5	Cleanup Started	1/27/2006	Leaking Underground Storage Tanks
Thurston	22	2700509	2917	1515 Division Nursery	OLYMPIA	2	Cleanup Started	10/15/2014	Pesticide Handling
Thurston	22	5465157	5366	7 ELEVEN FOOD STORE 230325983H	OLYMPIA	3	Cleanup Started	6/17/2015	Leaking Underground Storage Tanks
Thurston	22	4877728	1419	8TH & CAPITOL INVESTIGATION	OLYMPIA	3	Awaiting Cleanup	10/30/2007	Other
Thurston	22	1851774	7451	ARCO 4435	LACEY	3	Cleanup Started	8/16/2011	Leaking Underground Storage Tanks
Thurston	22	89216524	6823	ARNOLDS TEXACO SERVICE	OLYMPIA	3	Cleanup Started	8/27/2013	Leaking Underground Storage Tanks
Thurston	22	69923242	4076	BMT NORTHWEST AKA RELIABLE STEEL	OLYMPIA	1	Cleanup Started	11/30/2007	Metal Works
Thurston	22	3749	223	BOULEVARD NURSERY	OLYMPIA	2	Awaiting Cleanup	1/16/2013	Agricultural & Forestry Operations
Thurston	22	35797926	4150	BRIGGS NURSERY	OLYMPIA	2	Cleanup Started	7/6/2004	Agricultural & Forestry Operations
Thurston	22	1158414	1374	CAPITAL CITY STUDIOS	OLYMPIA	3	Awaiting Cleanup	6/11/2008	Vehicle & Equipment Maintenance
Thurston	22	77633313	10492	CAPITAL PLUMBING AND HEATING	OLYMPIA	2	Cleanup Started	7/8/2014	Leaking Underground Storage Tanks
Thurston	22	1385	723	CASCADE POLE INC MCFARLAND	OLYMPIA	1	Construction Complete- Performance Monitoring	9/10/1990	Wood Products Manufacturing
Thurston	22	4081	1445	CLARKE RESIDENCE	OLYMPIA	5	Awaiting Cleanup	1/25/2010	Leaking Underground Storage Tanks
Thurston	22	5717399	7662	Diamond Parking Lot-Chevron 9- 0292	OLYMPIA	3	Cleanup Started	8/16/2011	Leaking Underground Storage Tanks
Thurston	22	5785176	407	EAST BAY REDEVELOPMENT	OLYMPIA	2	Cleanup Started	7/24/2008	Wood Products Manufacturing
Thurston	22	14214153	852	Eastside Laundry Allisons Norge Village	OLYMPIA	3	Cleanup Started	8/27/2002	Dry Cleaners
Thurston	22	9868921	2397	EIGHTH AVENUE PARK	OLYMPIA	3	Cleanup Started	12/17/2014	Agricultural and Forestry Operations
Thurston	22	4267	11658	FRANKS PROPERTY	TUMWATER	1	Awaiting Cleanup	1/16/2013	Landfills and Hazardous Waste Facilities
Thurston	22	12548811	3098	HANDY PANTRY	OLYMPIA	3	Awaiting Cleanup	8/27/2013	Leaking Underground Storage Tanks

Washington State Department of Ecology

County	Leg Dist	FSID	CSID	Cleanup Site Name	City	Rank	Site Status	Date Added to HSL	Site Description / Source of Contamination / Category
Thurston	22	4017323	3942	HAUMANN PROPERTY	OLYMPIA	4	Awaiting Cleanup	10/29/2008	Leaking Underground Storage Tanks
Thurston	22	19341958	635	Howards Cleaners	LACEY	1	Awaiting Cleanup	1/25/2010	Dry Cleaners
Thurston	22	1436	4240	INDUSTRIAL PETROLEUM DISTRIBUTORS	OLYMPIA	1	Cleanup Started	8/15/1998	Bulk Fuel Storage and Handling
Thurston	22	17891797	8189	INTERCITY TRANSIT/TREASURE CHEST	OLYMPIA	3	Cleanup Started	12/9/2013	Leaking Underground Storage Tanks
Thurston	22	32538917	8713	JACKPOT STATION 371	OLYMPIA	3	Cleanup Started	2/13/2012	Leaking Underground Storage Tanks
Thurston	22	13693544	7996	JACKS AUTO REPAIR	OLYMPIA	5	Cleanup Started	12/27/2013	Leaking Underground Storage Tanks
Thurston	22	81599862	6705	Jiffy Lube 2071	LACEY	3	Cleanup Started	8/11/2005	Leaking Underground Storage Tanks
Thurston	22	51544116	9502	KENS TIRE	OLYMPIA	3	Cleanup Started	2/14/2012	Leaking Underground Storage Tanks
Thurston	22	54596735	6259	LACEY FOOD MART	LACEY	3	Cleanup Started	12/31/2007	Leaking Underground Storage Tanks
Thurston	22	1416	279	LACEY LAUNDROMAT	LACEY	1	Cleanup Started	2/25/1992	Dry Cleaners
Thurston	22	1411	295	LACEY VALVE GRINDING	LACEY	3	Awaiting Cleanup	2/25/1992	Vehicle & Equipment Maintenance
Thurston	22	16611	1764	LOTT CONSTRUCTION PROJECT ROW MARTIN WAY	LACEY	2	Awaiting Cleanup	6/25/2015	Other
Thurston	22	66969124	10110	MCMAHANS FURNITURE	OLYMPIA	3	Awaiting Cleanup	2/14/2012	Leaking Underground Storage Tanks
Thurston	22	25489377	5771	MJMG GROUP LLC	OLYMPIA	3	Cleanup Started	1/14/2007	Leaking Underground Storage Tanks
Thurston	22	99585196	11363	OLD TUMWATER CITY HALL/2ND AVE	TUMWATER	3	Cleanup Started	1/9/2014	Leaking Underground Storage Tanks
Thurston	22	28161364	8573	OLYMPIA CITY OF HERITAGE PARK	OLYMPIA	3	Cleanup Started	1/26/2015	Leaking Underground Storage Tanks
Thurston	22	87114236	10884	OLYMPIA CITY OF MILLER CENTRAL	OLYMPIA	3	Awaiting Cleanup	2/14/2012	Leaking Underground Storage Tanks
Thurston	22	61129672	3899	OLYMPIA CITY PUBLIC WORKS 7TH AVE	OLYMPIA	5	Awaiting Cleanup	8/1/2005	Vehicle & Equipment Maintenance
Thurston	22	31651436	3608	OLYMPIA CITY SEWER PUMP STATION	OLYMPIA	5	Cleanup Started	7/25/2006	Bulk Fuel Storage and Handling
Thurston	22	1446	4722	Olympia Dry Cleaners	OLYMPIA	2	Cleanup Started	7/16/1998	Dry Cleaners
Thurston	22	32728866	8725	OLYMPIA SCHOOL DISTRICT BUS BARN	OLYMPIA	2	Cleanup Started	1/15/2013	Leaking Underground Storage Tanks
Thurston	22	11334	1284	PACIFIC PRIDE MARVIN RD	OLYMPIA	2	Awaiting Cleanup	1/25/2010	Leaking Underground Storage Tanks
Thurston	22	55237647	4616	PALERMO WELLFIELD	TUMWATER	0	Construction Complete- Performance Monitoring	8/19/1997	Dry Cleaners

County	Leg Dist	FSID	CSID	Cleanup Site Name	City	Rank	Site Status	Date Added to HSL	Site Description / Source of Contamination / Category
Thurston	22	39211944	6017	PERFORMANCE CORNER	OLYMPIA	3	Cleanup Started	8/10/2009	Leaking Underground Storage Tanks
Thurston	22	62357433	2554	PHO OLYMPIA RESTAURANT UTILITY POLE	OLYMPIA	5	Awaiting Cleanup	8/8/2002	Leaking Underground Storage Tanks
Thurston	22	69986581	6535	PIT STOP OLYMPIA	OLYMPIA	2	Cleanup Started	8/21/2001	Leaking Underground Storage Tanks
Thurston	22	38982928	6011	PREMIER AUTO DETAIL	OLYMPIA	3	Cleanup Started	8/10/2009	Leaking Underground Storage Tanks
Thurston	22	1443	4809	PUGET POWER ELD INLET SUBSTATION	OLYMPIA	3	Awaiting Cleanup	8/20/1996	Manufactured Gas; Power Generation
Thurston	22	1394	147	PUGET SOUND POWER & LIGHT	OLYMPIA	5	Awaiting Cleanup	8/27/1991	Manufactured Gas; Power Generation
Thurston	22	94656838	4228	SOLID WOOD INC	OLYMPIA	2	Cleanup Started	6/11/2008	Wood Products Manufacturing
Thurston	22	38893366	1502	STOP N GO	OLYMPIA	3	Cleanup Started	12/14/2006	Vehicle & Equipment Maintenance
Thurston	22	3567929	5323	Taco Bell/ Former CHEVRON 96801	LACEY	2	Cleanup Started	5/6/2015	Leaking Underground Storage Tanks
Thurston	22	24971643	2324	Tacoma Smelter Plume Thurston County	NULL	0	Cleanup Started	8/20/2009	Smelters & Foundries
Thurston	22	4637	11531	TUMWATER FALLS PARK RECLAIMED WATER LINES	TUMWATER	2	Awaiting Cleanup	8/27/2013	Wood Products Manufacturing
Thurston	22	99997001	4488	UNION OIL STATION	OLYMPIA	3	Awaiting Cleanup	1/16/2013	Leaking Underground Storage Tanks
Thurston	22	1439	5044	UNOCAL SERVICE STATION 0266	OLYMPIA	3	Cleanup Started	1/25/2008	Leaking Underground Storage Tanks
Thurston	22	12971522	7969	WA GRANGE PARKING LOT CHEVRON	OLYMPIA	3	Cleanup Started	8/16/2011	Leaking Underground Storage Tanks
Thurston	22	46541472	9320	WA ST CB&G STEAMPLANT	OLYMPIA	5	Cleanup Started	2/13/2012	Leaking Underground Storage Tanks
Thurston	22	19107	1832	WA STATE DEPT INFORMATION SVCS OFFICE BLDG	OLYMPIA	3	Awaiting Cleanup	1/8/2014	Leaking Underground Storage Tanks
Thurston	22	1429	4093	WAREHOUSE ONE PORT	OLYMPIA	5	Awaiting Cleanup	8/18/1999	Vehicle & Equipment Maintenance
Thurston	22	1425	4807	WEST OLYMPIA LANDFILL FORMER	OLYMPIA	4	Cleanup Started	10/14/1992	Landfills and Hazardous Waste Facilities
Thurston	22	4470	11599	Westfield Capital Mall Former Mervyns	OLYMPIA	5	Awaiting Cleanup	2/14/2012	Vehicle & Equipment Maintenance
Thurston	35	95968867	11229	ASTRO WESTERN 617	OLYMPIA	2	Cleanup Started	8/16/2011	Leaking Underground Storage Tanks
Thurston	35	1420	5037	BLACK LAKE GROCERY	OLYMPIA	2	Cleanup Started	8/25/1992	Leaking Underground Storage Tanks
Thurston	35	6649361	4243	BUCKEYE COURT GASOLINE SPILL	OLYMPIA	1	Awaiting Cleanup	2/2/2006	Spills
Thurston	35	20682	2423	Carlyon Beach Homeowners Shop	OLYMPIA	5	Awaiting Cleanup	1/28/2013	Spills

County	Leg Dist	FSID	CSID	Cleanup Site Name	City	Rank	Site Status	Date Added to HSL	Site Description / Source of Contamination / Category
Thurston	35	1388	662	CEDAR CREEK CORRECTIONS DNR	LITTLEROCK	2	Awaiting Cleanup	9/10/1990	Leaking Underground Storage Tanks
Thurston	35	243	158	EDB 1 THURSTON COUNTY	OLYMPIA	2	Awaiting Cleanup	2/22/1995	Agricultural & Forestry Operations
Thurston	35	58655568	7103	EVERGREEN SHORES GROCERY	OLYMPIA	2	Cleanup Started	8/8/2002	Leaking Underground Storage Tanks
Thurston	35	57665495	2120	JOHNS AUTO WRECKING	OLYMPIA	1	Cleanup Started	2/4/2004	Salvage Yards
Thurston	35	36199886	8875	LITTLEROCK GROCERY	LITTLEROCK	3	Cleanup Started	12/20/2013	Leaking Underground Storage Tanks
Thurston	35	45376764	6110	OLYMPIA CHEVRON - YELM HWY	OLYMPIA	3	Cleanup Started	12/26/2013	Leaking Underground Storage Tanks
Thurston	35	244	116	RESTOVER TRUCK STOP	OLYMPIA	3	Cleanup Started	2/22/1995	Leaking Underground Storage Tanks
Thurston	35	1401	691	RHODES CHEMICAL CO	ROCHESTER	3	Awaiting Cleanup	8/27/1991	Pesticide Handling
Thurston	35	1402	726	RHODES CHEMICAL CO BARN	ROCHESTER	3	Awaiting Cleanup	8/27/1991	Pesticide Handling
Thurston	35	37814287	8950	SUMMIT LAKE BP	OLYMPIA	2	Cleanup Started	2/14/2012	Leaking Underground Storage Tanks
Thurston	35	1437	4066	US WEST CAPITOL PEAK	OLYMPIA	5	Awaiting Cleanup	1/1/1997	Leaking Underground Storage Tanks
Thurston	35	6280479	3338	WA DNR TRIANGLE PIT	ROCHESTER	4	Awaiting Cleanup	6/30/2004	Military Facilities; Munitions Related
Thurston	35	8786341	3380	WA DNR WEBSTER NURSERY	TUMWATER	3	Construction Complete- Performance Monitoring	1/23/1999	Agricultural & Forestry Operations
Wahkiaku m	19	68575262	10171	WAHKIAKUM CO RD DEPT/SHOP 3	ROSBURG	3	Cleanup Started	5/27/2014	Leaking Underground Storage Tanks
Walla Walla	16	7848414	413	MUIRHEAD SALVAGE YARD	WALLA WALLA	4	Awaiting Cleanup	12/31/2008	Salvage Yards
Walla Walla	16	4853	224	PACIFICORP DELL AVE	WALLA WALLA	5	Awaiting Cleanup	8/27/2002	Manufactured Gas; Power Generation
Walla Walla	16	11293827	3956	Schwerin Concaves Walla Walla	WALLA WALLA	2	Cleanup Started	8/29/2000	Metal Works
Walla Walla	16	1367331	4121	Stubblefield Salvage Yard	WALLA WALLA	1	Cleanup Started	8/3/2007	Spills
Walla Walla	16	777	72	US WEST COMMUNICATIONS	WALLA WALLA	5	Cleanup Started	8/21/2013	Leaking Underground Storage Tanks
Walla Walla	16	779	4971	WA DOC WASHINGTON STATE PENITENTIARY	WALLA WALLA	3	Cleanup Started	8/22/1995	Landfills and Hazardous Waste Facilities
Walla Walla	16	769	916	WALLA WALLA FARMERS COOP	WALLA WALLA	1	Construction Complete-	8/31/1990	Pesticide Handling

County	Leg Dist	FSID	CSID	Cleanup Site Name	City	Rank	Site Status	Date Added to HSL	Site Description / Source of Contamination / Category
							Performance Monitoring		
Walla Walla	16	775	685	WHITMAN COLLEGE	WALLA WALLA	5	Awaiting Cleanup	8/22/1995	Leaking Underground Storage Tanks
Whatcom	40	2866	4607	Brooks Manufacturing Co	BELLINGHAM	5	Cleanup Started	2/20/1996	Misc Industrial & Commercial Activities
Whatcom	40	64254993	6428	Coca Cola Bottling Co of Wash Bellingham	BELLINGHAM	3	Cleanup Started	2/14/2011	Leaking Underground Storage Tanks
Whatcom	40	2913	220	CORNWALL AVENUE LANDFILL	BELLINGHAM	2	Cleanup Started	8/30/1992	Landfills and Hazardous Waste Facilities
Whatcom	40	2922	193	Harris Avenue Shipyard	BELLINGHAM	2	Cleanup Started	8/22/1995	Marine Services
Whatcom	40	2870	3928	RG HALEY INTL CORP	BELLINGHAM	3	Cleanup Started	8/25/1992	Wood Treatment
Whatcom	40	2865	4606	S State Street Manufactured Gas Plant	BELLINGHAM	1	Cleanup Started	8/27/1991	Manufactured Gas; Power Generation
Whatcom	40	6272758	7693	STARVIN SAMS 2	BELLINGHAM	5	Cleanup Started	4/30/2015	Leaking Underground Storage Tanks
Whatcom	40	13938973	8014	State Street Site Bellingham	BELLINGHAM	5	Cleanup Started	5/1/2015	Leaking Underground Storage Tanks
Whatcom	40	47652753	6154	SUDDEN VALLEY RESORT	BELLINGHAM	5	Cleanup Started	2/17/2009	Leaking Underground Storage Tanks
Whatcom	40	2897	828	SUNSHINE CLEANERS	BELLINGHAM	2	Cleanup Started	8/25/1992	Dry Cleaners
Whatcom	40	2877	4510	Tollycraft Yachts Corp	BELLINGHAM	2	Awaiting Cleanup	8/25/1992	Misc Industrial & Commercial Activities
Whatcom	42	59526565	4181	A & H Auto Dismantlers	FERNDALE	5	Cleanup Started	7/25/2014	Salvage Yard
Whatcom	42	2881	216	Alaska Packers Association	BLAINE	3	Cleanup Started	2/6/2015	Leaking Underground Storage Tanks, Marine Services
Whatcom	42	1476961	237	ALS SALVAGE	BELLINGHAM	2	Cleanup Started	8/16/2006	Salvage Yards
Whatcom	42	36261687	3514	AMERICAN RECYCLING & MANUFACTURING	FERNDALE	3	Awaiting Cleanup	8/2/2002	Salvage Yards
Whatcom	42	68458243	3545	American Wood Treaters Inc USA	SUMAS	4	Cleanup Started	8/22/2005	Wood Treatment
Whatcom	42	2920	1443	B & B PAINT BENNETT DRIVE	BELLINGHAM	5	Awaiting Cleanup	2/27/2001	Chemical & Paint Manuf. & Distribution
Whatcom	42	7791293	411	BC CORP	BELLINGHAM	3	Awaiting Cleanup	8/14/2003	Landfills and Hazardous Waste Facilities
Whatcom	42	2900	104	BEACON BATTERY	CUSTER	5	Awaiting Cleanup	8/29/2000	Landfills and Hazardous Waste Facilities
Whatcom	42	2888	63	BLAINE MARINA Inc	BLAINE	3	Cleanup Started	8/28/2001	Bulk Fuel Storage and Handling
Whatcom	42	1579941	183	Blaine Shipyard	BLAINE	3	Cleanup Started	8/17/2006	Marine Services
Whatcom	42	71836357	1198	BURLINGTON NORTHERN RR ACME	ACME	4	Awaiting Cleanup	8/14/2003	Bulk Fuel Storage and Handling
Whatcom	42	43966326	6089	BURLINGTON NORTHERN RR BELLINGHAM NORTH	BELLINGHAM	5	Awaiting Cleanup	8/19/2008	Leaking Underground Storage Tanks
Whatcom	42	2864	3418	CENTRAL WATERFRONT	BELLINGHAM	2	Cleanup Started	8/22/1995	Bulk Fuel Storage and Handling

County	Leg Dist	FSID	CSID	Cleanup Site Name	City	Rank	Site Status	Date Added to HSL	Site Description / Source of Contamination / Category
Whatcom	42	2892	170	CHEVRON BELLINGHAM TERMINAL 100-1350	BELLINGHAM	2	Cleanup Started	2/17/1998	Bulk Fuel Storage and Handling
Whatcom	42	2911	1315	CHRIS V 8 SHOP	CUSTER	1	Awaiting Cleanup	8/28/2001	Vehicle & Equipment Maintenance
Whatcom	42	67117233	2125	COCKRELL PROPERTY	BELLINGHAM	3	Awaiting Cleanup	8/28/2001	Smelters & Foundries
Whatcom	42	2927	5205	COLONY WHARF	BELLINGHAM	4	Cleanup Started	2/17/1998	Wood Treatment
Whatcom	42	49669467	3488	DIABLO DAM	DIABLO	5	Awaiting Cleanup	8/14/2003	Vehicle & Equipment Maintenance
Whatcom	42	193	152	EDB 3 WHATCOM COUNTY AREA A	LYNDEN	3	Construction Complete- Performance Monitoring	2/22/1995	Agricultural & Forestry Operations
Whatcom	42	2883	945	FERNDALE 7 ELEVEN NO 20938	FERNDALE	3	Cleanup Started	7/6/2013	Leaking Underground Storage Tanks
Whatcom	42	2898	829	GEORGIA PACIFIC AIRPORT LANDFILL	BELLINGHAM	4	Awaiting Cleanup	8/27/1991	Landfills and Hazardous Waste Facilities
Whatcom	42	14	2279	Georgia Pacific West Bellingham	BELLINGHAM	5	Cleanup Started	9/10/1990	Wood Products Manufacturing
Whatcom	42	2899	2373	GP BIO TREATMENT LAGOON	BELLINGHAM	2	Awaiting Cleanup	9/10/1990	Wood Products Manufacturing
Whatcom	42	2925	253	HOLLY ST LANDFILL	BELLINGHAM	2	Construction Complete- Performance Monitoring	8/22/1995	Landfills and Hazardous Waste Facilities
Whatcom	42	2880472	2101	Lake Terrell Wildlife Area	FERNDALE	5	Cleanup Started	2/19/2009	Leaking Underground Storage Tanks
Whatcom	42	2893	102	Laurel Station	BELLINGHAM	1	Cleanup Started	2/28/1992	Bulk Fuel Storage and Handling
Whatcom	42	7551533	1046	Little Squalicum Park	BELLINGHAM	1	Cleanup Started	2/5/2004	Landfills and Hazardous Waste Facilities
Whatcom	42	95219425	11191	MANJIT'S MINI MART	BELLINGHAM	5	Cleanup Started	8/8/2011	Leaking Underground Storage Tanks
Whatcom	42	74391823	6607	MIDWAY CHEVRON & MINI MART	LYNDEN	3	Cleanup Started	8/8/2011	Leaking Underground Storage Tanks
Whatcom	42	7738468	887	Montgomerys Auto Wrecking	BELLINGHAM	2	Awaiting Cleanup	1/25/2007	Salvage Yards
Whatcom	42	9961698	1035	MT BAKER PRODUCTS INC	BELLINGHAM	4	Awaiting Cleanup	2/8/2002	Manufactured Gas; Power Generation
Whatcom	42	31548623	2611	Northwest Fuel Co	BELLINGHAM	3	Cleanup Started	8/19/2008	Bulk Fuel Storage and Handling
Whatcom	42	2917	173	NORTHWEST PIPELINE BELLINGHAM2	SUMAS	5	Awaiting Cleanup	2/27/2001	Bulk Fuel Storage and Handling
Whatcom	42	2878	3838	Northwest Pipeline GP Sumas C/S	SUMAS	3	Cleanup Started	2/27/2001	Bulk Fuel Storage and Handling
Whatcom	42	195	650	NW TRANSFORMER HARKNESS	EVERSON	0	Tracked by EPA	2/22/1995	Salvage Yards
Whatcom	42	194	619	NW TRANSFORMER MISSION POLE	EVERSON	0	Tracked by EPA	9/10/1990	Misc Industrial & Commercial Activities, Salvage Yards
Whatcom	42	2861	3926	OESER CO	BELLINGHAM	0	Tracked by EPA	8/27/1991	Wood Treatment

Washington State Department of Ecology

County	Leg Dist	FSID	CSID	Cleanup Site Name	City	Rank	Site Status	Date Added to HSL	Site Description / Source of Contamination / Category
Whatcom	42	2879	4608	OLIVINE CORP	BELLINGHAM	3	Awaiting Cleanup	8/2/2002	Landfills and Hazardous Waste Facilities
Whatcom	42	2928	174	OLIVINE CORP HILTON AVE	BELLINGHAM	3	Cleanup Started	2/17/1998	Mining & Drilling
Whatcom	42	21797146	4044	ONeil Property	BLAINE	3	Awaiting Cleanup	8/17/2006	Other
Whatcom	42	63414232	9965	PAISANO PIZZA	DEMING	5	Cleanup Started	8/8/2011	Leaking Underground Storage Tanks
Whatcom	42	2102240	4780	Price Cutter Cleaners	BELLINGHAM	5	Cleanup Started	1/23/2009	Dry Cleaners
Whatcom	42	2103926	4562	Roeder Ave Inactive Tank Farm	BELLINGHAM	3	Awaiting Cleanup	8/19/2008	Bulk Fuel Storage and Handling
Whatcom	42	3217596	2525	SEATTLE CITY LIGHT LINE SHACK	NEWHALEM	5	Awaiting Cleanup	8/8/2011	Misc Industrial & Commercial Activities
Whatcom	42	19292573	598	SLATER ROAD CAR CRUSHING SITE	BELLINGHAM	3	Awaiting Cleanup	1/24/2003	Salvage Yards
Whatcom	42	7083381	2221	Star Rd Property	FERNDALE	3	Awaiting Cleanup	8/19/2008	Leaking Underground Storage Tanks
Whatcom	42	54227486	9629	Starvin Sams ARCO 8	BELLINGHAM	3	Cleanup Started	5/1/2015	Leaking Underground Storage Tanks
Whatcom	42	98716497	11325	TANK N TOTE	BLAINE	5	Awaiting Cleanup	8/8/2011	Leaking Underground Storage Tanks
Whatcom	42	2885	169	THOMPSON PROPERTY	BELLINGHAM	5	Awaiting Cleanup	8/28/2001	Leaking Underground Storage Tanks
Whatcom	42	2919	950	TREOIL INDUSTRIES	FERNDALE	2	Awaiting Cleanup	2/27/2001	Agricultural & Forestry Operations
Whatcom	42	52229743	9532	WA DOT Mt Shuksan Maintenance	GLACIER	5	Cleanup Started	2/5/2015	Leaking Underground Storage Tanks
Whatcom	42	5738775	5378	WA DOT Parcel 1-14702	BELLINGHAM	2	Awaiting Cleanup	8/6/2007	Leaking Underground Storage Tanks
Whatcom	42	29583133	1785	Weldcraft Steel & Marine	BELLINGHAM	1	Cleanup Started	2/7/2002	Marine Services
Whatcom	42	66519819	2205	Westman Marine Inc	BLAINE	1	Cleanup Started	2/24/2004	Marine Services
Whatcom	42	2891	41	WHATCOM COUNTY PUBLIC WORKS G1 YARD	BELLINGHAM	3	Cleanup Started	8/22/1995	Vehicle & Equipment Maintenance
Whatcom	42	2899	219	WHATCOM WATERWAY	BELLINGHAM	1	Cleanup Started	8/30/1991	Wood Products Manufacturing
Whatcom	42	2901	947	WILDER LANDFILL	FERNDALE	1	Cleanup Started	8/15/1990	Landfills and Hazardous Waste Facilities
Whatcom	42	94899685	4229	Y ROAD LANDFILLS 1 & 2	BELLINGHAM	3	Awaiting Cleanup	2/2/2005	Landfills and Hazardous Waste Facilities
Whatcom	42	54298892	6248	YORKSTON OIL CO INC BELLINGHAM	BELLINGHAM	5	Awaiting Cleanup	8/6/2007	Leaking Underground Storage Tanks
Whitman	9	798	92	BNRR Bridge 270/4 Replacement	PULLMAN	3	Awaiting Cleanup	8/18/1998	Bulk Fuel Storage and Handling
Whitman	9	9768	1335	Crop Production Services Inc St John	SAINT JOHN	3	Awaiting Cleanup	2/18/2000	Pesticide Handling
Whitman	9	2932388	1466	Dusty Farm Cooperative	DUSTY	3	Cleanup Started	3/26/2002	Agricultural & Forestry Operations
Whitman	9	789	4974	ENDICOTT SCHOOL DIST	ENDICOTT	4	Cleanup Started	8/27/1991	Leaking Underground Storage Tanks
Whitman	9	788	8	GARFIELD SCHOOL DISTRICT 302	GARFIELD	3	Construction Complete-	8/27/1991	Leaking Underground Storage Tanks

County	Leg Dist	FSID	CSID	Cleanup Site Name	City	Rank	Site Status	Date Added to HSL	Site Description / Source of Contamination / Category
							Performance Monitoring		
Whitman	9	807	689	INLAND POWER & LIGHT SPILL	COLFAX	3	Awaiting Cleanup	2/16/1999	Manufactured Gas; Power Generation
Whitman	9	21984243	11557	NORTH COLFAX PETROLEUM CONTAMINATION SITE	COLFAX	3	Cleanup Started	8/3/2007	Leaking Underground Storage Tanks
Whitman	9	787	4973	PALOUSE PRODUCERS	PALOUSE	1	Construction Complete- Performance Monitoring	8/27/1991	Leaking Underground Storage Tanks
Whitman	9	801	50	UPRR TEKOA LINE SEGMENT 2	TEKOA	4	Awaiting Cleanup	8/31/1999	Mining & Drilling
Whitman	9	802	26	UPRR TEKOA LINE SEGMENT 3	TEKOA	5	Awaiting Cleanup	8/31/1999	Mining & Drilling
Whitman	9	803	919	UPRR TEKOA LINE SEGMENT 4	GARFIELD	5	Awaiting Cleanup	8/31/1999	Mining & Drilling
Whitman	9	804	787	UPRR TEKOA LINE SEGMENT 5	GARFIELD	4	Awaiting Cleanup	8/31/1999	Mining & Drilling
Whitman	9	805	1296	UPRR TEKOA LINE SEGMENT 6	COLFAX	4	Awaiting Cleanup	8/31/1999	Mining & Drilling
Whitman	9	808	816	WA WSU Fulmer Hall Crawlspace	PULLMAN	5	Awaiting Cleanup	8/18/1998	Misc Industrial & Commercial Activities
Whitman	9	786	785	WA WSU LANDFILL	PULLMAN	4	Awaiting Cleanup	8/31/1990	Landfills and Hazardous Waste Facilities
Whitman	9	797	786	WA WSU POWER PLANT OIL BULKING	PULLMAN	2	Cleanup Started	8/22/1995	Bulk Fuel Storage and Handling
Whitman	9	809	75	WA WSU ROAD PAINT SHOP	PULLMAN	3	Cleanup Started	2/16/1999	Chemical & Paint Manuf. & Distribution
Whitman	9	793	688	WA WSU SCRAP METAL YARD	PULLMAN	2	Cleanup Started	8/22/1995	Salvage Yards
Yakima	13	54181479	1666	Northwestern Fruit & Produce	SELAH	5	Awaiting Cleanup	2/20/2008	Agricultural & Forestry Operations
Yakima	14	22625296	4263	201 W YAKIMA AVE	YAKIMA	5	Cleanup Started	8/28/2001	Leaking Underground Storage Tanks
Yakima	14	479	3639	Agri-Tech Yakima Steel Fabricators	YAKIMA	2	Cleanup Started	7/31/1991	Pesticide Handling
Yakima	14	3464749	882	Apple Valley Elementary School	YAKIMA	3	Construction Complete- Performance Monitoring	1/31/2006	Agricultural & Forestry Operations
Yakima	14	476	4361	BAY CHEMICAL	YAKIMA	2	Construction Complete- Performance Monitoring	8/27/1991	Chemical & Paint Manuf. & Distribution
Yakima	14	458	4359	Cameron Yakima Inc	YAKIMA	1	Cleanup Complete- Active O&M/Monitoring	8/27/1991	Misc Industrial & Commercial Activities

County	Leg Dist	FSID	CSID	Cleanup Site Name	City	Rank	Site Status	Date Added to HSL	Site Description / Source of Contamination / Category
Yakima	14	459	3248	CMX Corp	YAKIMA	3	Cleanup Complete- Active O&M/Monitoring	8/27/1991	Misc Industrial & Commercial Activities
Yakima	14	498	7019	Consolidated Freightways	YAKIMA	4	Cleanup Started	3/12/1991	Leaking Underground Storage Tanks
Yakima	14	460	3755	Crop King / Woods Industries	YAKIMA	1	Cleanup Started	2/25/1992	Pesticide Handling
Yakima	14	554	1941	Fifth Wheel Truck Repair	YAKIMA	3	Cleanup Started	10/16/1996	Vehicle & Equipment Maintenance
Yakima	14	102	2677	FMC YAKIMA	YAKIMA	0	Tracked by EPA	9/10/1990	Pesticide Handling
Yakima	14	444	4194	Frank Wear Cleaners	YAKIMA	1	Cleanup Started	8/27/1991	Dry Cleaners
Yakima	14	510	4930	Haas Fruit Whse	YAKIMA	5	Awaiting Cleanup	8/23/2006	Leaking Underground Storage Tanks
Yakima	14	502	4927	Hahn Motor Company	YAKIMA	3	Cleanup Started	3/12/1991	Leaking Underground Storage Tanks
Yakima	14	533	1596	KERSHAW ORCHARD	GLEED/YAKIMA	5	Awaiting Cleanup	2/21/1995	Agricultural & Forestry Operations
Yakima	14	16374394	5597	Medic 1 Facility	YAKIMA	5	Awaiting Cleanup	7/31/1999	Leaking Underground Storage Tanks
Yakima	14	484	3400	NU WAY Cleaners Yakima	YAKIMA	1	Cleanup Complete- Active O&M/Monitoring	8/27/1991	Dry Cleaners
Yakima	14	505	4928	PIT STOP NACHES	NACHES	3	Cleanup Started	2/25/1992	Leaking Underground Storage Tanks
Yakima	14	455	3754	RAINIER PLASTICS CO	YAKIMA	3	Awaiting Cleanup	8/27/1991	Misc Industrial & Commercial Activities
Yakima	14	482	3399	Southgate Laundry	YAKIMA	3	Cleanup Started	8/27/1991	Dry Cleaners
Yakima	14	543	4944	Tidricks Quality Transmission Inc	YAKIMA	1	Cleanup Started	8/23/1994	Leaking Underground Storage Tanks
Yakima	14	548	1597	TONYS AUTO REPAIR	YAKIMA	1	Awaiting Cleanup	6/29/1996	Vehicle & Equipment Maintenance
Yakima	14	103	3034	US DA PESTICIDE LABORATORY	YAKIMA	0	Tracked by EPA	9/10/1990	Pesticide Handling
Yakima	14	545	4945	Washington Central Railroad Roundhouse	YAKIMA	1	Cleanup Started	12/31/1996	Bulk Fuel Storage and Handling
Yakima	14	569290	865	Whitney Elementary School	YAKIMA	3	Awaiting Cleanup	1/3/2007	Agricultural & Forestry Operations
Yakima	14	3227646	2251	Wilson Middle School	YAKIMA	3	Awaiting Cleanup	1/3/2007	Agricultural & Forestry Operations
Yakima	14	38245986	5993	Yakima Gull 1614	YAKIMA	3	Awaiting Cleanup	2/27/2001	Leaking Underground Storage Tanks
Yakima	14	445	3664	Yakima Valley Spray	YAKIMA	1	Cleanup Complete- Active O&M/Monitoring	8/27/1990	Pesticide Handling
Yakima	15	511	4931	Alders Chevron	Yakima	2	Cleanup Started	9/7/1993	Leaking Underground Storage Tanks
Yakima	15	5075703	1470	Barge Lincoln Elementary School	Yakima	3	Construction Complete-	1/3/2007	Agricultural & Forestry Operations

County	Leg Dist	FSID	CSID	Cleanup Site Name	City	Rank	Site Status	Date Added to HSL	Site Description / Source of Contamination / Category
							Performance Monitoring		
Yakima	15	17964725	4444	Bay Zinc Co Inc	Moxee	2	Construction Complete- Performance Monitoring	8/1/2002	Pesticide Handling
Yakima	15	504	3641	Bee Jay Scales	SUNNYSIDE	1	Cleanup Started	2/25/1992	Pesticide Handling
Yakima	15	92688321	2564	Bissell Distributing	YAKIMA	5	Cleanup Started	8/28/2001	Bulk Fuel Storage and Handling
Yakima	15	56531667	6304	Bleyhl Farm Service Sunnyside	SUNNYSIDE	3	Cleanup Started	7/19/2004	Leaking Underground Storage Tanks
Yakima	15	27377292	5800	Buena Labor Camp	BUENA	2	Cleanup Started	7/29/2013	Leaking Underground Storage Tanks
Yakima	15	4275364	3124	Bush Property	YAKIMA	5	Cleanup Started	7/31/1999	Leaking Underground Storage Tanks
Yakima	15	492	4925	CASCADE NATURAL GAS	SUNNYSIDE	1	Cleanup Started	8/27/1991	Leaking Underground Storage Tanks
Yakima	15	526	4936	Circle L	SUNNYSIDE	1	Cleanup Started	3/9/1993	Leaking Underground Storage Tanks
Yakima	15	451	3627	CLIFFS BATTERY SERVICE	SUNNYSIDE	4	Cleanup Started	2/25/1992	Salvage Yards
Yakima	15	503	4198	COMET TRAILER CORP	SELAH	1	Cleanup Started	2/25/1992	Bulk Fuel Storage and Handling
Yakima	15	10045	1253	EGLET SURPLUS	ZILLAH	4	Awaiting Cleanup	3/25/1996	Landfills and Hazardous Waste Facilities
Yakima	15	2774629	5297	Fred Dills Property	BUENA	2	Cleanup Started	7/29/2013	Leaking Underground Storage Tanks
Yakima	15	25977617	5778	FRY BUILDING	SUNNYSIDE	3	Awaiting Cleanup	7/19/2004	Leaking Underground Storage Tanks
Yakima	15	26981244	7073	Gearjammer Truck Plaza	UNION GAP	5	Cleanup Started	1/29/2004	Leaking Underground Storage Tanks
Yakima	15	28575673	5818	Gold Nugget Market	BUENA	5	Cleanup Started	12/26/2002	Leaking Underground Storage Tanks
Yakima	15	28575673	5818	Gold Nugget Market	BUENA	5	Cleanup Started	9/7/1993	Leaking Underground Storage Tanks
Yakima	15	91458995	6845	Grandview Market / Petrosun 1070	GRANDVIEW	2	Cleanup Started	8/13/2013	Leaking Underground Storage Tanks
Yakima	15	9465028	415	Hoover Elementary School	YAKIMA	3	Construction Complete- Performance Monitoring	1/3/2007	Agricultural & Forestry Operations
Yakima	15	1927	3853	Interstate 82 Exit 33A Yakima City Landfill	Yakima	5	Cleanup Started	8/19/1997	Landfills and Hazardous Waste Facilities
Yakima	15	468	4918	Johnnys Texaco	SUNNYSIDE	4	Cleanup Started	9/10/1990	Leaking Underground Storage Tanks
Yakima	15	473	4921	KELLOGGS KORNER	SUNNYSIDE	1	Cleanup Started	8/27/1991	Leaking Underground Storage Tanks
Yakima	15	535	2347	KELLY OIL	YAKIMA	3	Awaiting Cleanup	9/7/1993	Bulk Fuel Storage and Handling
Yakima	15	491	4924	La Rosita Bakery	SUNNYSIDE	2	Cleanup Started	8/27/1991	Leaking Underground Storage Tanks
Yakima	15	4171173	3347	LaBamba Restaurant	UNION GAP	2	Awaiting Cleanup	8/6/2008	Leaking Underground Storage Tanks

County	Leg Dist	FSID	CSID	Cleanup Site Name	City	Rank	Site Status	Date Added to HSL	Site Description / Source of Contamination / Category
Yakima	15	470	3667	Manhole 34	SUNNYSIDE	1	Cleanup Started	3/12/1991	Leaking Underground Storage Tanks
Yakima	15	42788675	6057	MOXEE POTW	MOXEE	3	Cleanup Started	6/11/2013	Leaking Underground Storage Tanks
Yakima	15	494	3759	Northwest Truck Repair & Salvage Inc	UNION GAP	3	Cleanup Started	8/27/1991	Vehicle & Equipment Maintenance
Yakima	15	520	4933	Pik A Pop 11	SUNNYSIDE	3	Cleanup Started	3/9/1993	Leaking Underground Storage Tanks
Yakima	15	506	4929	PIK A POP 15	YAKIMA	2	Cleanup Started	8/25/1992	Leaking Underground Storage Tanks
Yakima	15	529	1938	RESIDENCE CHAMBERS	YAKIMA	3	Awaiting Cleanup	2/20/1996	Vehicle & Equipment Maintenance
Yakima	15	93453337	1937	Robys Services	BUENA	3	Cleanup Started	6/18/2012	Leaking Underground Storage Tanks
Yakima	15	534	4938	Roza Irrigation District	SUNNYSIDE	3	Cleanup Started	9/3/1993	Leaking Underground Storage Tanks
Yakima	15	497	3640	Selah Dump	SELAH	3	Awaiting Cleanup	8/27/1991	Landfills and Hazardous Waste Facilities
Yakima	15	3257529	5314	SHARPS AUTOMOTIVE SERVICE	MOXEE	3	Cleanup Started	7/31/2012	Leaking Underground Storage Tanks
Yakima	15	501	3402	SNIPES MOUNTAIN LANDFILL	SUNNYSIDE	4	Cleanup Started	8/27/1991	Landfills and Hazardous Waste Facilities
Yakima	15	465	3397	SUNNYSIDE MUNICIPAL WELL	SUNNYSIDE	3	Awaiting Cleanup	8/28/1990	Other
Yakima	15	221207	3874	Terrace Heights Elementary School	Yakima	5	Cleanup Started	1/3/2007	Agricultural & Forestry Operations
Yakima	15	457	4358	Terrace Heights Landfill Pesticide Dump	Yakima	4	Cleanup Started	2/21/1995	Landfills and Hazardous Waste Facilities
Yakima	15	514	7020	Texaco Bulk Plant	GRANDVIEW	2	Cleanup Started	3/8/1994	Leaking Underground Storage Tanks
Yakima	15	528	4937	Tiger Oil 16th St & E Nob Hill	YAKIMA	1	Cleanup Started	3/9/1993	Leaking Underground Storage Tanks
Yakima	15	469	4919	Tiger Oil 24th Ave & W Nob Hill	YAKIMA	1	Cleanup Started	8/27/1991	Leaking Underground Storage Tanks
Yakima	15	477	4922	Tiger Oil N 1st St Fmr 6013	YAKIMA	3	Cleanup Started	8/27/1991	Leaking Underground Storage Tanks
Yakima	15	53365837	2625	UNOCAL 76	YAKIMA	2	Cleanup Started	2/29/2000	Leaking Underground Storage Tanks
Yakima	15	539	1907	UNOCAL BULK PLANT 0766	SUNNYSIDE	1	Cleanup Started	3/8/1994	Bulk Fuel Storage and Handling
Yakima	15	105	2301	US ARMY Yakima Training Center	YAKIMA	2	Construction Complete- Performance Monitoring	8/22/1995	Military Facilities; Munitions Related
Yakima	15	499	3401	VALLEY DRY CLEANERS	SUNNYSIDE	2	Awaiting Cleanup	2/25/1992	Dry Cleaners
Yakima	15	95421291	4381	VALLEY JUNK	YAKIMA	3	Cleanup Started	7/31/1999	Salvage Yards
Yakima	15	541	4942	WA DOT UNION GAP DISTRICT SITE	UNION GAP	3	Cleanup Started	3/8/1994	Leaking Underground Storage Tanks
Yakima	15	54517643	6257	Yakima City Fire Department	YAKIMA	5	Cleanup Started	7/14/2000	Leaking Underground Storage Tanks
Yakima	15	463	3666	Yakima Old City Landfill	YAKIMA	5	Awaiting Cleanup	8/19/1997	Landfills and Hazardous Waste Facilities

Washington State Department of Ecology

County	Leg Dist	FSID	CSID	Cleanup Site Name	City	Rank	Site Status	Date Added to HSL	Site Description / Source of Contamination / Category
Yakima	15	104	2499	YAKIMA PLATING	YAKIMA	0	Tracked by EPA	9/10/1990	Metal Works
Yakima	15	464	3628	Zwight Logging	YAKIMA	3	Awaiting Cleanup	8/27/1991	Vehicle & Equipment Maintenance

Note: Sites highlighted gray are EPA-Lead sites that are tracked by the EPA. Although Ecology does not track their site status or ranking, the sites remain on the Hazardous Sites List.